## DURATECH INDUSTRIES BUILDING ADDITION

LA CROSSE, WISCONSIN ISG PROJECT # 16-18735





## PROJECT GENERAL NOTES

BUT ARE NOT LIMITED TO, THE OWNER - CONTRACTOR AGREEMENT, THE PROJECT MANUAL (WHICH INCLUDES GENERAL AND SUPPLEMENTARY CONDITIONS AND SPECIFICATIONS), DRAWINGS OF ALL DISCIPLINES AND ALL ADDENDA, MODIFICATIONS AND CLARIFICATIONS ISSUED BY THE ARCHITECT / ENGINEER.

CONTRACT DOCUMENTS SHALL BE ISSUED TO ALL SUBCONTRACTORS BY THE GENERAL CONTRACTOR IN COMPLETE SETS IN ORDER TO ACHIEVE THE FULL EXTENT AND COMPLETE COORDINATION OF ALL WORK. CONTRACTOR IS RESPONSIBLE FOR COORDINATING AND CORRELATING QUANTITIES AND

WRITTEN DIMENSIONS TAKE PRECEDENCE OVER SCALED DIMENSIONS. NOTIFY ARCHITECT/ENGINEER OF ANY DISCREPANCIES OR CONDITIONS REQUIRING INFORMATION OR CLARIFICATION BEFORE PROCEEDING WITH THE WORK.

FIELD VERIFY ALL EXISTING CONDITIONS AND DIMENSIONS. NOTIFY ARCHITECT / ENGINEER OF ANY DISCREPANCIES OR CONDITIONS REQUIRING INFORMATION

OR CLARIFICATION BEFORE PROCEEDING WITH THE WORK.

DETAILS SHOWN ARE INTENDED TO BE INDICATIVE OF THE PROFILES AND TYPE OF DETAILING REQUIRED THROUGHOUT THE WORK. DETAILS NOT SHOWN ARE SIMILAR IN CHARACTER TO DETAILS SHOWN. WHERE SPECIFIC DIMENSIONS, DETAILS OR DESIGN INTENT CANNOT BE DETERMINED, NOTIFY ARCHITECT / ENGINEER BEFORE PROCEEDING WITH THE WORK.

ALL MANUFACTURED ARTICLES, MATERIALS AND EQUIPMENT SHALL BE APPLIED, INSTALLED, CONNECTED, ERECTED, CLEANED AND CONDITIONED ACCORDING TO MANUFACTURERS' INSTRUCTIONS. IN CASE OF DISCREPANCIES BETWEEN MANUFACTURERS' INSTRUCTIONS AND THE CONTRACT DOCUMENTS, NOTIFY ARCHITECT / ENGINEER BEFORE PROCEEDING WITH THE WORK.

LARGE-SCALE, MORE SPECIFIC DETAILS TAKE PRECEDENCE OVER SMALLER-SCALE, LESS SPECIFIC DETAILS AND INFORMATION. MORE STRINGENT REQUIREMENTS FOR CODE, PRODUCTS AND INSTALLATION TAKE PRECEDENCE OVER LESS STRINGENT REQUIREMENTS. NOTIFY ARCHITECT/ENGINEER OF ANY DISCREPANCIES OR CONDITIONS REQUIRING INFORMATION OR CLARIFICATION BEFORE PROCEEDING WITH THE WORK.

PROVIDE CONTINUOUS SEALANT AROUND ALL MATERIALS AT EXTERIOR WALL PENETRATIONS. REFER TO SPECIFICATIONS FOR APPROPRIATE SEALANT.
 ALL DISSIMILAR METALS SHALL BE EFFECTIVELY ISOLATED FROM EACH OTHER TO AVOID GALVANIC CORROSION.
 SEAL ALL OPENINGS IN WALLS, FLOORS, CEILINGS, AND ROOFS, AROUND DUCTS, PIPES, VENTS, TRAPS, CONDUIT AND ALL OTHER PENETRATIONS WITH

FIRESTOPPING AS SPECIFIED AND REQUIRED BY CODES.

11. PROVIDE TEMPORARY WALLS, ENCLOSURES, DUST SHIELDS AND WALK-OFF MATS AS REQUIRED TO SEPARATE DEMOLITION AND CONSTRUCTION FROM EXISTING BUILDING.

STRUCTURE TO REMAIN. PROVIDE SECURE AND WEATHERPROOF ENCLOSURE OF

COMPONENTS FROM DAMAGE DURING DEMOLITION AND CONSTRUCTION.

13. RESTORE ALL EXISTING AREAS AFFECTED BY DEMOLITION AND RELATED NEW CONSTRUCTION TO THEIR ORIGINAL CONDITION, INCLUDING BUT NOT LIMITED TO WALLS, FLOORS, AND CEILINGS AND THEIR ASSOCIATED FINISHES.

14. PROVIDE SOLID WALL BACKING WITH METAL OR FIRE-RETARDANT WOOD

BLOCKING BEHIND DOOR HARDWARE SUCH AS WALL STOPS, BUMPERS, HOLD

TEMPORARY OPENINGS IN EXTERIOR WALLS. PROTECT ALL BUILDING

SHEET INDEX					
SHEET#	SHEET TITLE				
TITLE					
T1-11	TITLE SHEET, SHEET INDEX, PROJECT GENERAL NOTES				
T1-12	MOUNTING HEIGHTS AND STANDARDS, ABBREVIATIONS AND SYMBO				
T1-21	CODE DATA AND FIRST FLOOR CODE DATA PLAN				
T1-22	SECOND FLOOR CODE DATA PLAN				
CIVIL					
C0-10	SPECIFICATIONS & NOTES				
C0-20	SITE DETAILS				
C0-21	SITE DETAILS				
C0-22	SITE DETAILS				

C1-30 EROSION CONTROL PLAN NOTES & DETAILS
C2-10 EXISTING SITE REMOVAL PLAN
C3-10 PROPOSED SITE PLAN
C3-20 PROPOSED SITE UTILITY PLAN
C4-10 GRADING PLAN

C1-10 EROSION CONTROL PLAN - EXISTING CONDITIONS
C1-20 EROSION CONTROL PLAN - PROPOSED CONDITIONS

C5-10 SITE RESTORATION PLAN
C6-10 SITE ELECTRICAL PLAN

ARCHITECTURAL

A1-01 INTERIOR PARTITION WALL TYPES, PARTITION NOTES

A1-11 DEMOLITION PLANS

A1-21 FIRST FLOOR PLANS

A1-22 SECOND FLOOR PLAN, ROOF PLAN

A1-41 FLOOR AND WALL FINISH PLANS
A1-42 FINISH SCHEDULES, DOOR SCHEDULE, DOOR AND FRAME TYPES
A1-51 FURNITURE AND EQUIPMENT PLANS
A1-71 ROOF DETAILS
A1-72 ROOF DETAILS

A1-31 REFLECTED CEILING PLANS

A2-11 EXTERIOR ELEVATIONS
A2-12 EXTERIOR ELEVATIONS
A3-11 BUILDING SECTIONS
A3-21 WALL SECTIONS

A3-22 WALL SECTIONS
A3-23 WALL SECTIONS
A3-24 WALL SECTIONS
A3-25 WALL SECTIONS

A3-26 WALL SECTION DETAILS
A5-11 ENLARGED RESTROOM PLANS AND ELEVATIONS
A7-11 STAIR A PLANS, SECTIONS
A7-12 STAIR B, C, D PLANS, SECTIONS

S1-00 STRUCTURAL NOTES
S1-01 SCHEDULES
S1-11 FOOTING AND FOUNDATION PLAN
S1-12 FIRST FLOOR CONCRETE SLAB & J

A7-13 RAMP PLAN, STAIR DETAILS

S1-12 FIRST FLOOR CONCRETE SLAB & JOINT PLAN, SECOND FLOOR CONCRETE SLAB & JOINT PLAN

S1-13 FOUNDATION DETAILS

S1-14 FOUNDATION DETAILS

S1-15 FOUNDATION DETAILS
S1-21 SECOND FLOOR FRAMING PLAN, ROOF FRAMING PLAN
S1-41 FRAMING ELEVATIONS
S1-42 FRAMING ELEVATIONS
S1-43 FRAMING ELEVATIONS, PARTIAL ROOF FRAMING PLAN

S1.44 FRAMING DETAILS
S1.45 FRAMING DETAILS
S1.50 STAIR FRAMING PLANS AND DETAILS



THIS DOCUMENT IS THE PROPERTY OF I & S GROUP, INC. AND MAY NOT BE USED, COPIED OR DUPLICATED WITHOUT PRIOR WRITTEN CONSENT.

PROJECT

DURATECH INDUSTRIES BUILDING ADDITION

LA CRO	OSSE	WISCONSIN
	REVISION SCHEDU	JLE
DATE	DESCRIPTION	N BY
PROJECT	rno 16-1873:	

PROJECT NO. 16-18735

FILE NAME 18735 ARCH R17.RVT

DRAWN BY CCS

DESIGNED BY JPW

REVIEWED BY NJE

ORIGINAL ISSUE DATE 02/01/2017

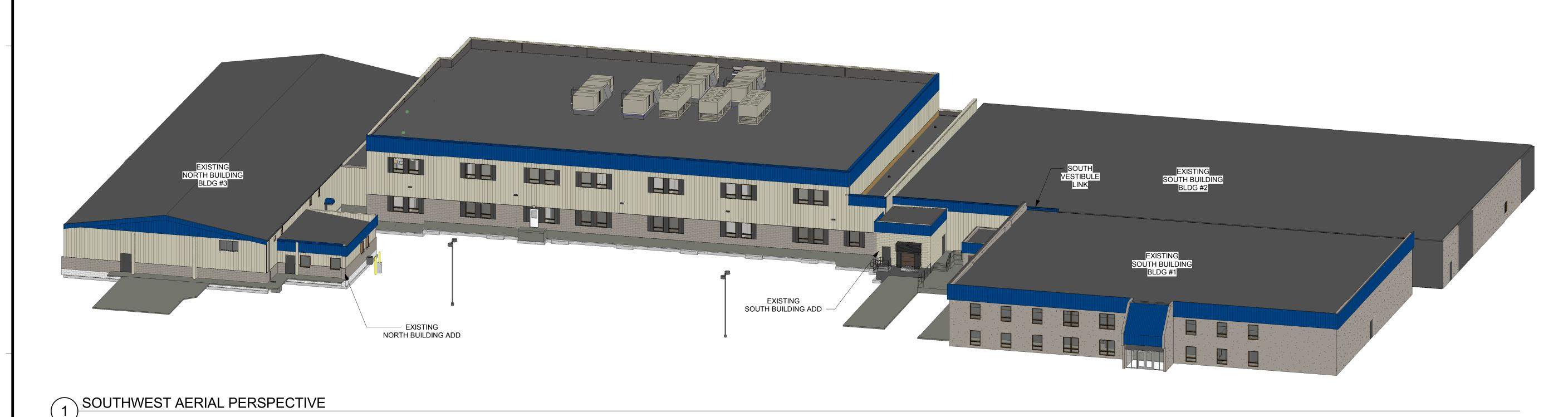
CLIENT PROJECT NO.

TITLE

TITLE SHEET,
SHEET INDEX,
PROJECT
GENERAL NOTES

SHEET

T1-11



## **PROJECT INDEX:**

\ NORTHEAST AERIAL PERSPECTIVE

OWNER:

DURATECH INDUSTRIES
3216 COMMERCE STREET
LA CROSSE, WISCONSIN 54603
PHONE: 608-781-2570

PROJECT ADDRESS:

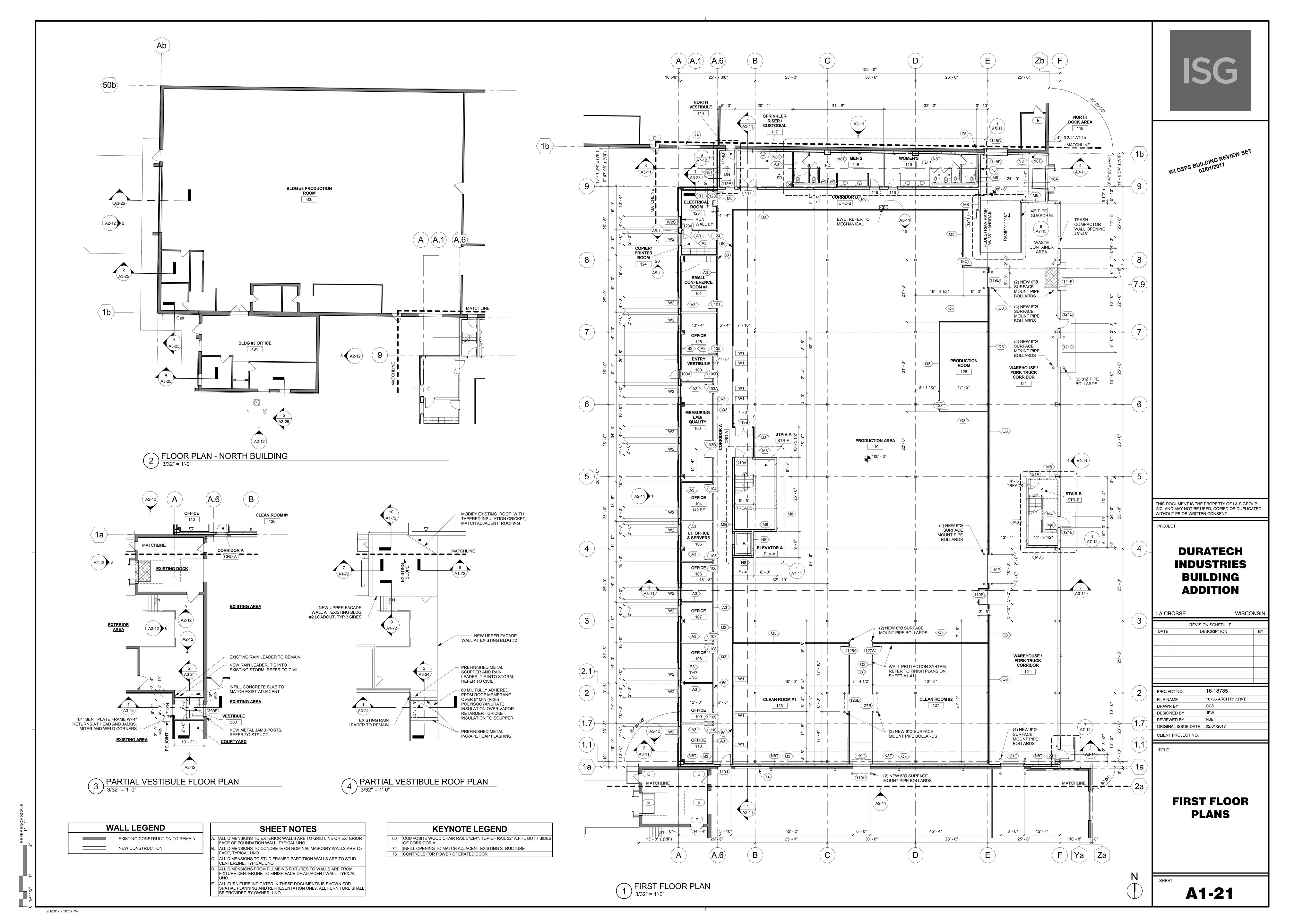
DURATECH INDUSTRIES 3216 COMMERCE STREET LA CROSSE, WISCONSIN 54603 MANAGING OFFICE:

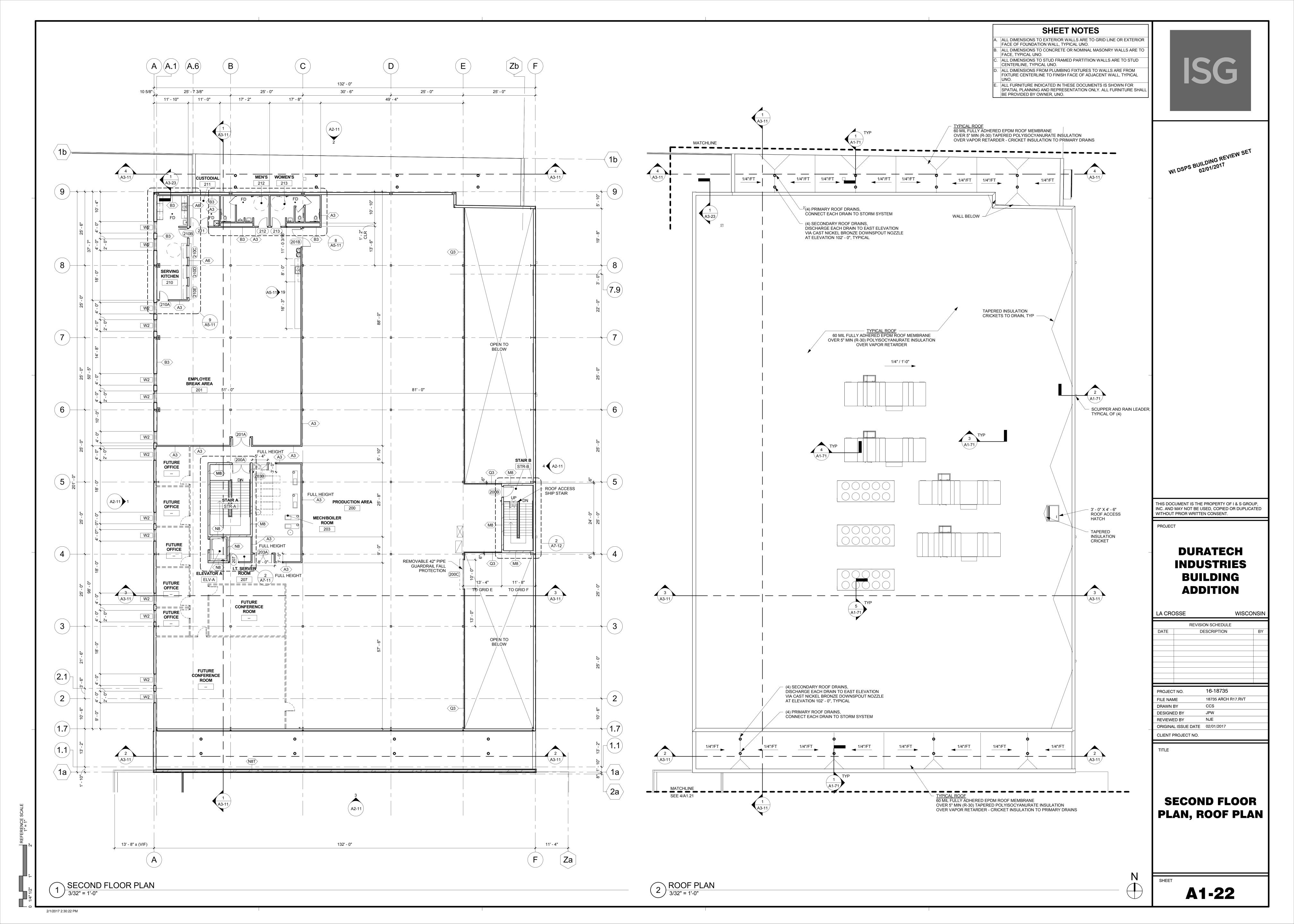


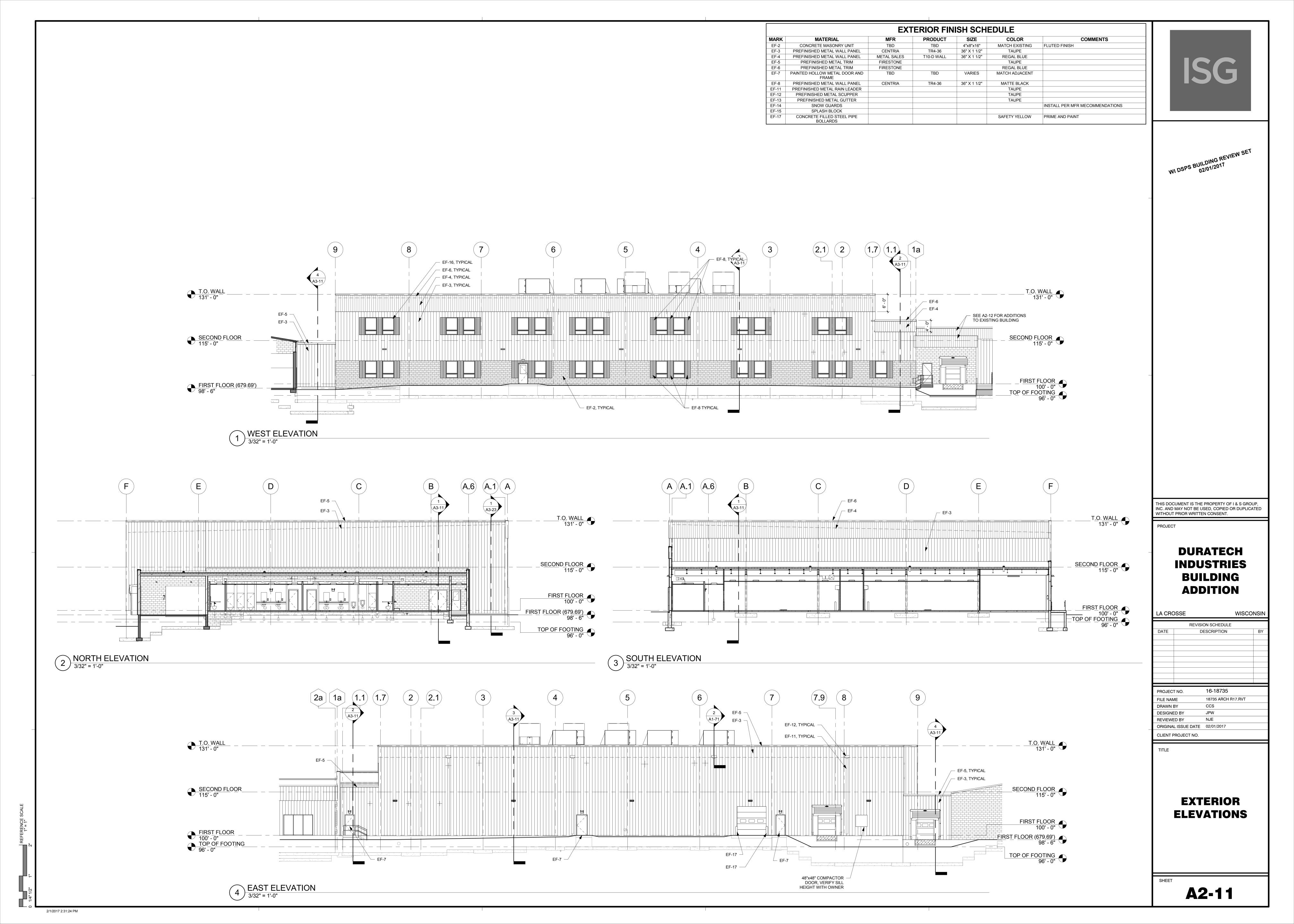
LA CROSSE OFFICE

201 MAIN STREET
SUITE 1020
LA CROSSE, WI 54601
PHONE: 608.789.2034
PROJECT MANAGER: NICK ELLENBERGER
EMAIL: NICK.ELLENBERGER@IS-GRP.COM

2/1/2017 4:34:27 PM



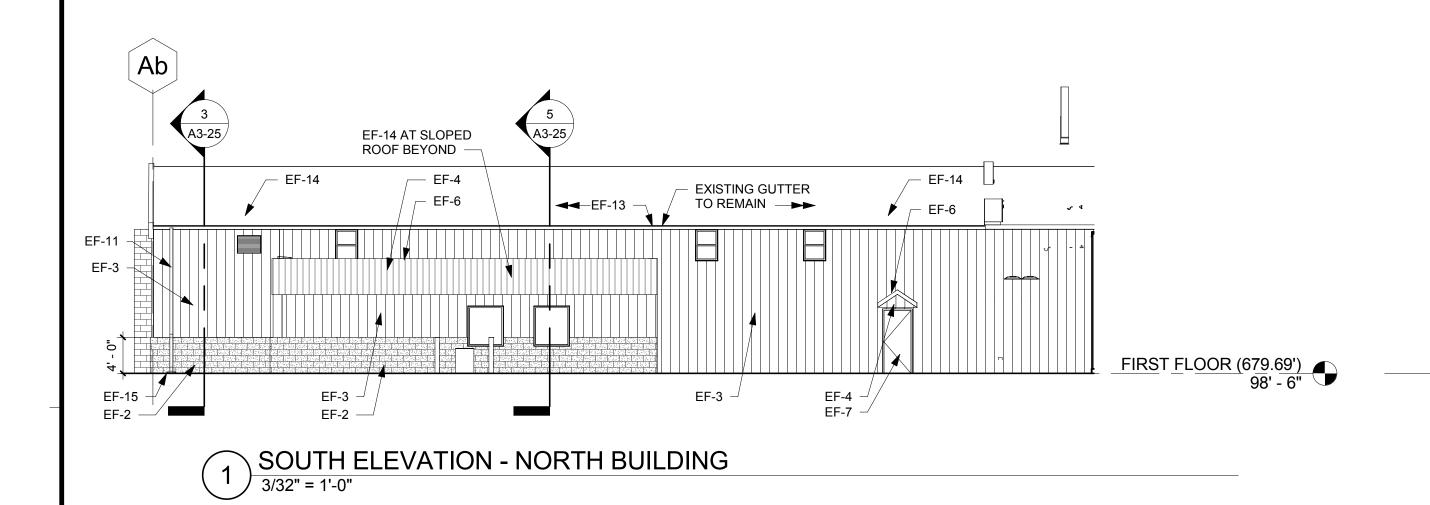


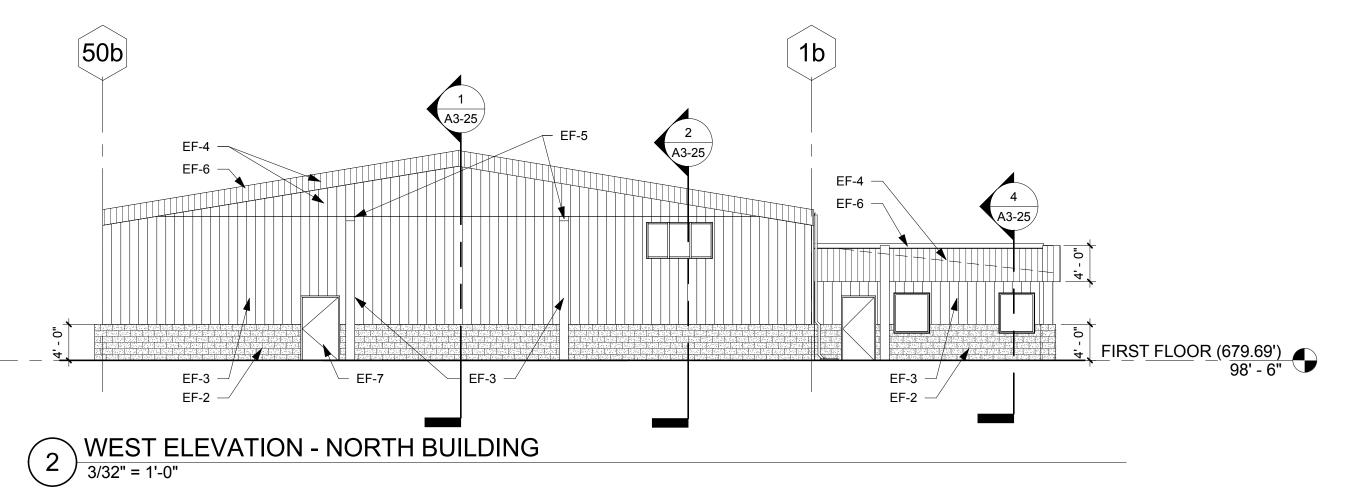


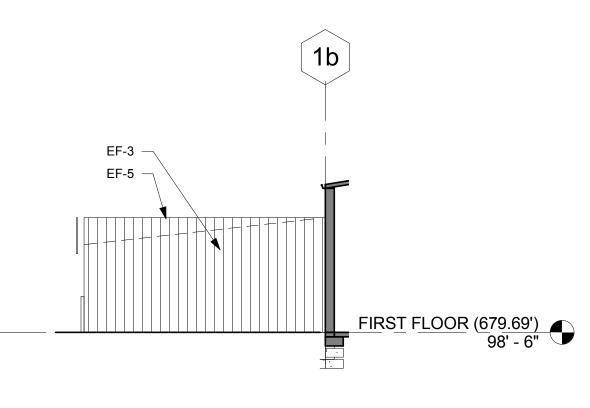
		EXT	<b>ERIOR FIN</b>	IISH SCH	EDULE	
MARK	MATERIAL	MFR	PRODUCT	SIZE	COLOR	COMMENTS
EF-2	CONCRETE MASONRY UNIT	TBD	TBD	4"x8"x16"	MATCH EXISTING	FLUTED FINISH
EF-3	PREFINISHED METAL WALL PANEL	CENTRIA	TR4-36	36" X 1 1/2"	TAUPE	
EF-4	PREFINISHED METAL WALL PANEL	METAL SALES	T10-D WALL	36" X 1 1/2"	REGAL BLUE	
EF-5	PREFINISHED METAL TRIM	FIRESTONE			TAUPE	
EF-6	PREFINISHED METAL TRIM	FIRESTONE			REGAL BLUE	
EF-7	PAINTED HOLLOW METAL DOOR AND FRAME	TBD	TBD	VARIES	MATCH ADJACENT	
EF-8	PREFINISHED METAL WALL PANEL	CENTRIA	TR4-36	36" X 1 1/2"	MATTE BLACK	
EF-11	PREFINISHED METAL RAIN LEADER				TAUPE	
EF-12	PREFINISHED METAL SCUPPER				TAUPE	
EF-13	PREFINISHED METAL GUTTER				TAUPE	
EF-14	SNOW GUARDS					INSTALL PER MFR MECOMMENDATIONS
EF-15	SPLASH BLOCK					
EF-17	CONCRETE FILLED STEEL PIPE BOLLARDS				SAFETY YELLOW	PRIME AND PAINT



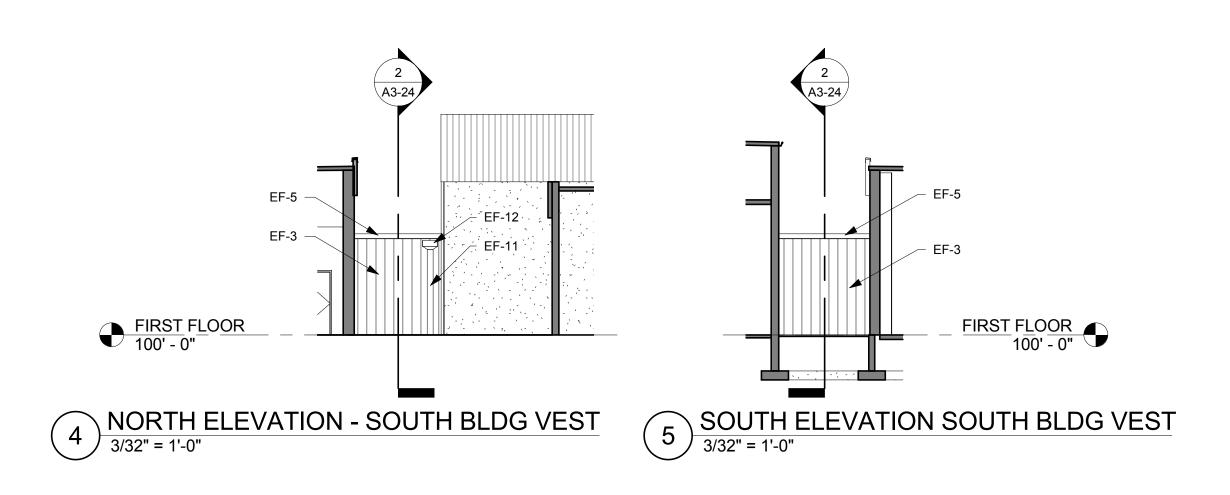
WI DSPS BUILDING REVIEW SET
02/01/2017

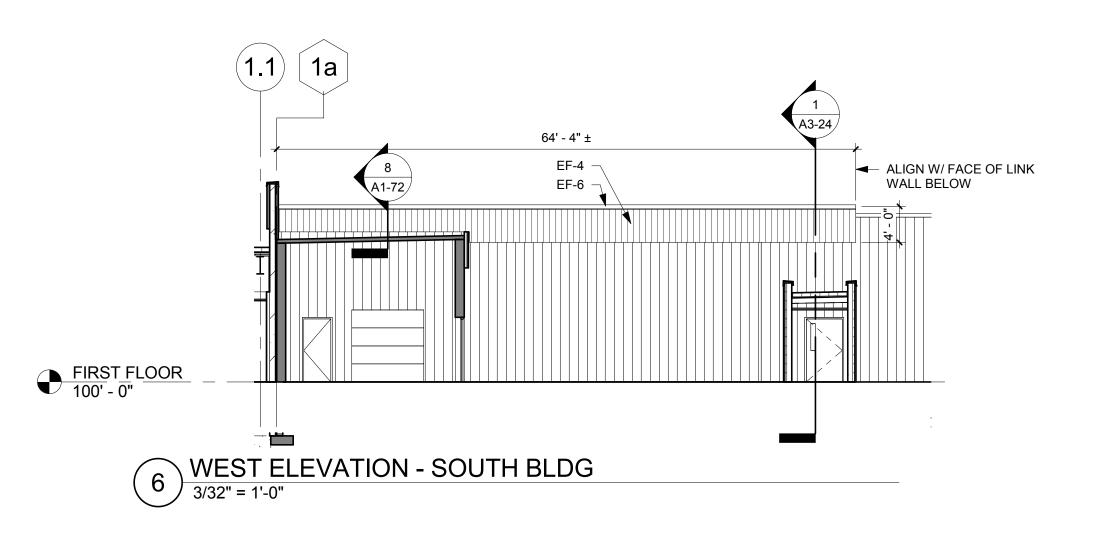






3 EAST ELEVATION - NORTH BLDG ADD







PROJECT

DURATECH INDUSTRIES BUILDING ADDITION

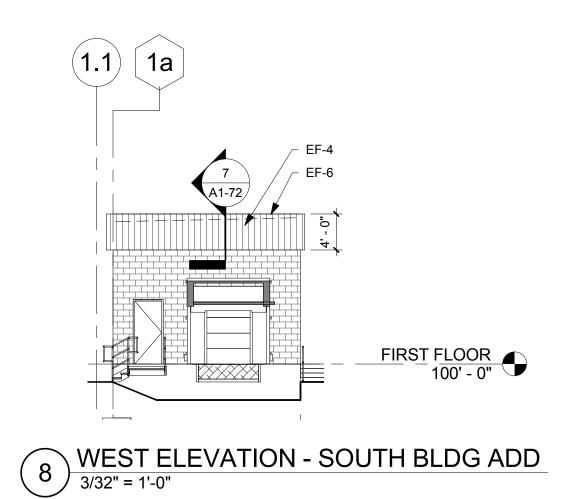
LA CRC	SSE		WISCO	NSIN
	R	EVISION SCHEDULE		
DATE		DESCRIPTION		BY
PROJECT	ΓNO.	16-18735		
FII E NIAM	1F	18735 ARCH R	17 RVT	

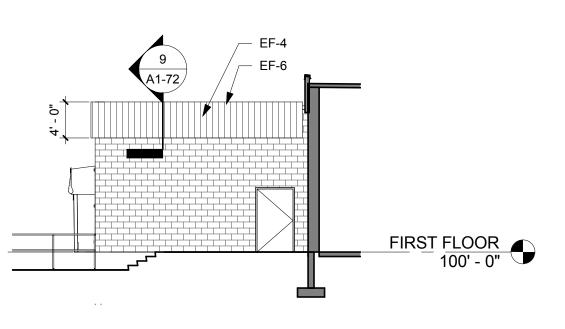
PROJECT NO.	10-18735
FILE NAME	18735 ARCH R17.RVT
DRAWN BY	MJT
DESIGNED BY	JPW
REVIEWED BY	NJE
ORIGINAL ISSUE DATE	02/01/2017
CLIENT PROJECT NO.	

EXTERIOR ELEVATIONS

**A2-12** 

A.1 A
EF-4 — EF-6
A1-72
FIRST FLOOR 100' - 0"
7 NORTH ELEVATION - SOUTH BLDG ADD





9 SOUTH ELEVATION - SOUTH BLDG ADD 3/32" = 1'-0"

REFERENCE SCA

2/1/2017 2:31:30 PM