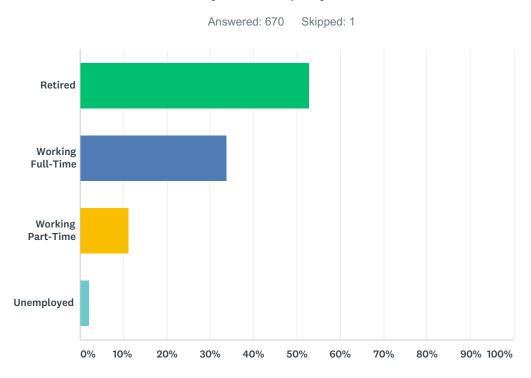
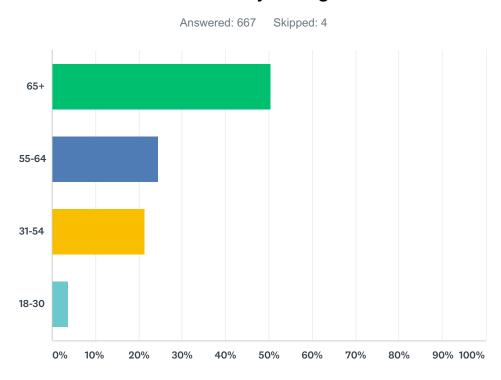
## Q1 What is your employment status?



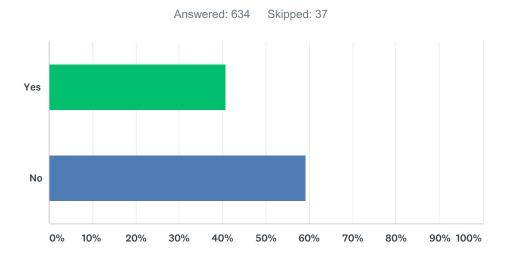
ANSWER CHOICES	RESPONSES	
Retired	52.84%	354
Working Full-Time	33.88%	227
Working Part-Time	11.19%	75
Unemployed	2.09%	14
TOTAL		670

## Q2 What is your age?



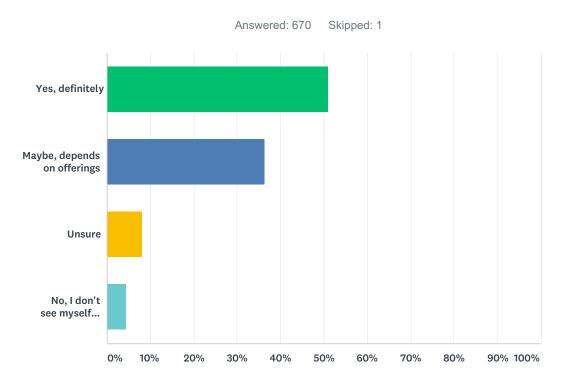
ANSWER CHOICES	RESPONSES	
65+	50.37%	336
55-64	24.44%	163
31-54	21.44%	143
18-30	3.75%	25
TOTAL		667

# Q3 Do you currently participate in a Senior Center or activities for Seniors? (answer if age 55+)



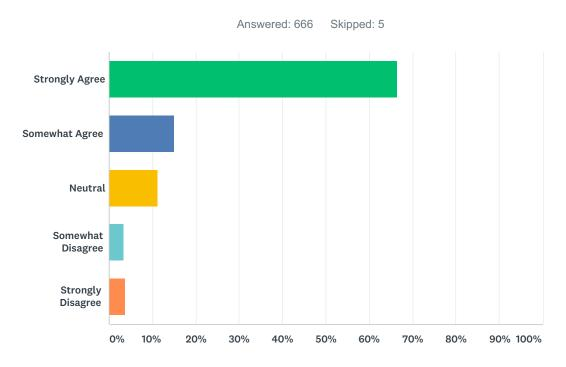
ANSWER CHOICES	RESPONSES	
Yes	40.85%	259
No	59.15%	375
TOTAL		634

## Q4 In the future, do you see yourself participating in a Senior Center or activities for Seniors?



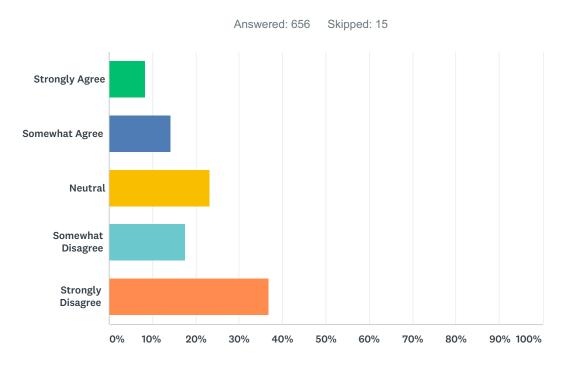
ANSWER CHOICES	RESPONSES	
Yes, definitely	51.04%	342
Maybe, depends on offerings	36.42%	244
Unsure	8.06%	54
No, I don't see myself using a Senior Center	4.48%	30
TOTAL		670

## Q5 I believe that La Crosse should have two Senior Centers - one on the north side and one on the south side.



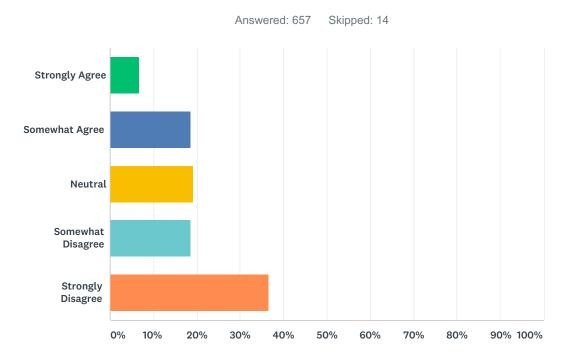
ANSWER CHOICES	RESPONSES	
Strongly Agree	66.52%	443
Somewhat Agree	15.17%	101
Neutral	11.26%	75
Somewhat Disagree	3.30%	22
Strongly Disagree	3.75%	25
TOTAL		666

## Q6 I believe that La Crosse should have one Senior Center - centrally located.



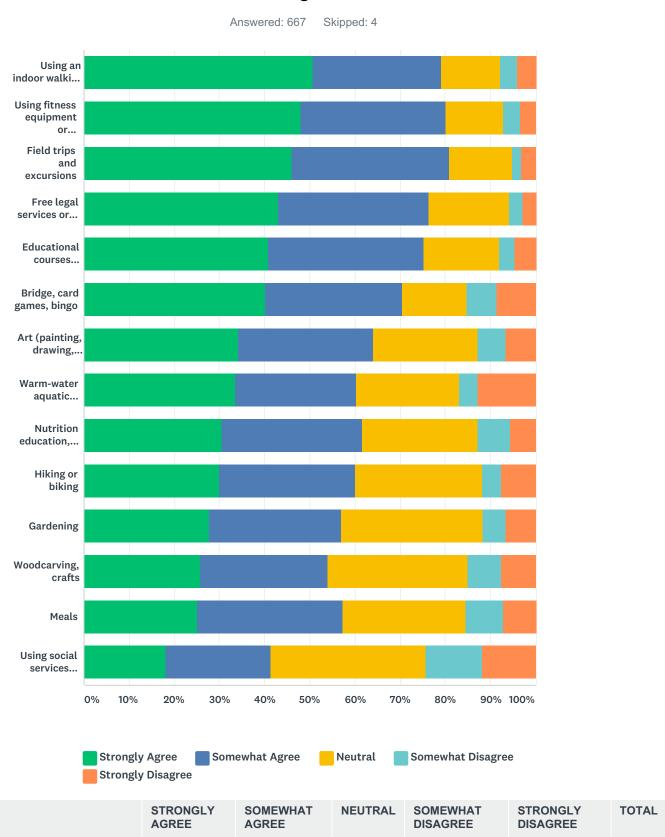
ANSWER CHOICES	RESPONSES	
Strongly Agree	8.38%	55
Somewhat Agree	14.18%	93
Neutral	23.17%	152
Somewhat Disagree	17.53%	115
Strongly Disagree	36.74%	241
TOTAL		656

## Q7 I believe that La Crosse should not have physical Senior Centers, but rather offer Senior programming at a variety of locations.



ANSWER CHOICES	RESPONSES	
Strongly Agree	6.70%	44
Somewhat Agree	18.57%	122
Neutral	19.33%	127
Somewhat Disagree	18.72%	123
Strongly Disagree	36.68%	241
TOTAL		657

## Q8 At a Senior Center, I see myself (now or in the future) participating in the following activities:



#### Senior Center Survey Due February 9th

Using an indoor walking track	50.63% 322	28.46% 181	13.05% 83	3.93% 25	3.93% 25	636
						030
Using fitness equipment or fitness	47.91%	32.25%	12.71%	3.72%	3.41%	0.45
classes (yoga, dance)	309	208	82	24	22	645
Field trips and excursions	46.01%	34.90%	13.93%	2.03%	3.13%	
	294	223	89	13	20	639
Free legal services or advice (wills,	43.04%	33.28%	17.92%	3.04%	2.72%	
etc.)	269	208	112	19	17	625
Educational courses (technology,	40.75%	34.64%	16.61%	3.45%	4.55%	
financial, book clubs)	260	221	106	22	29	638
Bridge, card games, bingo	40.19%	30.22%	14.40%	6.65%	8.54%	
	254	191	91	42	54	632
Art (painting, drawing, coloring),	34.23%	29.81%	23.19%	6.15%	6.62%	
jewelry, music class	217	189	147	39	42	634
Warm-water aquatic facility	33.44%	26.72%	22.88%	4.16%	12.80%	
,	209	167	143	26	80	625
Nutrition education, cooking classes	30.59%	31.06%	25.52%	7.13%	5.71%	
-	193	196	161	45	36	631
Hiking or biking	30.02%	30.02%	28.09%	4.17%	7.70%	
	187	187	175	26	48	623
Gardening	27.69%	29.32%	31.27%	5.05%	6.68%	
Ç	170	180	192	31	41	614
Woodcarving, crafts	25.60%	28.34%	30.92%	7.57%	7.57%	
<b>C</b> .	159	176	192	47	47	621
Meals	25.16%	31.98%	27.44%	8.12%	7.31%	
	155	197	169	50	45	616
Using social services (housing,	18.00%	23.40%	34.21%	12.60%	11.78%	
assistance)	110	143	209	77	72	611

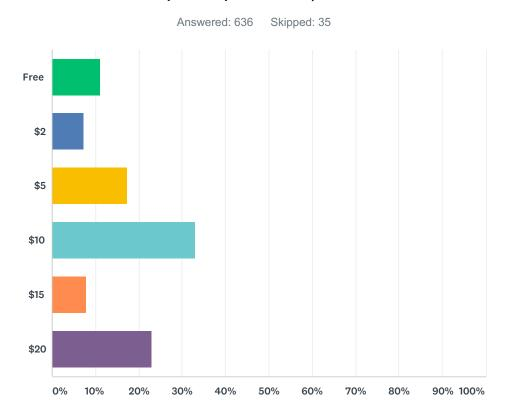
## Q9 What other offerings do you think a Senior Center should provide? (optional)

Answered: 260 Skipped: 411

# Q10 What is your ideal Senior Center? Is there anything else you want to share? (optional)

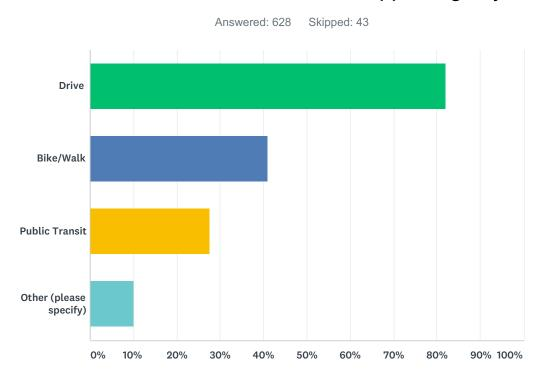
Answered: 226 Skipped: 445

# Q11 What is the most you would be willing to pay per MONTH for a Senior Center membership? (assuming it offered the activities listed in the prior questions)?



ANSWER CHOICES	RESPONSES	
Free	11.16%	71
\$2	7.39%	47
\$5	17.30%	110
\$10	33.02%	210
\$15	8.02%	51
\$20	23.11%	147
TOTAL		636

# Q12 What is your preferred method of transportation to the Senior Center? Please check all that are appealing to you.



ANSWER CHOICES	RESPONSES	
Drive	82.01%	515
Bike/Walk	40.92%	257
Public Transit	27.55%	173
Other (please specify)	10.03%	63
Total Respondents: 628		

## Q13 Any other feedback you would like to share with us? (optional)

Answered: 137 Skipped: 534

## Q14 Please provide your address:

Answered: 533 Skipped: 138

ANSWER CHOICES	RESPONSES	
ANSWER CHOICES	RESPONSES	
Name	0.00%	0
Company	0.00%	0
Address	83.68%	446
Address 2	0.00%	0
City/Town	98.69%	526
State/Province	90.99%	485
ZIP/Postal Code	93.25%	497
Country	0.00%	0
Email Address	0.00%	0
Phone Number	0.00%	0

# Q15 OPTIONAL - If you would like to be entered in to win a free City of La Crosse Parks and Recreation activity (such as a bus trip, class, or sport), please complete this section:

Answered: 186 Skipped: 485

ANSWER CHOICES	RESPONSES	
Name	99.46%	185
Company	0.00%	0
Address	0.00%	0
Address 2	0.00%	0
City/Town	0.00%	0
State/Province	0.00%	0
ZIP/Postal Code	0.00%	0
Country	0.00%	0
Email Address	84.95%	158
Phone Number	96.24%	179