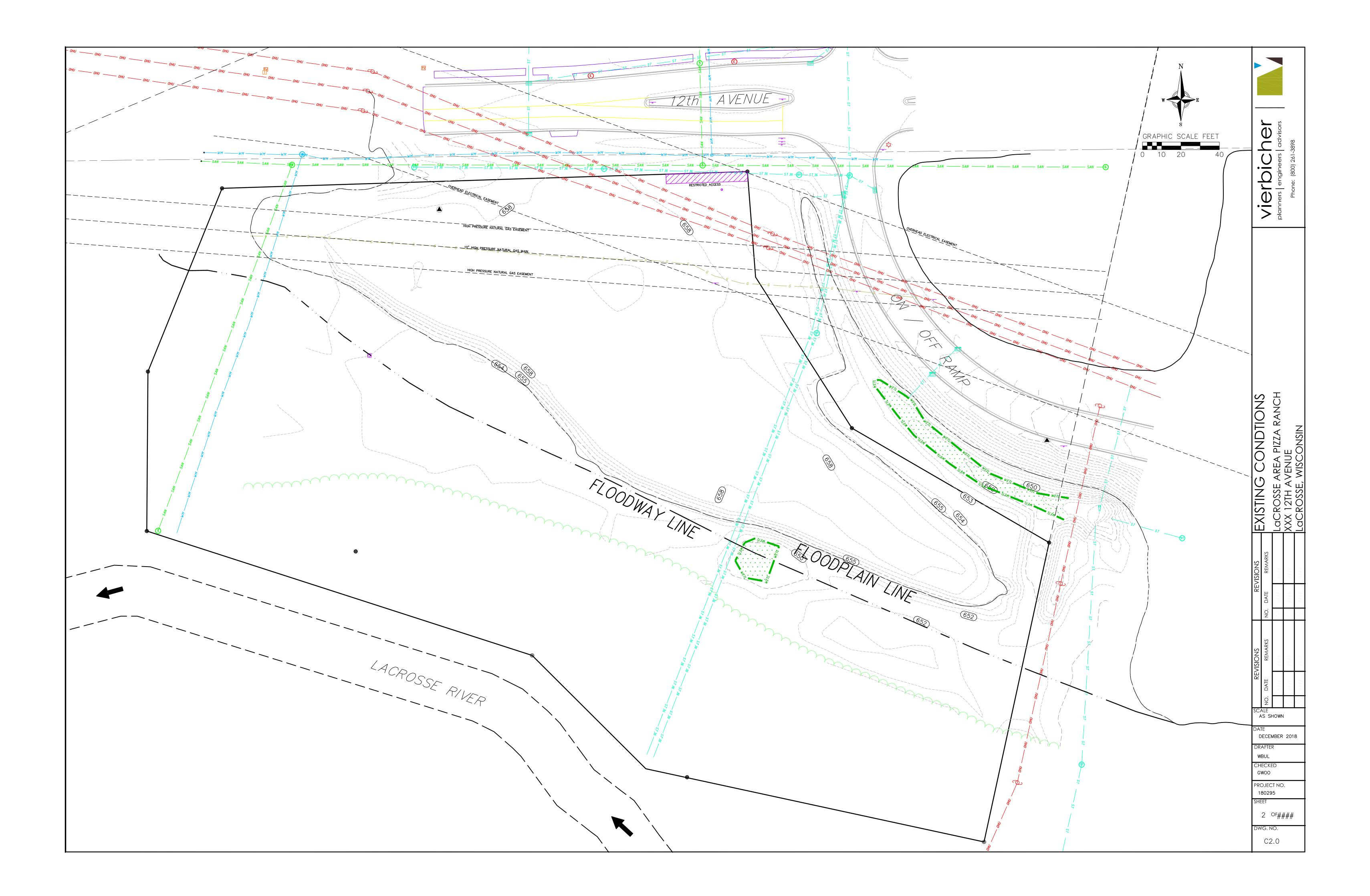
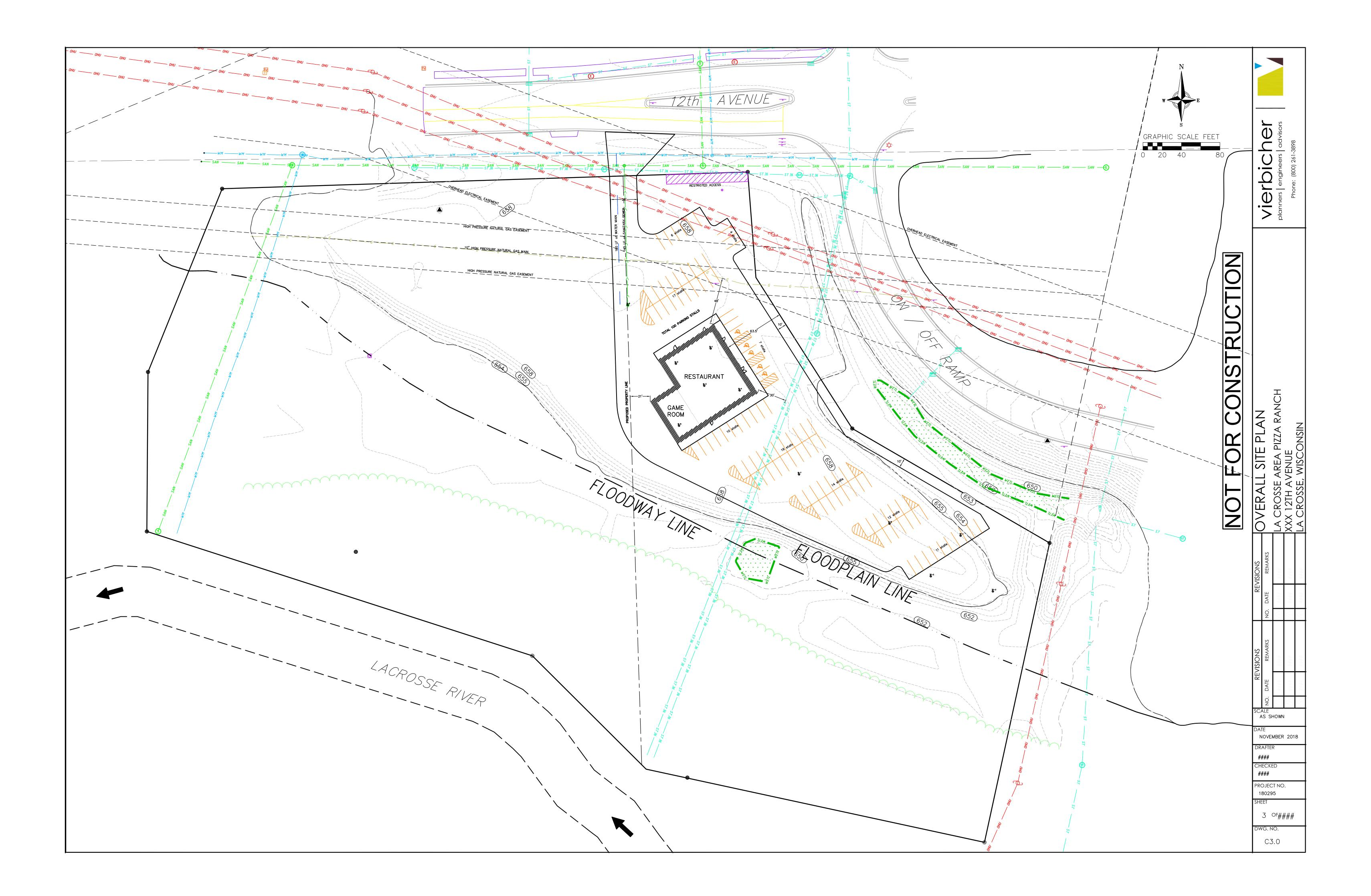
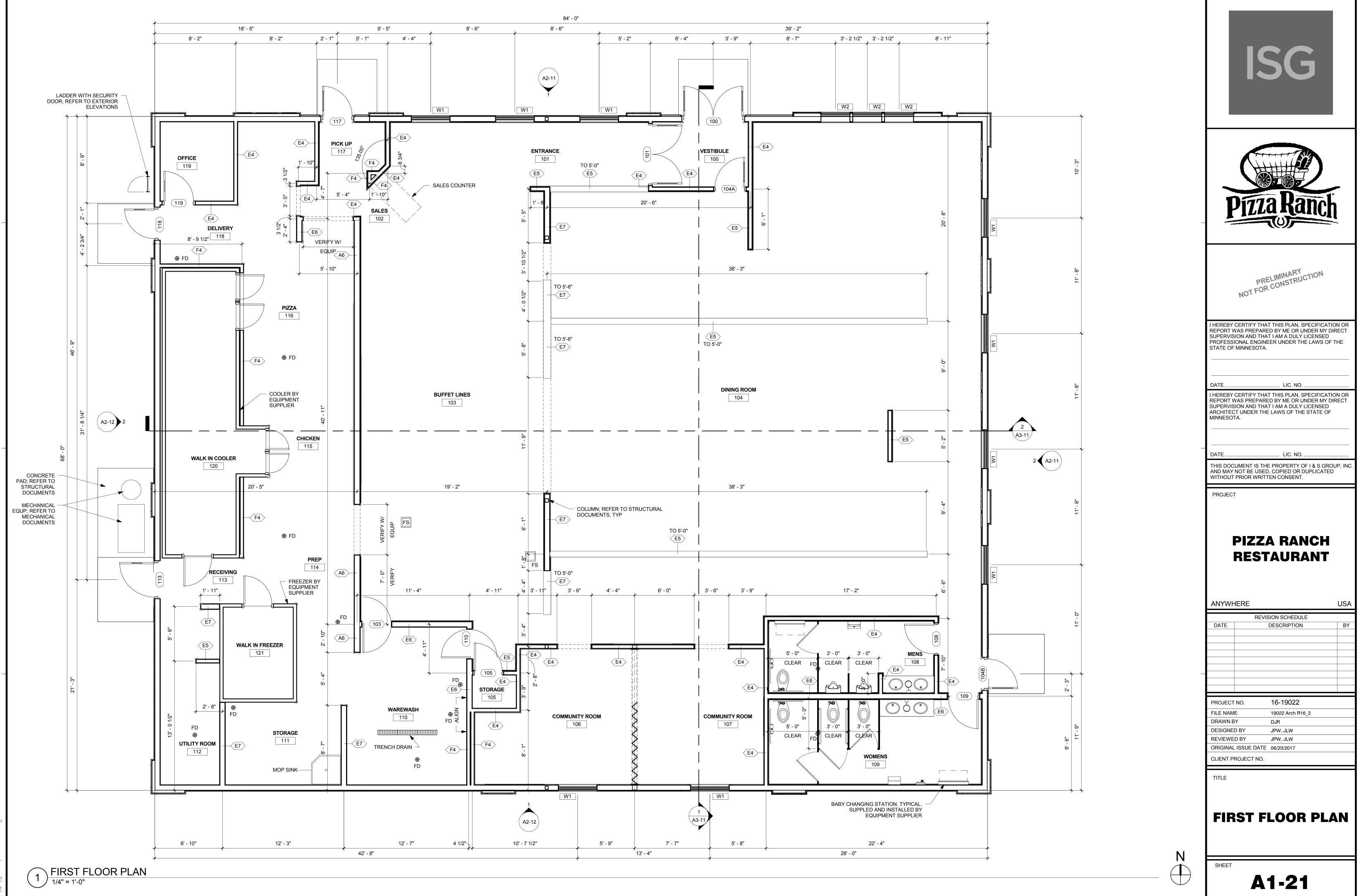
vierbicher		or	—	Letter of Transmittal	
	engineers a			Date: December 21, 2018	
			400 Viking Drive Reedsburg, Wisconsin 53959 (608) 768-xxxx phone	Project No. 180295	
			(608) 524-8218 FAX www.vierbicher.com	Re: LaCrosse Area Pizza Ranch	
To: City 400	Acklin v of La Cross La Crosse St Crosse, WI 54	treet			
				File:	
WE ARE SENI	DING YOU:	XA	ttached		
		U	nder separate cover via	the following items:	
			Shop Drawings Prints	Plans Samples Specifications	
			Copy of Letter Change C	Drder Pay Request	
Copies	Date	No.		Description	
7	2 0.10		Preliminary Plans for the La Cross		
			(Existing Conditions, Site Plan, Floor Plan, Building Elevations, Sign Detail)		
HESE ARE TRA	ANSMITTED /	AS CHECKEI	D BELOW:		
	ANSMITTED / approval	as checkei	D BELOW: Approved as submitted	Resubmit copies for approval	
For	approval	as CheCkei [[Approved as submitted	· · · · ·	
For X	approval your use	as checkei [[[Approved as submitted	Submit copies for distribution	
For For As re	approval your use equested] [[Approved as submitted Approved as noted Returned for corrections	· · · · ·	
For X For As re For	approval your use equested review & cc] [[Approved as submitted Approved as noted Returned for corrections For your file	Submit Submit Return corrected prints	
For X For As re For	approval your use equested] [[Approved as submitted Approved as noted Returned for corrections	Submit copies for distribution	
For X For As re For FOR	approval your use equested review & cc] [[Approved as submitted Approved as noted Returned for corrections For your file	Submit Submit Return corrected prints	
X For As re For FOR REMARKS:	approval your use equested review & cc	[[]]]]]]]]]]]]]]]]]]	Approved as submitted Approved as noted Returned for corrections For your file	Submit Submit Return corrected prints	
For X For As re For FOR REMARKS:	approval your use equested review & cc R BIDS DUE:	[[]]]]]]]]]]]]]]]]]]	Approved as submitted Approved as noted Returned for corrections For your file	Submit Submit Return Corrected prints	
For X For As re For FOR REMARKS:	approval your use equested review & cc R BIDS DUE:	[[]]]]]]]]]]]]]]]]]]	Approved as submitted Approved as noted Returned for corrections For your file	Submit Submit Return Corrected prints	
For Staff references	approval your use equested review & cc R BIDS DUE: review meet	omment [Approved as submitted Approved as noted Returned for corrections For your file (Date)	Submit copies for distribution Return corrected prints RETURNED AFTER LOAN TO US	
For Staff references	approval your use equested review & cc R BIDS DUE: review meet	omment [Approved as submitted Approved as noted Returned for corrections For your file (Date)	Submit Submit Return Corrected prints	

If enclosures are not as noted, kindly notify us at once.





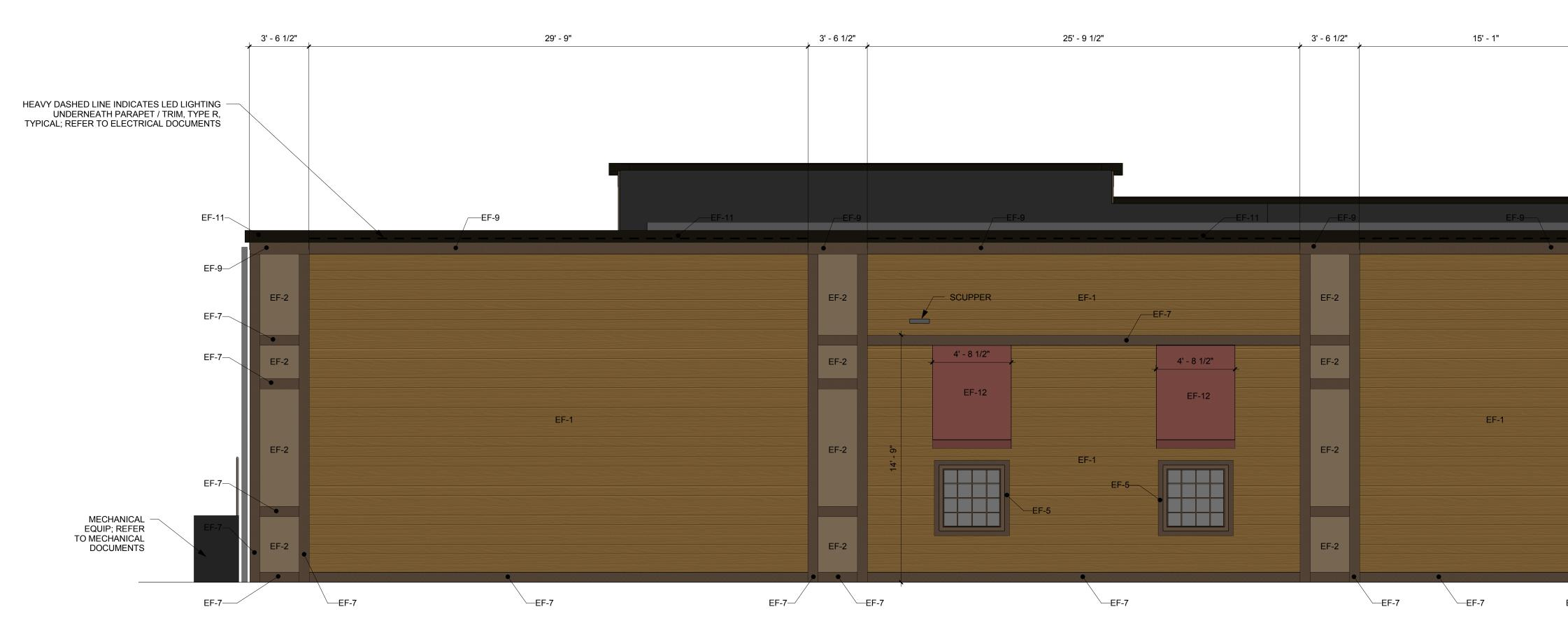


6/22/2017 6:17:02 PM

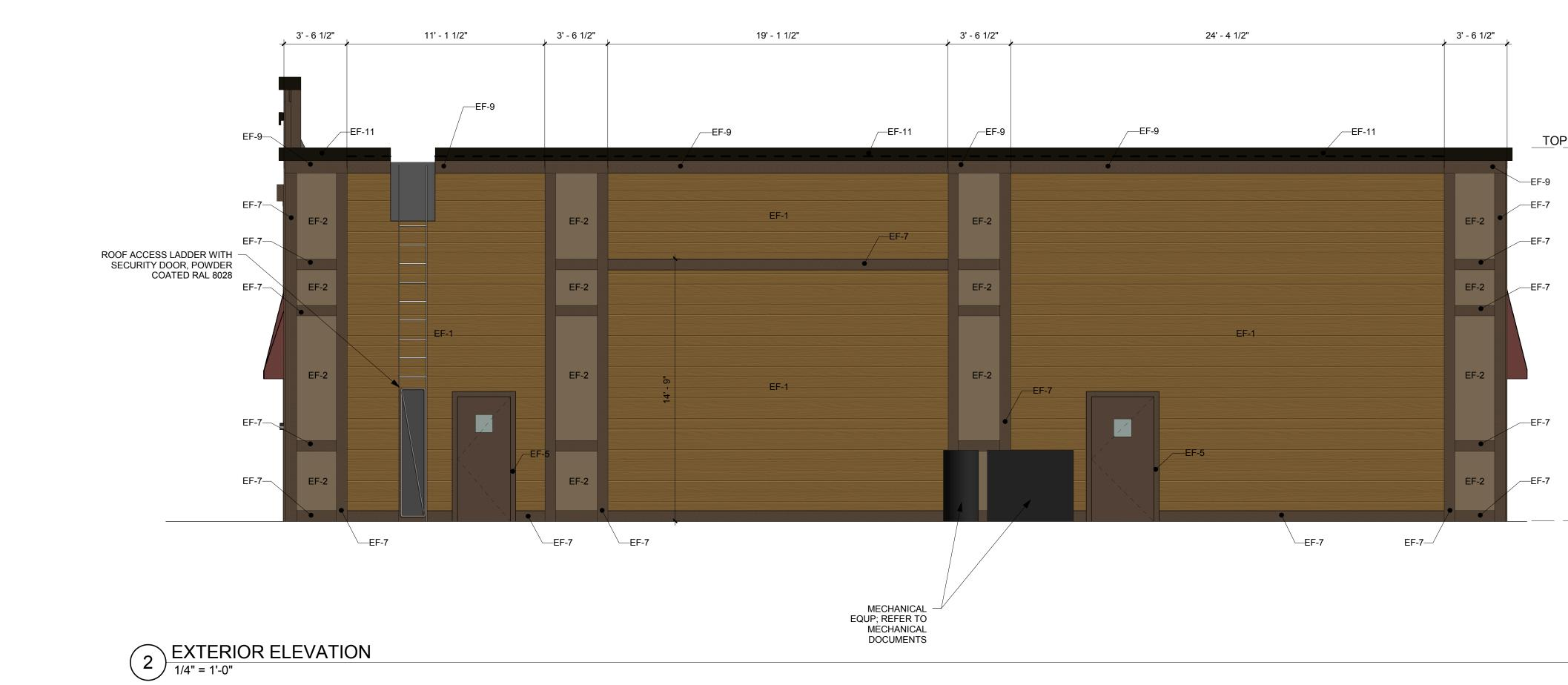


^{6/22/2017 6:18:31} PM

EXTERIOR PAINT SCHEDULE	
MANUFACTURER FINISH COLOR COMMENTS SHERWIN WILLIAMS FLAT 6083 SABLE TYP AT EXTERIOR TRIM	
SHERWIN WILLIAMSSATIN6102 PORTABELLOTYP AT EF-2SHERWIN WILLIAMSFLAT7592 CRABBY APPLENOT USEDSHERWIN WILLIAMSSATIN6149 RELAXED KHAKITYP AT EF-4	
CAP FLASHING SCHEDULE	
MANUFACTURER MODEL/TYPE COLOR COMMENTS UNA CLAD SMOOTH MEDIUM BRONZE Image: Color and	
3' - 6 1/2"	
TOP OF PARAPET 3	Comment Ash
125' - 0" U TOP OF PARAPET 2	
123' - 0" EF-9 TOP OF PARAPET 1	
	Pizza Kanch
EF-2	
EF-7	
EF-2 EF-7	MINARY
	PRELIMINARY NOT FOR CONSTRUCTION
EF-2	I HEREBY CERTIFY THAT THIS PLAN, SPECIFICATION OR REPORT WAS PREPARED BY ME OR UNDER MY DIRECT SUPERVISION AND THAT I AM A DULY LICENSED
EF-7	PROFESSIONAL ENGINEER UNDER THE LAWS OF THE STATE OF MINNESOTA.
EF-2	
FIRST FLOOR	DATE LIC. NO I HEREBY CERTIFY THAT THIS PLAN, SPECIFICATION OR REPORT WAS PREPARED BY ME OR UNDER MY DIRECT
6 EF-7	SUPERVISION AND THAT I AM A DULY LICENSED ARCHITECT UNDER THE LAWS OF THE STATE OF MINNESOTA.
_	DATE LIC. NO
	THIS DOCUMENT IS THE PROPERTY OF I & S GROUP, INC. AND MAY NOT BE USED, COPIED OR DUPLICATED WITHOUT PRIOR WRITTEN CONSENT.
	PROJECT
	PIZZA RANCH
A <u>PET 3</u> 125' - 0"	RESTAURANT
A <u>PET 2</u> 123' - 0"	
APET 1 121' - 0"	ANYWHERE USA
	REVISION SCHEDULE DATE DESCRIPTION BY
_	
	PROJECT NO. 16-19022
	FILE NAME19022 Arch R16_2DRAWN BYDJRDESIGNED BYJPW, JLW
	DESIGNED BY JPW, JLW REVIEWED BY JPW, JLW ORIGINAL ISSUE DATE 06/23/2017
SHEET NOTES	CLIENT PROJECT NO.
 REFER TO ADDITIONAL NOTES AND REQUIREMENTS ON ALL OTHER DOCUMENTS AND OTHER DISCIPLINES' DOCUMENTS. ALL HORIZONTAL TRANSITIONS BETWEEN DIFFERENT 	TITLE
FLOOR 100' - 0"	EXTERIOR
 ALL RETURNS OR BLIND ELEVATIONS NOT SHOWN SHALL BE SIMILAR IN MATERIAL AND MAKEUP TO ADJACENT CONDITIONS OR OTHER SIMILAR CONDITIONS. SEAL ALL TRANSITIONS, CONTROL AND EXPANSION 	ELEVATIONS
JOINTS AT ALL EXTERIOR MATERIALS. 5. INSULATE AND SEAL TO ENSURE ADEQUATE AIR INFILTRATION BARRIER AROUND ALL EXTERIOR	
PENETRATIONS TO PREVENT WATER AND SPRINKLER PIPE FREEZING. 6. PROVIDE POWER TO ALL BUILDING MOUNTED SIGNS. PROVIDE EXTERIOR LED LIGHTING ON PARAPET.	SHEET
CONTACT JUSTIN MULDER (1-800-321-3401) FOR LOCATIONS.	A2-11




1 EXTERIOR ELEVATION



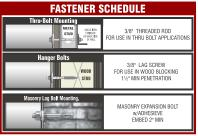
6/22/2017 6:20:07 PM

1		
3' - 6 1/2"	<u>TOP_OF_PARAPET_3</u> <u>TOP_OF_PARAPET_2</u>	ISG
EF-2 EF-2 EF-2 EF-7 EF-7		Dizza Ranch
EF-2 EF-2 EF-7 EF-7 EF-7 EF-7 EF-7		I HEREBY CERTIFY THAT THIS PLAN, SPECIFICATION OR REPORT WAS PREPARED BY ME OR UNDER MY DIRECT SUPERVISION AND THAT I AM A DULY LICENSED PROFESSIONAL ENGINEER UNDER THE LAWS OF THE STATE OF MINNESOTA.
		DATELIC. NO I HEREBY CERTIFY THAT THIS PLAN, SPECIFICATION OR REPORT WAS PREPARED BY ME OR UNDER MY DIRECT SUPERVISION AND THAT I AM A DULY LICENSED ARCHITECT UNDER THE LAWS OF THE STATE OF MINNESOTA. DATELIC. NO THIS DOCUMENT IS THE PROPERTY OF I & S GROUP, INC. AND MAY NOT BE USED, COPIED OR DUPLICATED
P <u>OF PARAPET 1</u> 121' - 0"		WITHOUT PRIOR WRITTEN CONSENT. PROJECT PIZZA RANCH RESTAURANT ANYWHERE USA REVISION SCHEDULE DATE DESCRIPTION BY
	SHEET NOTES 1. REFER TO ADDITIONAL NOTES AND REQUIREMENTS ON ALL OTHER DOCUMENTS AND OTHER DISCIPLINES'	PROJECT NO. 16-19022 FILE NAME 19022 Arch R16_2 DRAWN BY DJR DESIGNED BY JPW, JLW REVIEWED BY JPW, JLW ORIGINAL ISSUE DATE 06/23/2017 CLIENT PROJECT NO. TITLE
FIRST_FLOOR 100' - 0"	 ALL OTHER DOCUMENTS AND OTHER DISCIPLINES' DOCUMENTS. 2. ALL HORIZONTAL TRANSITIONS BETWEEN DIFFERENT MATERIALS SHALL BE FLASHED CONTINUOUS FROM UP BEHIND TO UNDER UPPER MATERIAL AND EXTEND OVER TO EXTERIOR FACE OF LOWER MATERIAL. 3. ALL RETURNS OR BLIND ELEVATIONS NOT SHOWN SHALL BE SIMILAR IN MATERIAL AND MAKEUP TO ADJACENT CONDITIONS OR OTHER SIMILAR CONDITIONS. 4. SEAL ALL TRANSITIONS, CONTROL AND EXPANSION JOINTS AT ALL EXTERIOR MATERIALS. 5. INSULATE AND SEAL TO ENSURE ADEQUATE AIR INFILTRATION BARRIER AROUND ALL EXTERIOR PENETRATIONS TO PREVENT WATER AND SPRINKLER PIPE FREEZING. 6. PROVIDE POWER TO ALL BUILDING MOUNTED SIGNS. PROVIDE EXTERIOR LED LIGHTING ON PARAPET. CONTACT JUSTIN MULDER (1-800-321-3401) FOR LOCATIONS. 	EXTERIOR ELEVATIONS



CHANNEL LETTERS / CHANNEL CAPSULE MOUNT





2" x 5" x .125" ALUMINUM ANGLE PAINTED BLACK		
2" x 1 1/3" x .125" ALUMINUM ROUTED & FABRICATED RETAINER FOR THE CURVED AREAS PAINTED BLACK		
1" x 1" x .125" ALUMINUM ANGLE CLIPS		
1" x 2" x .125" ALUMINUM ANGLE SUPPORT		
1" BLACK JEWELITE TRIM CAP		
.040 PREFORMED ALUM. CHANNEL LETTERS / PRE-FINISHED BLACK - PAINT INSIDE w/ SPRAYLAT STAR-BRITE LIGHT-ENHANCING PAINT		
3/16" WHITE ACRYLIC FACES -		
ELECTRICAL PRIMARY THRU 1/2" DIA. CONDUIT - ELECT. HOOK-UP TO EXISTING PRIMARY PROVIDED BY CUSTOMER) - SEAL ALL WALL PENETRATIONS WITH CONSTRUCTION GRADE SILICONE CAULK		
WHITE-L.E.D. MODULES		
REMOTE L.E.D. POWER SUPPLY		
J-BOX with PRIMARY		
1/4" DIA. WEEP HOLES IN LOW POINTS OF LETTERS (MIN. (2) PER LETTER) ALUMINUM LIGHT SCREENS AT EACH WEEP HOLE TO PREVENT LIGHT LEAKS		
3MM WHITE ACM		0000
.150° TRANSLUCENT WHITE POLYCARBONATE WITH BLOCK-OUT PAINT TREATMENT TO MATCH BLACK AND PANTONE 187-C		
SERVICE DISCONNECT SWITCH ON SIDE		8
NON - CORROSIVE METAL MOUNTING		000000
INSTALL IN	ACCORDANCE W/ ELECTRIC CODES	
DETAIL SECTION	NOT TO	SCALE

SIZE OPTIONS

	A	B	C	SQ.FT.
6' OPTION	6'-0"	13'-4"	2'-3 1/2"	80
8' OPTION	8'-0"	17'-9 1/4"	3'-0 3/4"	142.1
10' OPTION	10'-0"	22'-2 3/4"	3'-10"	222.2

