

Chief Ken Gilliam

726 5th Ave South, La Crosse, WI 54601 (608) 789-7260 Fax (608) 789-7276 http://www.cityoflacrosse.org Gilliamk@cityoflacrosse.org

Serving La Crosse and Southwestern Wisconsin Quality Emergency Services Since 1896



Fire Department Monthly Report

September 2020

October 8th. 2020															
	\sim	1	\sim	2	_	ւլ	n		_	ᄂ	_	_	_	\neg	
	u		u	_	1	ır	×	r	μ	r)	(1	П	('		

Honorable Police & Fire Commission:

In the News:

September 14th, LCFD were dispatched to 4499 Grandad Bluff Road for a person that had fallen from the bluff. With the assistance from the Technical Rescue Team, the person was successfully rescued.

September 30th, LCFD were called at 10:55 p.m. for a fire at 1519 9th Street South. The fire was extinguished within 25 minutes and no injuries were reported. Investigators determined the cause of the fire was related to an electrical issue and classified as accidental.

<u>Personnel</u>: Joshua DeFlorian was promoted to Squad Driver on September 10th.

Attached are the following reports: Incident Data, Monthly Activities, and Division Summaries.

Respectfully Submitted,

21. Sec. -

Ken Gilliam, Fire Chief



La Crosse Fire Department Chief Ken Gilliam

726 5th Ave South, La Crosse, WI 54601 (608) 789-7260 Fax (608) 789-7276 http://www.cityoflacrosse.org Gilliamk@cityoflacrosse.org





Baseline Performance

						_			_
-	ep	_	_		$\overline{}$	-	П	6 1	/Α
		1 -		101	ם	_			
т.		47-			•	_	u	7	٠.

_	Call Processing	Turnout Time	Travel Time	Total Response Time	Compliance of Total Response
Fire Incident Type	1:01	1:21	3:14	4:37	100%
EMS Incident Type	1:30	1:49	4:53	7:16	80.53%
All Incident Types	1:34	1:45	4:50	7:18	81.10%

September 2019

-	Call Processing	Turnout Time	Travel Time	Total Response Time	Compliance of Total Response	
Fire Incident Type	0:58	1:26	5:38	7:52	80%	
EMS Incident Type	1:24	1:46	4:29	6:42	82.11%	
All Incident Types	1:27	1:47	4:34	6:52	85.39%	

^{*}Baseline Times are the 90% emergent response of first arriving unit.

^{*}Call Processing Benchmark is 60 seconds

^{*}Turnout Time Benchmark is 60 seconds for EMS and 80 seconds for all other

^{*}Travel Time Benchmark is 4 minutes

 $^{{}^*}$ Total Response includes the interval between the call being received by dispatch and the arrival of the first unit.

^{*}Total Response Benchmark of 6:00 for EMS and 6:20 for fire and all other incidents



Chief Ken Gilliam

726 5th Ave South, La Crosse, WI 54601 (608) 789-7260 Fax (608) 789-7276 http://www.cityoflacrosse.org Gilliamk@cityoflacrosse.org

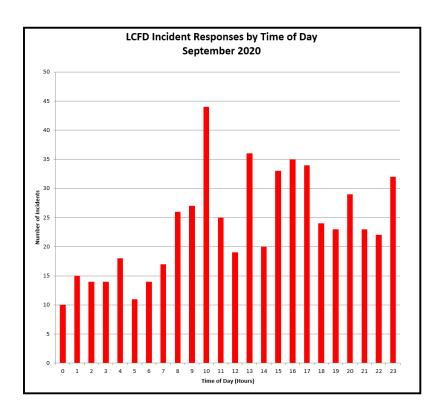




Incident Data

September 2020

LCFD Incident Responses	YTD	YTD
	2020	2019
Total Incidents	4,769	5,270
Percent Change From Previous Year	-9.	5%



Response By Incident Type					
Incident Type EMS	Incident Responses 386				
Good Int	41				
False	33				
Fire	8				
Pub Asst	70				
HazMat	26				
Other	0				
Rupt/Exp	0				
Total	564				

Incident Volume Per Unit							
Unit	Incidents	Incidents per day					
B1	54	1.8					
E1	100	3.3					
Q1	91	3.0					
R1	136	4.5					
Q2	47	1.6					
R2	127	4.2					
Q3	59	2.0					
R3	131	4.4					
E4	102	3.4					

Needle Pickup Calls	2020	2019
1-5 Needles	34	38
6-15 Needles	1	3
16+ Needles	0	1

Ir	Incident Volume Per Station							
Station	Incidents	Incidents per day						
1	221	7.4						
2	108	3.6						
3	148	4.9						
4	87	2.9						



Chief Ken Gilliam

726 5th Ave South, La Crosse, WI 54601 (608) 789-7260 Fax (608) 789-7276 http://www.cityoflacrosse.org Gilliamk@cityoflacrosse.org





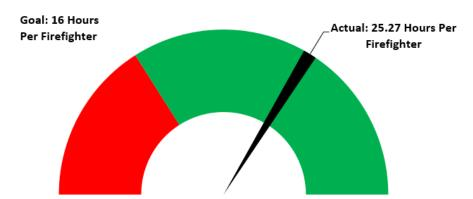
Needle Disposal Locations

August 2020

Date	Site	Weight	Business Waste	Trash	Jammed	Days Between	
10-Aug-20	Jay Street	25	No	Yes	No	19	
10-Aug-20	County Admin	50	No	No	No	19	This information is from Associat
10-Aug-20	Monitor Street	65	No	Yes	No	19	This information is from August
10-Aug-20	Copeland Landing	75	No	Yes	No	19	2020 and is provided by
10-Aug-20	Onalaska Hwy	10	No	No	No	19	Gundersen Health System.
10-Aug-20	Onalaska Park	45	No	No	No	19	Total weight for all locations: 510
10-Aug-20	French Island	10	No	Yes	No	19	Total weight for the City of La
10-Aug-20	Mormon Coulee	25	No	No	No	19	Crosse: 375
24-Aug-20	Mormon Coulee	30	No	No	No	14	C1033e. 373
24-Aug-20	Jay Street	15	No	Yes	No	14	
24-Aug-20	County Admin	20	No	No	No	14	
24-Aug-20	Monitor Street	25	Yes	No	No	14	
24-Aug-20	Copeland Landing	45	No	No	No	14	
24-Aug-20	French Island	5	No	Yes	No	14	
24-Aug-20	Onalaska Hwy	15	No	No	No	14	
24-Aug-20	Onalaska Park	25	No	No	No	14	
25-Aug-20	West Salem Bike Trail	25	No	No	No	34	

Training & Professional Standards Summary

Total Training Hours Per Firefighter in September 2020



Total Department Training Hours for September 2020: 2,224

Training Topics Covered in September: Fire Ground Operations EMS Extrication Technical Rescue Water Rescue Haz-Mat Apparatus Operations Recruit Academy Tactical EMS Management/Officers

	Fire Personnel
	Current
Sworn	96
Civilian	14
	110

Fire Prevention/Public Education



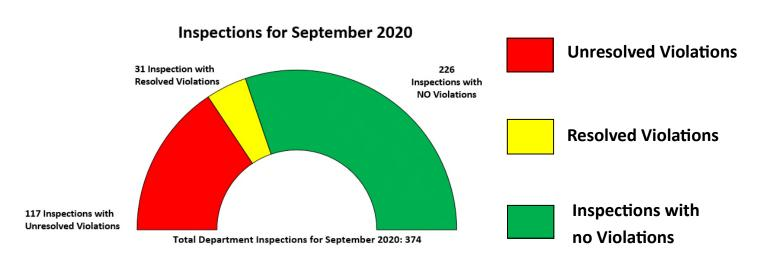
Chief Ken Gilliam

726 5th Ave South, La Crosse, WI 54601 (608) 789-7260 Fax (608) 789-7276 http://www.cityoflacrosse.org Gilliamk@cityoflacrosse.org





Community Risk Management Summary



Community Risk Education

September 2020

Education: We did a fire extinguisher training for care providers (10 providers) and a safe rental discussion to UWL students (25 students). As well as

Media Spots: Community Risk Educator, Pat Corran did a radio interview regarding Fire Prevention Week as well as Captain John Bayer (Tech Rescue team lead) did a television news piece on hiking and bluff safety.

Community Outreach: We reached around 21,000 people via our Facebook page. (see diagram below)

