#### PROJECT PLAN AMENDMENT

# City of La Crosse, Wisconsin

## Tax Incremental District No. 18



#### Prepared by:

**Ehlers** 

N21W23350 Ridgeview Parkway West,

Suite 100

Waukesha, WI 53188

BUILDING COMMUNITIES. IT'S WHAT WE DO.

## **KEY DATES**

Organizational Joint Review Board Meeting Held: Scheduled: Oct. 3, 2022
Public Hearing Held: Scheduled: Oct. 3, 2022
Approval by Plan Commission: Scheduled: Oct. 3, 2022
Adoption by Common Council: Scheduled: Nov. 10, 2022

Approval by the Joint Review Board: TBD

# TABLE OF CONTENTS

Executive Summary	3
Map of Current District Boundary	6
Map Showing Existing Uses and Conditions	7
Equalized Value Test	8
Statement Listing the Kind, Number and Location of All Proposed Public Works or Improvements Within the District	
Map Showing Proposed Improvements and Uses	15
Detailed List of Estimated Project Costs	16
Economic Feasibility Study, Description of the Methods of Financing Estimated Project Costs and the Time When Related Costs or Monetary Obligations are to be Incurred	
Annexed Property	23
Estimate of Property to be Devoted to Retail Business	23
Proposed Changes of Zoning Ordinances, Master Plan, Map, Building Codes and Ci- Ordinances	-
Statement of the Proposed Method for the Relocation of any Persons to be Displac	
How Amendment of the Tax Incremental District Promotes the Orderly Developme of the City	
List of Estimated Non-Project Costs	25
Legal Opinion Advising Whether the Plan is Complete and Complies with Wis. Stat 66.1105(4)(f)	
Calculation of the Share of Projected Tax Increments Estimated to be Paid by the Owners of Property in the Overlying Taxing Jurisdictions	27

# **SECTION 1: Executive Summary**

#### **DESCRIPTION OF DISTRICT**

Tax Incremental District ("TID") No. 18 ("District") is a Blighted Area District created on July 9, 2020. The District was created to:

 Provide a means to finance public and private improvements throughout the redevelopment area knows as River Point District for mixed-use purposes

#### **Purpose of Amendment**

The purpose of this amendment, referred to hereafter as the Plan, the Amendment, or the Plan Amendment, is to:

• Amend the categories, locations or costs of project costs to be made as permitted under Wis. Stat. § 66.1105(4)(h)1. ("Project").

#### **Estimated Total Project Cost Expenditures**

The City anticipates making total additional expenditures (net of sums already expended and part of the original plan budget) of approximately \$50,000,000 ("Project Costs") to undertake the projects listed in this Project Plan ("Plan").

#### **Incremental Valuation**

The City projects that new land and improvements value of approximately \$161,000,000 will result from the Project. Creation of this additional value will be made possible by the Project Costs made within the District. A table detailing assumptions as to the development timing and associated values is included in the Economic Feasibility Study located within this Plan.

#### **Expected Termination of District**

Based on the Economic Feasibility Study located within Section 9 of this Plan, the City anticipates that the District will generate sufficient tax increment to pay all Project Costs within 23 of its allowable 27 years.

#### **Summary of Findings**

As required by Wis. Stat. § 66.1105, and as documented in this Plan and the exhibits contained and referenced herein, the following findings are made:

1. That "but for" the creation (and amendment) of this District, the development projected to occur as detailed in this Plan: 1) would not occur; or 2) would not occur in the manner, at the values, or within the timeframe desired by the City. In reaching this determination, the City has considered:

The substantial investment needed to provide buildable sites and the public infrastructure necessary to allow for (re)development within the District. Absent the use of tax incremental financing, the City is unable to fully fund this program of infrastructure improvements. Further, it is likely the City will need to provide public assistance to certain projects to achieve the development plan for the area.

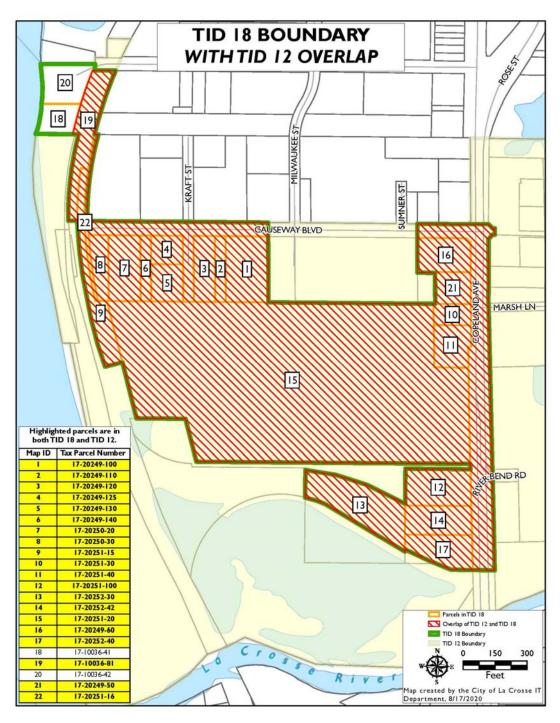
- 2. The economic benefits of the District, as measured by increased employment, business and personal income, and property value, are sufficient to compensate for the cost of the improvements. In making this determination, the City has considered the following information:
  - As demonstrated in the Economic Feasibility Section of this Project Plan, the tax increments projected to be collected (including the sharing of excess tax increment by one or more "donor" districts) are more than sufficient to pay for the proposed project costs. On this basis alone, the finding is supported.
  - The development expected to occur within the District would create approximately 900 residential units, providing for multi-generational housing opportunities, as well as for workers in the City.
- 3. The benefits of the proposal outweigh the anticipated tax increments to be paid by the owners of property in the overlying taxing jurisdictions. As required by Wis. Stat. § 66.1105(4)(i)4., a calculation of the share of projected tax increments estimated to be paid by the owners of property in the overlying taxing jurisdictions has been prepared and can be found in this Plan. However, because the Project would not occur without the use of tax incremental financing, these tax increments would not be paid but for creation of the District. Accordingly, the City finds that the benefits expected to be realized as set forth in this Plan outweigh the value of the tax increments to be invested in the Project.
- 4. The boundaries of the District are not being amended.
- **5.** The Project Costs relate directly to the elimination of blight in the District, consistent with the purpose for which the District is created.
- 6. Improvements to be made in the District are likely to significantly enhance the value of substantially all of the other real property in the District.
- 7. The Plan for the District is feasible and is in conformity with the Master Plan of the City.

8.	The City estimates that less than 35% of the territory within the District will be devoted to retail business at the end of the District's maximum expenditure period, pursuant to Wis. Stat. § 66.1105(5)(b).

## **SECTION 2:**

## **Map of Current District Boundary**

The District's boundaries are not being amended.



#### **SECTION 3:**

## **Map Showing Existing Uses and Conditions**

The District's boundaries are not being amended. The "Map Showing Existing Uses and Conditions" included within the District's original Project Plan dated July 9, 2020 remains unchanged and is incorporated by reference as part of this Plan Amendment.

#### **SECTION 4:**

#### **Equalized Value Test**

No territory will be added to the District. Demonstration of compliance with the equalized value test is not required for this Plan Amendment.

#### **SECTION 5:**

# Statement Listing the Kind, Number and Location of All Proposed Public Works or Improvements Within the District

Project Costs are any expenditure made, estimated to be made, or monetary obligations incurred or estimated to be incurred as outlined in this Plan. Project Costs will be diminished by any income, special assessments or other revenues, including user fees or charges, other than tax increments, received or reasonably expected to be received in connection with the implementation of the Plan. If Project Costs incurred benefit territory outside the District, a proportionate share of the cost is not a Project Cost. Costs identified in this Plan are preliminary estimates made prior to design considerations and are subject to change after planning, design and construction is completed.

With all Project Costs, the costs of engineering, design, survey, inspection, materials, construction, restoring property to its original condition, apparatus necessary for public works, legal and other consultant fees, testing, environmental studies, permits, updating ordinances and plans, judgments or claims for damages and other expenses are included as Project Costs. The map found in Section 7 of this Plan along with the Detailed List of Project Costs found in Section 8 provide additional information as to the kind, number and location of potential Project Costs.

The "Statement of Kind, Number and Location of Proposed Public Works and Other Projects" set forth in the original District Project Plan approved on July 9, 2020 is amended to add the following Project Costs that the City has made, expects to make, or may need to make, in conjunction with the implementation of the District's Plan or this Plan Amendment.

#### Property, Right-of-Way and Easement Acquisition

#### **Property Acquisition for Development**

To promote and facilitate development the City may acquire property within the District. The cost of property acquired, and any costs associated with the transaction, are eligible Project Costs. Following acquisition, other Project Costs within the categories detailed in this Section may be incurred to make the property suitable for development. Any revenue received by the City from the sale of property acquired pursuant to the execution of this Plan will be used to reduce the total project costs of the District. If total Project Costs incurred by the City to acquire property and make it suitable for development exceed the revenues or other consideration received from the sale or lease of that property, the net amount shall be considered "real property assembly costs" as defined in Wis. Stat. § 66.1105(2)(f)1.c., and subject to recovery as an eligible Project Cost.

#### **Property Acquisition for Conservancy**

To promote the objectives of this Plan, the City may acquire property within the District that it will designate for conservancy. These conservancy objectives include: preserving historic resources or sensitive natural features; protection of scenic and historic views; maintaining habitat for wildlife; maintaining adequate open space; reduction of erosion and sedimentation by preserving existing vegetation; and providing adequate areas for management of stormwater. The cost of property acquired for conservancy, and any costs associated with the transaction, are eligible Project Costs.

#### Acquisition of Rights-of-Way

The City may need to acquire property to allow for installation of streets, driveways, sidewalks, utilities, stormwater management practices and other public infrastructure. Costs incurred by the City to identify, negotiate and acquire rights-of-way are eligible Project Costs.

#### Acquisition of Easements

The City may need to acquire temporary or permanent easements to allow for installation and maintenance of streets, driveways, sidewalks, utilities, stormwater management practices and other public infrastructure. Costs incurred by the City to identify, negotiate and acquire easement rights are eligible Project Costs.

#### **Relocation Costs**

If relocation expenses are incurred in conjunction with the acquisition of property, those expenses are eligible Project Costs. These costs may include but are not limited to: preparation of a relocation plan; allocations of staff time; legal fees; publication of notices; obtaining appraisals; and payment of relocation benefits as required by Wis. Stat. Chapter 32 and Wis. Admin. Code ADM 92.

#### **Site Preparation Activities**

#### Environmental Audits and Remediation

If it becomes necessary to evaluate any land or improvement within the District, any cost incurred by the City related to environmental audits, testing, and remediation are eligible Project Costs.

#### **Demolition**

To make sites suitable for development, the City may incur costs related to demolition and removal of structures or other land improvements, to include abandonment of wells or other existing utility services.

#### Site Grading

Land within the District may require grading to make it suitable for development, to provide access, and to control stormwater runoff. The City may need to remove and dispose of excess material, or bring in fill material to provide for proper site elevations. Expenses incurred by the City for site grading are eligible Project Costs.

#### **Utilities**

#### Sanitary Sewer System Improvements

To allow development to occur, the City may need to construct, alter, rebuild or expand sanitary sewer infrastructure within the District. Eligible Project Costs include, but are not limited to, construction, alteration, rebuilding or expansion of: collection mains; manholes and cleanouts; service laterals; force mains; interceptor sewers; pumping stations; lift stations; wastewater treatment facilities; and all related appurtenances. To the extent sanitary sewer projects undertaken within the District provide direct benefit to land outside of the District, the City will make an allocation of costs based on such benefit. Those costs corresponding to the benefit allocated to land within the District, and necessitated by the implementation of the Project Plan, are eligible Project Costs. Implementation of the Project Plan may also require that the City

construct, alter, rebuild or expand sanitary sewer infrastructure located outside of the District. That portion of the costs of sanitary sewer system projects undertaken outside the District which are necessitated by the implementation of the Project Plan are eligible Project Costs.

#### Water System Improvements

To allow development to occur, the City may need to construct, alter, rebuild or expand water system infrastructure within the District. Eligible Project Costs include, but are not limited to, construction, alteration, rebuilding or expansion of: distribution mains; manholes and valves; hydrants; service laterals; pumping stations; wells; water treatment facilities; storage tanks and reservoirs; and all related appurtenances. To the extent water system projects undertaken within the District provide direct benefit to land outside of the District, the City will make an allocation of costs based on such benefit. Those costs corresponding to the benefit allocated to land within the District, and necessitated by the implementation of the Project Plan, are eligible Project Costs. Implementation of the Project Plan may also require that the City construct, alter, rebuild or expand water system infrastructure located outside of the District. That portion of the costs of water system projects undertaken outside the District which are necessitated by the implementation of the Project Plan are eligible Project Costs.

#### Stormwater Management System Improvements

Development within the District will cause stormwater runoff. To manage this stormwater runoff, the City may need to construct, alter, rebuild or expand stormwater management infrastructure within the District. Eligible Project Costs include, but are not limited to, construction, alteration, rebuilding or expansion of: stormwater collection mains; inlets, manholes and valves; service laterals; ditches; culvert pipes; box culverts; bridges; stabilization of stream and river banks; and infiltration, filtration and detention Best Management Practices (BMP's). To the extent stormwater management system projects undertaken within the District provide direct benefit to land outside of the District, the City will make an allocation of costs based on such benefit. corresponding to the benefit allocated to land within the District, and necessitated by the implementation of the Project Plan, are eligible Project Costs. Implementation of the Project Plan may also require that the City construct, alter, rebuild or expand stormwater management infrastructure located outside of the District. That portion of the costs of stormwater management system projects undertaken outside the District which are necessitated by the implementation of the Project Plan are eligible Project Costs.

Tax Incremental District No. 18 Project Plan Amendment City of La Crosse Prepared by Ehlers

#### Electric Service

To create sites suitable for development, the City may incur costs to provide, relocate or upgrade electric services. Relocation may require abandonment and removal of existing poles or towers, installation of new poles or towers, or burying of overhead electric lines. Costs incurred by the City to undertake this work are eligible Project Costs.

#### Gas Service

To create sites suitable for development, the City may incur costs to provide, relocate or upgrade gas mains and services. Costs incurred by the City to undertake this work are eligible Project Costs.

#### Communications Infrastructure

To create sites suitable for development, the City may incur costs to provide, relocate or upgrade infrastructure required for voice and data communications, including, but not limited to: telephone lines, cable lines and fiber optic cable. Costs incurred by the City to undertake this work are eligible Project Costs.

#### **Streets and Streetscape**

#### **Street Improvements**

To allow development to occur, the City may need to construct or reconstruct streets, highways, alleys, access drives and parking areas. Eligible Project Costs include, but are not limited to: excavation; removal or placement of fill; construction of road base; asphalt or concrete paving or repaving; installation of curb and gutter; installation of sidewalks and bicycle lanes; installation of culverts, box culverts and bridges; rail crossings and signals; utility relocation, to include burying overhead utility lines; street lighting; installation of traffic control signage and traffic signals; pavement marking; right-of-way restoration; installation of retaining walls; and installation of fences, berms, and landscaping.

#### Streetscaping and Landscaping

To attract development consistent with the objectives of this Plan, the City may install amenities to enhance development sites, rights-of-way and other public spaces. These amenities include but are not limited to: landscaping; lighting of streets, sidewalks, parking areas and public areas; installation of planters, benches, clocks, tree rings, trash receptacles and similar items; and installation of brick or other decorative walks, terraces and street crossings. These and any other similar amenities installed by the City are eligible Project Costs.

#### **Community Development**

#### <u>Cash Grants (Development Incentives)</u>

The City may enter into agreements with property owners, lessees, or developers of land located within the District for sharing costs to encourage the desired kind of improvements and assure tax base is generated sufficient to recover Project Costs. No cash grants will be provided until the City executes a developer agreement with the recipient of the cash grant. Any payments of cash grants made by the City are eligible Project Costs.

#### Contribution to Redevelopment Authority (RDA)

As provided for in Wis. Stat. § 66.1105(2)(f)1.h and Wis. Stat. § 66.1333(13), the City may provide funds to its RDA to be used for administration, planning operations, and capital costs, including but not limited to real property acquisition, related to the purposes for which it was established in furtherance of any redevelopment or urban renewal project. Funds provided to the RDA for this purpose are eligible Project Costs.

#### <u>Revolving Loan/Grant Program</u> (Development Incentives)

To encourage private development consistent with the objectives of this Plan, the City, through its RDA, may provide loans or grants to eligible property owners in the District. Eligible improvements will be those that are likely to improve the value of the property, enhance the visual appearance of the property and surrounding area, correct safety deficiencies, or as otherwise specified by the RDA in the program manual. Any funds returned to the RDA from the repayment of loans made are not considered revenues to the District and will not be used to offset District Project Costs. Instead, these funds may be placed into a revolving fund and will continue to be used for the program purposes stated above. Any funds provided to the RDA for purposes of implementing this program are considered eligible Project Costs.

#### Miscellaneous

#### Rail Spur

To allow for development, the City may incur costs for installation of a rail spur or other railway improvements to serve development sites located within the District.

#### Projects Outside the Tax Increment District

Pursuant to Wis. Stat. § 66.1105(2)(f)1.n, the City may undertake projects within territory located within one-half mile of the boundary of the District provided

that: 1) the project area is located within the City's corporate boundaries; and 2) the projects are approved by the Joint Review Board. The cost of projects completed outside the District pursuant to this section are eligible project costs and may include any project cost that would otherwise be eligible if undertaken within the District. The City intends to make the following project cost expenditures outside the District:

Street improvements, including costs within the street right of way

#### <u>Professional Service and Organizational Costs</u>

The costs of professional services rendered, and other costs incurred, in relation to the creation, administration and termination of the District, and the undertaking of the projects contained within this Plan, are eligible Project Costs. Professional services include but are not limited to: architectural; environmental; planning; engineering; legal; audit; financial; and the costs of informing the public with respect to the creation of the District and the implementation of the Plan.

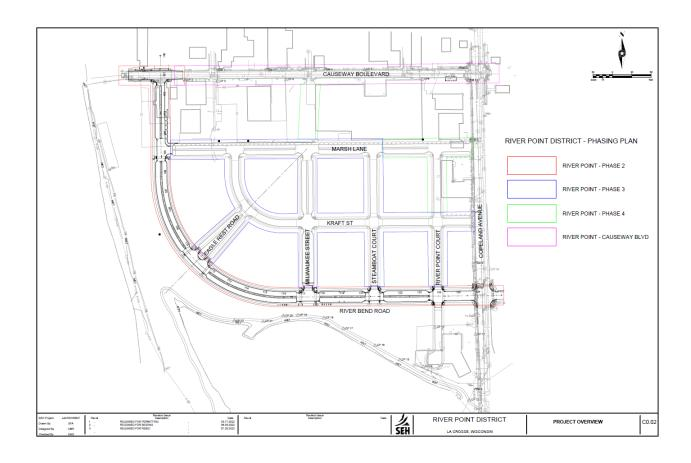
#### Administrative Costs

The City may charge to the District as eligible Project Costs reasonable allocations of administrative costs, including, but not limited to, employee salaries. Costs allocated will bear a direct connection to the time spent by City employees relating to the implementation of the Plan.

#### Financing Costs

Interest expense, debt issuance expenses, redemption premiums, and any other fees and costs incurred in conjunction with obtaining financing for projects undertaken under this Plan are eligible Project Costs.

# **SECTION 6: Map Showing Proposed Improvements and Uses**



Development incentives may occur anywhere within the District's boundaries.

# **SECTION 7: Detailed List of Estimated Project Costs**

The following list identifies the Project Costs that the City has made, expects to make, or may need to make in conjunction with the implementation of the District's Plan or this Plan Amendment. All projects identified and related costs reflect the best estimates available as of the date of preparation of this Plan Amendment. All costs are preliminary estimates and may increase or decrease. Certain Project Costs listed may become unnecessary, and other Project Costs not currently identified may need to be made. (Section 6 details the general categories of eligible Project Costs). Changes in Project Cost totals or the types of Project Costs to be incurred will not require that this Plan be amended. This Plan is not meant to be a budget nor an appropriation of funds for specific Project Costs, but a framework within which to manage Project Costs.

See Following Page

## City of La Crosse, Wisconsin

#### Tax Increment District # 18

#### Estimated Amended (Additional) Project List

Project ID	Project Name/Type	2023 - 2027	Phase III 2024	Phase IV 2025	Through 2042	Life of District	Total (Note 1)
1	Parks & Public Spaces	5,100,000					5,100,000
	Marina Improvements	3,300,000					3,300,000
	Shoreline Stabilization	2,450,000					2,450,000
4	Trails and Rive/Boardwalk	1,500,000					1,500,000
5	Surface Parking	1,000,000					1,000,000
6	Acquisition/Demolition	1,500,000					1,500,000
7	Sanitary Sewer System Improvements		680,000	295,000			975,000
8	Water System Improvements		1,465,000	920,000			2,385,000
9	Stormwater Improvements		1,835,000	400,000			2,235,000
10	Streets, including ROW & signals		6,450,000	2,550,000			9,000,000
11	Development Incentives				20,000,000		20,000,000
12	Administration					450,000	450,000
Total Projects	5	14,850,000	10,430,000	4,165,000	20,000,000	450,000	49,895,000

#### Notes:

Note 1 Project costs are estimates and are subject to modification

Note 2 These costs supplement, and do not restate or revise the costs set forth in the original plan creating the district

#### **SECTION 8:**

# Economic Feasibility Study, Description of the Methods of Financing Estimated Project Costs and the Time When Related Costs or Monetary Obligations are to be Incurred

This Section includes an updated forecast of the valuation increases expected within the District, the associated tax increment collections, a summary of how remaining Project Costs would be financed, and a projected cash flow demonstrating that the District remains economically feasible.

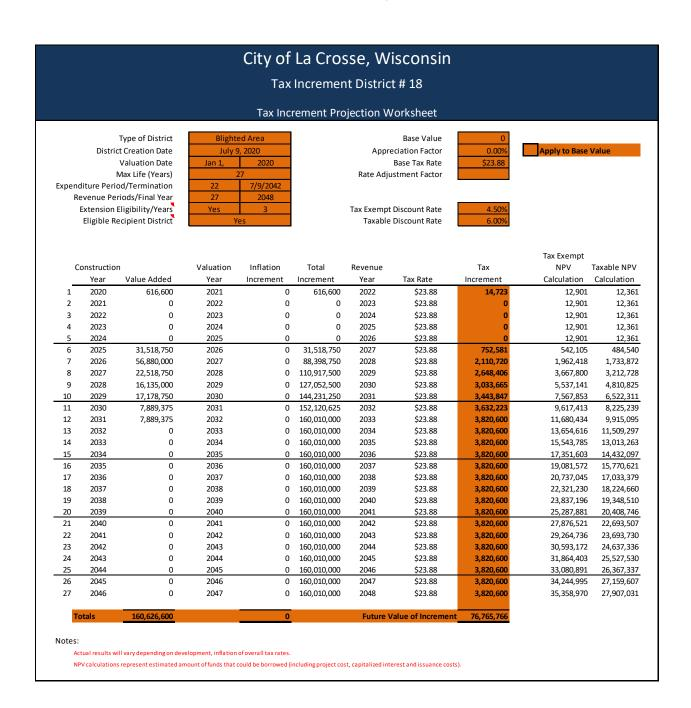
#### **Key Assumptions**

Project Costs the City plans to make are expected to result in \$160 million in incremental value by 2032. Estimated valuations and timing for construction of the Project are included in **Table 1**. Assuming the City's current equalized TID Interim tax rate of \$23.88 per thousand of equalized value, and no economic appreciation or depreciation, the Project would generate \$76,765,766 in incremental tax revenue over the 27-year term of the District as shown in **Table 2**.

**Table 1 - Development Assumptions** 

						Т		sse, Wisc nt District # : t Assumptions	18						
onstructi	ion Year	Actual	Retail	Office	Multifamily	Townhomes	Senior Housing	Residential Tower	Mixed Use	Commercial	Other	Hotel	Annual Total	Constructi	on Ye
1 2	2020	616,600											616,600	2020	1
	2021	0											0	2021	2
3 2	2022												0	2022	3
	2023												0	2023	4
	2024												0	2024	5
	2025		1,400,000	6,760,000	15,778,750	5,880,000				1,700,000			31,518,750	2025	6
	2026		1,400,000	6,760,000		2,940,000	7,905,000	19,140,000	9,425,000	1,700,000		7,610,000	56,880,000	2026	7
	2027				15,778,750	2,940,000				1,600,000	2,200,000		22,518,750	2027	8
	2028		1,400,000	6,760,000				7,975,000					16,135,000	2028	9
	2029		1,400,000		15,778,750								17,178,750	2029	10
	2030 2031				7,889,375								7,889,375 7,889,375	2030	1:
	2031				7,889,375								7,889,375 0	2031 2032	13 13
	2032												0	2032	14
	2033												0	2033	15
	2035												0	2035	16
	2036												0	2036	17
	2037												0	2037	18
	2038												0	2038	19
	2039												0	2039	20
	2040												0	2040	21
22 2	2041												0	2041	22
23 2	2042												0	2042	23
	2043												0	2043	24
	2044												0	2044	25
	2045												0	2045	26
27 2	2046												0	2046	27
T	otals	616,600	5,600,000	20,280,000	63,115,000	11,760,000	7,905,000	27,115,000	9,425,000	5,000,000	2,200,000	7,610,000	160,626,600		
ites:															

**Table 2 - Tax Increment Projection Worksheet** 



#### **Financing and Implementation**

**Table 3** provides a summary of the District's financing plan. The City and its RDA may use a variety of financing tools to achieve the redevelopment objectives for River Point District. These include but are not limited to the issuance of debt by the City and/or its RDA, receipt of excess tax increment from one or more donor TIDs, advances from other funds, use of positive tax increments on both an annual and cumulative basis, and reimbursement of private development costs through use of cash grants to owners or lessees of property within the District.

Based on the Project Cost expenditures as included within the cash flow exhibit (Table 4), the District is projected to accumulate sufficient funds by the year 2044 to pay off all Project cost liabilities and obligations. The projected closure is based on the various assumptions noted in this Plan and will vary dependent on actual Project Costs incurred and the actual amount of tax increments collected.

**Table 3 - Financing Plan** 

Description	Year	Amount	Structure
Parks/Public Spaces/Marina	2024	\$5,000,000	G.O. Bonds – Amortizing
Phase III Infrastructure	2024	\$10,500,000	RDA Rev – I/O Balloon
Phase IV Infrastructure	2025	\$4,250,000	RDA Rev – I/O Balloon
Parks/Public Spaces/Marina	2026	\$5,000,000	G.O. Bonds – Amortizing
Parks/Public Spaces/Marina	2027	\$5,000,000	G.O. Bonds - Amortizing

Table 4 - Cash Flow

						REVENUES													E	XPENDITURES									BALA	NCES
ar			TID 13		TID 15	TID 16						Phase I Fill RDA Rev	Phase II	Parks/Public	Phase III	Phase IV														
	Tax	TID 11 Donor	Donor	TID 14 Donor	Donor	Donor	TID 17 Donor	Debt	Land Sale	Other	Total	\$3,000,000	RDA Rev \$3,890,000	Spaces/Mari \$5,000,000	Streets B-G \$10,500,000	Infra. \$4,250,000	Spaces/Mari \$5,000,000	Spaces/Mari \$5,000,000	Develop.	Master Developer	Valuation Success	B	Capital Costs Cap					Total		
	Increments	Revenues	Revenues	Revenues	Revenues	Revenues	Revenues	Proceeds	Proceeds	Revenue	Revenues	2021	2022	2024	2024	2025	2026	2027	Incentives	Pmts.	Fees	Acquisition		arks. Etc.	Costs	ngineering, etc.	Admin.	Expenditures	Annual	Cumulative
_	increments	Revenues	Revenues	Revenues	Revenues	Revenues	Revenues	Proceeds	Proceeds	Revenue	Revenues	1.89%	2.75%	4.00%	4.00%	4.00%	4.00%	4,00%	incentives	Pmts.	rees	Acquisition	Intra. P	arks, etc.	Costs	etc.	Admin.	expenditures	Annuai	Cumulative
												Int. Only	Int. Only	G.O. Bonds	Int. Only	Int. Only	G.O. Bonds	G.O. Bonds												
ı												IIIC. OIIIY	IIIL. OIIIY	G.O. Bollus	IIIL OIIIY	inc. Only	G.O. Bollus	G.O. Bollus	0											484,609
2	14,415	0	4.600.000	4,000,000		0		3,845,500	0	0	12,459,915	55,598							0			1,000,000	7,710,000		100.000	716,000		9,581,598	2.878.318	
3	14,413	0		4,000,000	0	0		3,043,300	0	0	600.000	56,700	94,760						0			1,000,000	7,710,000		100,000	250.000	0	501,460	98,540	
4	0	0	,	0	0	0	-	15 380 000	0	0		56,700	98.028						0	50.000			10.430.000	4.950.000	100,000	230,000	0	15.684.728	20,272	
5	14,723	0	020/000	50,000	0	0	. 0	4,165,000	0	0	6,229,723	56,700	98,028	367,909	420,000				1,000,000	30,000			4.165.000	4,330,000	100,000		0	6,207,637	22,086	3,503,824
5	14,723	0	, ,	225,000	0	n	. 0	4,950,000	n	0	10,189,723	3.056.700	98.028	367,909	420,000	170,000			1,000,000					4,950,000	100,000		n	10,162,637	27,086	3,530,910
,	767,304	ō		0	ō	0	. 0	4,950,000	ō	ō	11,317,304		3.988.028	367,909	420,000	170,000	367,909		1,000,000					4,950,000	200,000		ō	11,263,846	53,459	3,584,369
в	2.125.442	o			0	0		0	0	0	2,725,442			367.909	420.000	170,000	367,909	367,909	1.000.000					,,			0	2,693,727	31,716	
	2,663,128	825,000	10,000,000		0	0	0	0	0	0	13,488,128			367,909	10,920,000	170,000	367,909	367,909	1,000,000	100,000							0	13,293,727	194,402	3,810,487
	3,048,388	250,000	3,250,000		0	0	0	0	0	0	6,548,388			367,909		4,420,000	367,909	367,909	1,000,000								0	6,523,727	24,662	3,835,148
	3,458,569	0			0	0	0	0	0	0	3,458,569			367,909			367,909	367,909	1,000,000								0	2,103,727	1,354,843	5,189,991
	3,646,946				0	0	. 0	0	0	0	3,646,946			367,909			367,909	367,909	1,000,000								0	2,103,727	1,543,220	6,733,211
3	3,835,323				0	0	0	0	0	0	3,835,323			367,909			367,909	367,909	1,000,000								0	2,103,727	1,731,596	8,464,807
4	3,835,323				0	0	0	0	0	0	3,835,323			367,909			367,909	367,909	1,000,000								0	2,103,727	1,731,596	10,196,403
5	3,835,323					0		0	0	0	3,835,323			367,909			367,909	367,909	1,000,000								0	2,103,727	1,731,596	
6	3,835,323						0	0	0	0	3,835,323			367,909			367,909	367,909	1,000,000								0	2,103,727	1,731,596	13,659,596
7	3,835,323							0	0	0	3,835,323			367,909			367,909	367,909	1,000,000								0	2,103,727	1,731,596	
8	3,835,323							0	0	0	3,835,323			367,909			367,909	367,909	1,000,000								0	2,103,727	1,731,596	
9	3,835,323							0	0	0	3,835,323			367,909			367,909	367,909	1,000,000								0	2,103,727	1,731,596	
0	3,835,323							0	0	0	3,835,323			367,909			367,909	367,909	1,000,000								0	2,103,727	1,731,596	
1	3,835,323							0	0	0	3,835,323			367,909			367,909	367,909	1,000,000								0	2,103,727	1,731,596	
2	3,835,323							0	0	0	3,835,323			367,909			367,909	367,909	1,000,000								0	2,103,727	1,731,596	
3	3,835,323							0	0	0	3,835,323	l		367,909			367,909 367,909	367,909	1,000,000								0	2,103,727	1,731,596	
4	3,835,323 3.835.323							0	0	0	3,835,323			367,909				367,909	1,000,000								0	2,103,727	1,731,596 3.099.505	
5								0	0	0							367,909	367,909	0								0	735,818		
16 17	3,835,323 3,835,323							0	0	0	3,835,323 3,835,323						367,909	367,909 367,909	0								0	735,818 367,909	3,099,505 3,467,414	33,711,376 37,178,790
18	3,835,323							0	0	0	3,835,323						1	307,909	0								0	307,909	3,835,323	
٠ ا	3,033,323										3,033,323								U								٥	° l	3,033,323	41,014,113
	77.118.804		31.975.000	4.275.000	0	0		33.290.500	0	0	147.734.304	3.282.398	4.376.872	7.358.175	12.600.000	5.100.000	7.358.175	7.358.180	20.000.000	150.000	0	1.000.000	22.305.000 1	4 850 000	500.000	966.000	0	107.204.800		

The City's forecast for development, revenues and expenditures cannot be assured as to accuracy. Actual results may differ materially from projections.

#### **SECTION 9:**

### **Annexed Property**

A tax incremental district cannot include annexed territory unless at least three years have elapsed since the annexation, or certain other requirements are met. No territory is being added to the District as part of this Plan Amendment.

#### **SECTION 10:**

### **Estimate of Property to be Devoted to Retail Business**

Pursuant to Wis. Stat. § 66.1105(5)(b), the City estimates that less than 35% of the territory within the District will be devoted to retail business at the end of the District's maximum expenditure period.

#### **SECTION 11:**

# Proposed Changes of Zoning Ordinances, Master Plan, Map, Building Codes and City Ordinances

#### **Zoning Ordinances**

The proposed Plan Amendment is in general conformance with the City's current zoning ordinances. Individual properties may require rezoning prior to or at the time of development.

#### Master (Comprehensive) Plan and Map

The proposed Plan Amendment is in general conformance with the City's Comprehensive Plan identifying the area as appropriate for redevelopment into a mixed-use area.

#### **Building Codes and Ordinances**

Development within the District will be required to conform to State Building Codes and will be subject to the City's permitting and inspection procedures. The proposed Plan Amendment conforms to all relevant State and local ordinances, plans, and codes. No changes to the existing regulations are proposed or needed.

#### **SECTION 12:**

# Statement of the Proposed Method for the Relocation of any Persons to be Displaced

Should the continued implementation of this Plan require relocation of individuals or business operations, relocations will be handled in compliance with Wis. Stat. Chapter 32 and Wis. Admin. Code ADM 92.

#### **SECTION 13:**

# How Amendment of the Tax Incremental District Promotes the Orderly Development of the City

This Plan Amendment promotes the orderly development of the City by creating opportunities for mixed use development, rehabilitating and conserving property, eliminating blighted areas, providing necessary public infrastructure improvements, and providing appropriate financial incentives for private development projects. Through use of tax increment financing, the City can attract new investment that results in increased tax base. Development will occur in an orderly fashion in accordance with approved plans so that the Projects will be compatible with adjacent land uses. Development of new uses in the District will add to the tax base and will generate positive secondary impacts in the community such as increased employment and commercial opportunities, and creation of housing suitable to various income classes.

#### **SECTION 14:**

## **List of Estimated Non-Project Costs**

Non-project costs are public works projects which only partly benefit the District. Costs incurred that do not benefit the District may not be paid with tax increments. Examples of non-project costs are:

- A public improvement made within the District that also benefits property outside the District. That portion of the total Project Costs allocable to properties outside of the District would be a non-project cost.
- A public improvement made outside the District that only partially benefits property within the District. That portion of the total Project Costs allocable to properties outside of the District would be a nonproject cost.
- Projects undertaken within the District as part of the implementation of this Project Plan, the costs of which are paid fully or in part by impact fees, grants, special assessments, or revenues other than tax increments.

No improvements to be made within the District will benefit property outside the District. Furthermore, there will be no improvements made outside the District that will only partially benefit the District. Therefore, the City does not anticipate non-project costs for the District. Should other sources of funding for eligible project costs of the District, the City will use that funding to decrease expenditures within the District.

#### **SECTION 15:**

# Legal Opinion Advising Whether the Plan is Complete and Complies with Wis. Stat. § 66.1105(4)(f)

**SAMPLE** 

Mayor City of La Crosse 400 La Crosse St La Crosse, Wisconsin 54601

RE: Project Plan Amendment for Tax Incremental District No. 18

Dear Mayor:

Wisconsin Statute 66.1105(4)(f) requires that a project plan for a tax incremental financing district include an opinion provided by the City Attorney advising as to whether the plan is complete and complies with Wisconsin Statute 66.1105. As City Attorney for the City of La Crosse, I have been asked to review the above-referenced project plan amendment for compliance with the applicable statutory requirements. Based upon my review, in my opinion, the amended Project Plan for the City of La Crosse Tax Incremental District No. 18 is complete and complies with the provisions of Wisconsin Statute 66.1105.

Sincerely,

City Attorney

#### **SECTION 16:**

## Calculation of the Share of Projected Tax Increments Estimated to be Paid by the Owners of Property in the Overlying Taxing Jurisdictions

The following projection is provided to meet the requirements of Wis. Stat. § 66.1105(4)(i)4.

	Statement of Tax  County  Special District  Municipality  School District of	ves suita reurr		2021 12,239,970		Percentage 11.24%	
	Special District Municipality			12,239,970		-	
	Special District Municipality			12,233,370			
	Municipality					0.00%	
				51,359,279		47.16%	
		f La Crosso		40,141,396		36.86%	
	Technical College			5,156,687		4.74%	
	recimical conego	_		3,130,007		4.7470	
	Total			108,897,332			
		Special		School District	Technical		
Revenue Year	County	District	Municipality	of La Crosse	College	Total	Revenue Ye
2022	1,655	0	6,944	5,427	697	14,723	2022
2023	0	0	0,544	0	0	0	2023
2024	0	0	0	0	0	0	2024
2025	0	0	0	0	0	0	2025
2026	0	0	0	0	0	0	2026
2027	84.590	0	354.940	277,414	35.637	752,581	2027
2028	237,243	0	995,479	778,047	99,950	2,110,720	2027
2029	297,679	0	1,249,068	976,247	125,412	2,648,406	2029
2030	340,981	0	1,430,768	1,118,260	143,655	3,033,665	2030
2031	387,086	0	1,624,222	1,269,460	163,079	3,443,847	2031
2032	408,259	0	1,713,067	1,338,899	171,999	3,632,223	2032
2033	429,432	0	1,801,911	1,408,338	180,919	3,820,600	2033
2034	429,432	0	1,801,911	1,408,338	180,919	3,820,600	2034
2035	429,432	0	1,801,911	1,408,338	180,919	3,820,600	2035
2036	429,432	0	1,801,911	1,408,338	180,919	3,820,600	2036
2037	429,432	0	1,801,911	1,408,338	180,919	3,820,600	2037
2038	429,432	0	1,801,911	1,408,338	180,919	3,820,600	2038
2039	429,432	0	1,801,911	1,408,338	180,919	3,820,600	2039
2040	429,432	0	1,801,911	1,408,338	180,919	3,820,600	2040
2041	429,432	0	1,801,911	1,408,338	180,919	3,820,600	2041
2042	429,432	0	1,801,911	1,408,338	180,919	3,820,600	2042
2043	429,432	0	1,801,911	1,408,338	180,919	3,820,600	2043
2044	429,432	0	1,801,911	1,408,338	180,919	3,820,600	2044
2045	429,432	0	1,801,911	1,408,338	180,919	3,820,600	2045
2046	429,432	0	1,801,911	1,408,338	180,919	3,820,600	2046
2047	429,432	0	1,801,911	1,408,338	180,919	3,820,600	2047
2048	429,432	0	1,801,911	1,408,338	180,919	3,820,600	2048
	8,628,409	0	36,205,060	28,297,158	3,635,140	76,765,766	-

Tax Incremental District No. 18 Project Plan Amendment City of La Crosse Prepared by Ehlers