

City Hall 400 La Crosse Street La Crosse, WI 54601

# Meeting Agenda - Final-revised Board of Public Works

Tuesday, January 16, 2024 10:00 AM Council Chambers
City Hall, First Floor

The Board of Public Works meeting is open for in-person attendance and will also be conducted through video conferencing. The meeting can be viewed by visiting the Legislative Information Center (https://cityoflacrosse.legistar.com/Calendar.aspx) and clicking on the video link to the far right in the meeting list.)

#### Call to Order

#### **Roll Call**

#### **Approval of Minutes**

Minutes from January 8, 2024.

#### **Agenda Items:**

24-0075	Construction Contract Change Order
24-0083	Request to approve the addition of tax parcels which are part of the ground floor of the Grand River Station Property owned by the City of La Crosse (17-40381-20, 315 King St; 17-40381-30, 305 & 325 3rd St S; 17-40381-60, 314 Jay St. & 303, 309, 313, 321, & 323 3rd St S), as well as all Transit Bus Shelters that are serviced by the City of La Crosse MTU as camping prohibited on city-owned land in accordance with subsection 32-5 of the Municipal Code.
24-0091	Approval of Payment List of ROW Acquisitions for South Avenue.
24-0092	Construction Contract Final Payment
24-0093	Charter SPP request for Communications in ROW on 1300 Block of South Park Street
24-0094	WIN LLC SPP request for Communications in ROW for 60 feet at 40 Copeland Avenue
<u>24-0097</u>	Resolution declaring certain property located at 1307 16th St S (Parcel #17-50265-10) as surplus property.
<u>24-0098</u>	WIN LLC SPP request for Communications in ROW on Green Bay Street between Losey Boulevard and 26th Street
<u>24-0100</u>	Fire Suppression Agreement for Wastewater Treatment Plant

24-0101

Request to modify the dates of the previously approved access agreement for Northern States Power from 1/2/24 through 1/5/24 to 1/17/24 through 2/9/24 due to weather.

#### **Adjournment**

Notice is further given that members of other governmental bodies may be present at the above scheduled meeting to gather information about a subject over which they have decision-making responsibility.

#### NOTICE TO PERSONS WITH A DISABILITY

Requests from persons with a disability who need assistance to participate in this meeting should call the City Clerk's office at (608) 789-7510 or send an email to ADAcityclerk@cityoflacrosse.org, with as much advance notice as possible.

Board members: Mitch Reynolds, Tamra Dickinson, Rebecca Schwarz, Andrea Trane, Matthew Gallager.



City Hall 400 La Crosse Street La Crosse, WI 54601

#### **Text File**

File Number: 24-0075

Agenda Date: 1/16/2024 Version: 1 Status: Agenda Ready

In Control: Board of Public Works File Type: General Item

#### CONTRACT CHANGE ORDER

	No.		e_1/2/2024
Project	21-048.06 et No. <u>BLDG-2021-64.06</u> for the for between <u>B&amp;B Electric</u> , Inc. and the y 6, 2022, is hereby changed in the	llowing public work: <u>L</u> City of La Crosse, date	a Crosse Fire Station #2
	The following specific work is here	by <u>eliminated</u> from such	n contract: NONE
	The following specific work is here	by <u>added</u> to such contra	ct:
	CE#030-ASI#11 Conduit a CE#078 Relocate Data Dro	nd Wiring for Circula op – Room 220: \$327.0	tion Pumps: \$3,078.00
	By virtue of such changes in the cor	ntract, the following rev	isions shall be made:
	Contract Contingency Net Previous Change Orders		\$0.00
	Decrease by eliminations (this C.O. Increase by additions (this C.O.) Net Deductions or Additions (Strike Revised Contract Total	sout one)	\$3,405.00
D + 1 NAME O	Blechic Inc DF CONTRACTOR  ACTOR SIGNATURE		OARD OF PUBLIC WORKS
assumed	HEREBY CERTIFY that there are suby the foregoing addenda to contract, accrue thereunder. (WS 62.15-12; 62.0)	or that provision has been	ry to meet the liability made to pay the liability
		David Tauscher  EE923CC8B4BC443  DocuSigned by:  Chadwick Hawking	Budget Analys
		A93F306A40954A6	Controller



City Hall 400 La Crosse Street La Crosse, WI 54601

#### **Text File**

File Number: 24-0083

Agenda Date: 1/16/2024 Version: 1 Status: Agenda Ready

In Control: Board of Public Works File Type: General Item



City Hall 400 La Crosse Street La Crosse, WI 54601

#### **Text File**

File Number: 24-0091

Agenda Date: 1/16/2024 Version: 1 Status: Agenda Ready

In Control: Board of Public Works File Type: General Item

#### CHECK REQUEST Week of 1/10/2024

#### **RELCOATION PAYMENT NO W9 NEEDED**

Project 1641-02-22 City of La Crosse, South Avenue USH 14- Green Bay St to Ward Ave La Crosse County, La Crosse, WI

Parcel	Amount	Payable to	Conveyance
9b	\$536,044.20	Autosport Acquisitions, LLC	Moving
		1814 Ward Avenue, La Crosse, WI 54601	Expenses,
			Reestablishment
		MAIL CHECK TO:	Expenses &
		Right of Way Professionals, Inc.,	Business
		2215 E. Clairemont Avenue, Suite 1	Replacement
		Eau Claire, WI 54701	Payment
			(reasonable
			project costs)
Total	\$536,044.20		

Submi	itted by:_	Ashley	Selissen	of Z	ight o	f Way	Professionals,	Inc.
Date	1/10/	24		•		•	•	



City Hall 400 La Crosse Street La Crosse, WI 54601

#### **Text File**

File Number: 24-0092

Agenda Date: 1/16/2024 Version: 2 Status: Agenda Ready

In Control: Board of Public Works File Type: General Item

Agenda Number:

Contractor

Gerke Excavating, Inc.

15341 State Highway 131, Tomah, WI 54660

Contract

**Market & Gohres Street Utilities** 

Date EDF #

January-24 22-019

Job Number

SANS-22-24

Estimate Number
Resolution Number
Contingency Amount
Contract Amount

#5 January 22-0597 \$88,000.00 \$595,226.56

Change Order #2 \$612,247.34

	Line	Item		Unit of			
Section Title	Item	Code	Item Description	Measure	Quantity	Unit Price	Total
Market Street-Remov	als		-				
	T 1	5.01	Sawing (Concrete)	LF	325.0	\$6.09	\$1,979.25
	2	10	Remove Concrete Curb & Gutter	LF	768.0	\$2.32	\$1,781.76
	3	11	Remove Concrete Flatwork (Any Thickness)	SF	2489.0	\$1.89	\$4,704.21
	4	12.01	Remove Concrete Pavement (Standard)	SY	420.0	\$5.48	\$2,301.60
	5		Tree Removal	DI	0.0	\$100.34	\$0.00
	6		Stump Grinding	DI	0.0	\$100.34	\$0.00
Gohres Street- Remo	vals		J				
	7	5.01	Sawing (Concrete)	LF	170.0	\$8.89	\$1,511.30
	8	10	Remove Concrete Curb & Gutter	LF	800.0	\$4.54	\$3,632.00
	9	11	Remove Concrete Flatwork (Any Thickness)	SF	2082.0	\$1.95	\$4,059.90
	10	12.01	Remove Concrete Pavement (Standard)	SY	16.0	\$32.55	\$520.80
larket Street-Installatio	ns						
	11	100	Base Course (Furnished, Compacted, & Graded) (7")	SY	2268.0	\$7.87	\$17,849.16
	12	114	Drilled Tie Bars	EA	22.0	\$17.33	\$381.26
	13	114	Drilled Dowel Bars	EA	52.0	\$23.20	\$1,206.40
	14	115.1	High-Early Concrete Pavement (9")	SY	341.0	\$108.43	\$36,974.63
	15	120	Concrete Flatwork (4")	SF	570.5	\$8.21	\$4,683.81
	16	120	Concrete Flatwork (5")	SF	158.0	\$8.38	\$1,324.04
	17	120	Concrete Flatwork (6")	SF	1189.0	\$7.79	\$9,262.31
	18	120	Concrete Flatwork (7")	SF	292.0	\$11.14	\$3,252.88
	19	121	Truncated Dome Warning Fields (2'x4')	EA	4.0	\$508.20	\$2,032.80
	20	125	Curb & Gutter (Standard)	LF	651.0	\$23.88	\$15,545.88
	21	125.1	Curb & Gutter (Reinforced Driveway)	LF	132.0	\$51.17	\$6,754.44
	22	135	Erosion Control Installation & Maintenance	LS	1.0	\$522.75	\$522.75
	23	140	Restoration (Hydro)	SY	195.0	\$20.14	\$3,927.30
	24	145	Temporary Traffic Control	LS	1.0	\$10,602.90	\$10,602.90
Page 1 of 5							

Contractor

Gerke Excavating, Inc.

15341 State Highway 131, Tomah, WI 54660

Contract

Market & Gohres Street Utilities

Date EDF# January-24

22-019 Job Number

SANS-22-24

**Estimate Number Resolution Number**  #5 January 22-0597 \$88,000.00

**Contingency Amount Contract Amount** 

\$595,226.56

Change Order #2 \$612,247.34

Job Number SANS-22-				Change On			
	Line	item		Unit of			
Section Title	Item	Code	Item Description	Measure	Quantity	Unit Price	Total
Gohres Street-Instal	lations						
	25	100	Base Course (Furnished, Compacted, & Graded) (6")	SY	1600.0	\$8.91	\$14,256.00
	26	114	Drilled Tie Bars	EA	28.0	\$17.33	\$485.24
	27	114	Drilled Dowel Bars	EA	20.0	\$23.20	\$464.00
	28	115.1	High-Early Concrete Pavement (7")	SY	114.0	\$145.51	\$16,588.14
	29	120	Concrete Flatwork (4")	SF	1666.0	\$8.21	\$13,677.86
	30	120	Concrete Flatwork (5")	SF	520.0	\$8.38	\$4,357.60
	31	120	Concrete Flatwork (6")	SF	166.0	\$7.79	\$1,293.14
	32	120	Concrete Flatwork (7")	SF	210.0	\$13.05	\$2,740.50
	33	121	Truncated Dome Warning Fields (2'x4')	EA	8.0	\$508.20	\$4,065.60
	34	125	Curb & Gutter (Standard)	LF	800.0	\$24.17	\$19,336.00
	35	135	Erosion Control Installation & Maintenance	LS	1.0	\$914.56	\$914.56
	36	140	Restoration (Hydro)	SY	350.0	\$20.16	\$7,056.00
	37	145	Temporary Traffic Control	LS	1.0	\$9,471.00	\$9,471.00
Market Street-Storm							
Markot otroct otom	38	150	Core & Pour Manhole Finishing	EA	1.0	\$1,072.50	\$1,072.50
	39	207.2	Replace PVC SDR-35 Storm Sewer (12")	LF	77.0	\$78.90	\$6,075.3
	40		Replace PVC PS 46 Storm Sewer (18")	LF	429.0	\$133.13	\$57,112.7
			Replace 48" I.D. Standard Pre-Cast Concrete Manhole (5-10 FT				
	41	222	Deep)	EA	1.0	\$5,259.43	\$5,259.4
			Replace 48" I.D. Standard Pre-Cast Concrete Manhole (10-15				
	42	222	FT Deep)	EA	1, 0	\$5,708.24	\$5,708.2
	43		New Catch Basin (Type B)	EA	1.0	\$1,140.92	\$1,140.9
	44	225	Replace Catch Basin (Type B)	EA	1.0	\$4,266.26	\$4,266.2
Gohres Street-Store	n Sewer						
GOINGG GEIGGE GIGIT	45	150	Core & Pour Manhole Finishing	EA	1.0	\$1,072.50	\$1,072.5
	46	207.2	Replace PVC SDR-35 Storm Sewer (12")	LF	125.0	\$81.30	\$10,162.5
	47	222	Replace 48" I.D. Standard Pre-Cast Conc. MH (5-10 FT Deep)	EA	1.0	\$4,839.35	\$4,839.3
	48	230	Connect to Existing Catch Basin (PVC up to 12")	EA	3.0	\$1,102.27	\$3,306.8
	49		Adjust Existing Catch Basin to final Elev.	EA	3.0	\$680.85	\$2,042.5
	50	232	Replace Rings (Catch Basin Type B)	IN	12.0	\$119.22	\$1,430.6
Page 2 of 5		1	7				

Contractor

Gerke Excavating, Inc.

15341 State Highway 131, Tomah, WI 54660

Contract

**Market & Gohres Street Utilities** 

Date EDF #

January-24 22-019

Job Number

**SANS-22-24** 

Estimate Number
Resolution Number
Contingency Amount
Contract Amount

Change Order #2

#5 January 22-0597 \$88,000.00 \$595,226.56 \$612,247.34

JOD Nullibei	Line	Item		Unit of			
Section Title	Item	Code	Item Description	Measure	Quantity	Unit Price	Total
Market Street-Water							
Market Otreet Hater	51	407	New DIP Class 350 Water Main (6")	LF	385.0	\$86.31	\$33,229.35
	52		New Resilient-Seated Gate Valve (6")	EA	4.0	\$2,194.02	\$8,776.08
	53		Corperation Stop (1")	EA	4.0	\$352.57	\$1,410.28
	54		Copper Water Service Line (1")	LF	140.0	\$58.66	\$8,212.40
	55	422	Curb Stop Shut-Off & Box (1")	EA	4.0	\$596.51	\$2,386.04
Gohres Street-Water							
COMICO CHICAL FIGURE	56	407	New DIP Class 350 Water Main (8")	LF	454.0	\$99.48	\$45,163.92
	57	411	New Resilient-Seated Gate Valve (6")	EA	4.0	\$2,194.72	\$8,778.88
	58	411	New Resilient-Seated Gate Valve (8")	EA	3.0	\$2,990.15	\$8,970.45
	59		Corperation Stop (1")	EA	2.0	\$581.90	\$1,163.80
	60	421	Copper Water Service Line (1")	LF	32.0	\$57.89	\$1,852.48
	61	422	Curb Stop Shut-Off & Box (1")	EA	2.0	\$825.84	\$1,651.68
	<del></del>		18" Steel Casing Pipe (0.250" min. wall thickness, Jack/Bore) per				
	62	1000	special specs	LF	50.0	\$738.11	\$36,905.50
Market Street-Sanitary							
, and the same of	63	150	Core & Pour Manhole Finishing	EA	1.0	\$1,072.50	\$1,072.50
	64	607	New SDR-35 PVC Sanitary Sewer Pipe (8")	LF	431.0	\$57.32	\$24,704.92
	65	608	New SDR-26 PVC Sanitary Lateral (4")	LF	105.5	\$76.10	\$8,028.55
	66	622	Deep)	EA	1.0	\$5,394.76	\$5,394.76
	67	622	Replace Standard Pre-Cast Concrete Manhole (10-14FT Deep)	EA	2.0	\$5,204.18	\$10,408.36
Gohres Street-Sanitary	Sewer						
Comico caroca camaca,	68	150	Core & Pour Manhole Finishing	EA	2.0	\$1,072.50	\$2,145.00
	69	607	New SDR-35 PVC Sanitary Sewer Pipe (8")	LF	322.0	\$57.42	\$18,489.24
	70	608	New SDR-26 PVC Sanitary Lateral (4")	LF	54.0	\$77.33	\$4,175.82
	71	621	New Standard Pre-Cast Concrete Manhole (Under 10FT Deep)	EA	1.0	\$4,219.55	\$4,219.55
	72	622	Deep)	EA	1.0	\$5,061.10	\$5,061.10
Market Street-Water A							
THE THE PARTY OF T	73	407.1	Replace DIP Class 350 Water Main (16")	LF	0.0	\$123.30	\$0.00
	74	411.1	New Resilient-Seated Gate Valve (16")	EA	0.0	\$1,826.19	\$0.00
Page 3 of 5							

Contractor

Gerke Excavating, Inc.

15341 State Highway 131, Tomah, WI 54660

Contract

Market & Gohres Street Utilities

Date EDF# January-24 22-019

Job Number

SANS-22-24

Estimate Number Resolution Number Contingency Amount #5 January 22-0597 \$88,000.00 \$595,226.56

 Contract Amount
 \$595,226.56

 Change Order #2
 \$612,247.34

Section Title	Line	Item Code	Item Description	Unit of Measure	Quantity	Unit Price	Total
Section Title							
					10	\$0.00	\$0.
			Change Order #1	LS	1.0	\$0.00	φυ.
	_		Change Order #2	LS	1.0	\$17,020.78	\$17,020
	-		Change Crack #2				
	+						
	-						
	-						
	-						
		1					
			FUNDING SOURCE:				
			Resolution 22-0520 4910210 588000 USF	\$246,537.80	L		
			Resolution 22-0520 Stormwater Utility Cash	\$103,489.77			
			Resolution 22-0520 Water Utility Cash	\$158,500.86			
			Resolution 22-0520 Sanitary Utility Cash	\$83,699.80			
			TOTAL	\$592,228.23			
						1	
ige 4 of 5							

#### **BOARD OF PUBLIC WORKS - MONTHLY ESTIMATE** Gerke Excavating, Inc. Contractor #5 January 15341 State Highway 131, Tomah, WI 54660 **Estimate Number** 22-0597 **Market & Gohres Street Utilities Resolution Number** Contract **Contingency Amount** \$88,000.00 January-24 Date **Contract Amount** \$595,226.56 EDF# 22-019 Change Order #2 \$612,247.34 **SANS-22-24** Job Number Unit of Line item Measure Code **Item Description** Quantity **Unit Price Total** ltem **Section Title** \$592,228.23 **Total Completed** \$0.00 Less 0% Retainage \$592,228.23 Amount due on Contract of total amount of work to date: Total Previous Estimates Estimate No. #5 January \$70,811.97 Audited

\$521,416.26

COMPTROLLER

#### RESOLUTION

for the sum of \$70.811.97 That an order be drawn in favor of ..... Gerke Excavating, Inc..... RESOLVED:

the same being payment of the estimate for the Market & Gohres Street Utilities

Respectfully Submitted, COUNCIL COMMITTEE



City Hall 400 La Crosse Street La Crosse, WI 54601

#### **Text File**

File Number: 24-0093

Agenda Date: 1/16/2024 Version: 1 Status: Agenda Ready

In Control: Board of Public Works File Type: General Item



#### REVOCABLE OCCUPANCY / STREET PRIVILEGE PERMIT APPLICATION

FOR COMMUNICATIONS (FIBER OPTICS, TELEPHONE, CABLE, ETC.)
City of La Crosse Engineering Department

Phone: 608-789-7505 Email: engineering@cityoflacrosse.org http://cityoflacrosse.org

Francehment Owner B M. Chiller Charter Communication	one #5009573					
Encroachment Owner: Perry McClellan-Charter Communications #5008573  Address: 1228 12th Ave S City: Onalaska State: WI Zip: 54650						
Phone # 608-783-8122 608-317-6213 Email Address Perry.McClellan@charter.com						
	,					
Application Preparer (if different from above) Michele Peterson	n-Mi-Tech Services					
Relationship with Owner: contractor for design and permitting						
Phone # <u>920-924-3690 ext 3528</u> Email Address <u>mpe</u>	eterso@mi-tech.us					
Description of Proposed Encroachment:						
Description of Proposed Entroachment.						
bore coax in the right of way,						
Francis Lorent Address of Uses has Object and 400 blooks).						
Encroachment Addresses (List by Street and 100 blocks):						
-Park St.S. 1300 Block of South Par	t Chart					
, 5 10, 4,5 6, 500/€ 444/	r site!					
I certify that I have reviewed the Municipal Code and understand all that is related to the						
have the full authority to make the foregoing application; the information in the application complete and correct; the Work or Use performed shall comply with all the laws of the						
rules, regulations, policies and special conditions of the City of La Crosse. The applica	ant agrees to perform the work covered by					
an approved permit with diligence and convenience to the public. See Sheet 2 of 2	2 for Additional Conditions.					
Signature of Owner or designee: Larry McClifon	Date: 12/1/2023					
Print Name and Title: Permy McClellan Construction	coordinator					
J						
Please return this completed application along with required information and fees note						
Engineering Department, 400 La Crosse Street, La Crosse, WI 54601. You will then be on the Board of Public Works agenda for consideration. Average completion time for						
BELOW THIS LINE TO BE COMPLETED BY CIT	Y STAFF ONLY					
Required items to be provided by Applicant:	Board of Public Works					
	Approval Date:					
Scale Drawing of encroachments						
(Complete Utility Locate by Digger's Hotline Requried)						
	Encroachment Type:					
Certificate of Insurance (City as additional Insured)						
Ostimode of insulance (only as additional insuled)	Communications					
Initial Application Fee \$ 100.00						
	Permit Number:					
City Utility Potential Conflict Notification and Sign-Off						
950						
All Fees are Non-Refundable & Subject to change by City Council	SHEET 1 OF 2					



#### REVOCABLE OCCUPANCY / STREET PRIVILEGE PERMIT APPLICATION

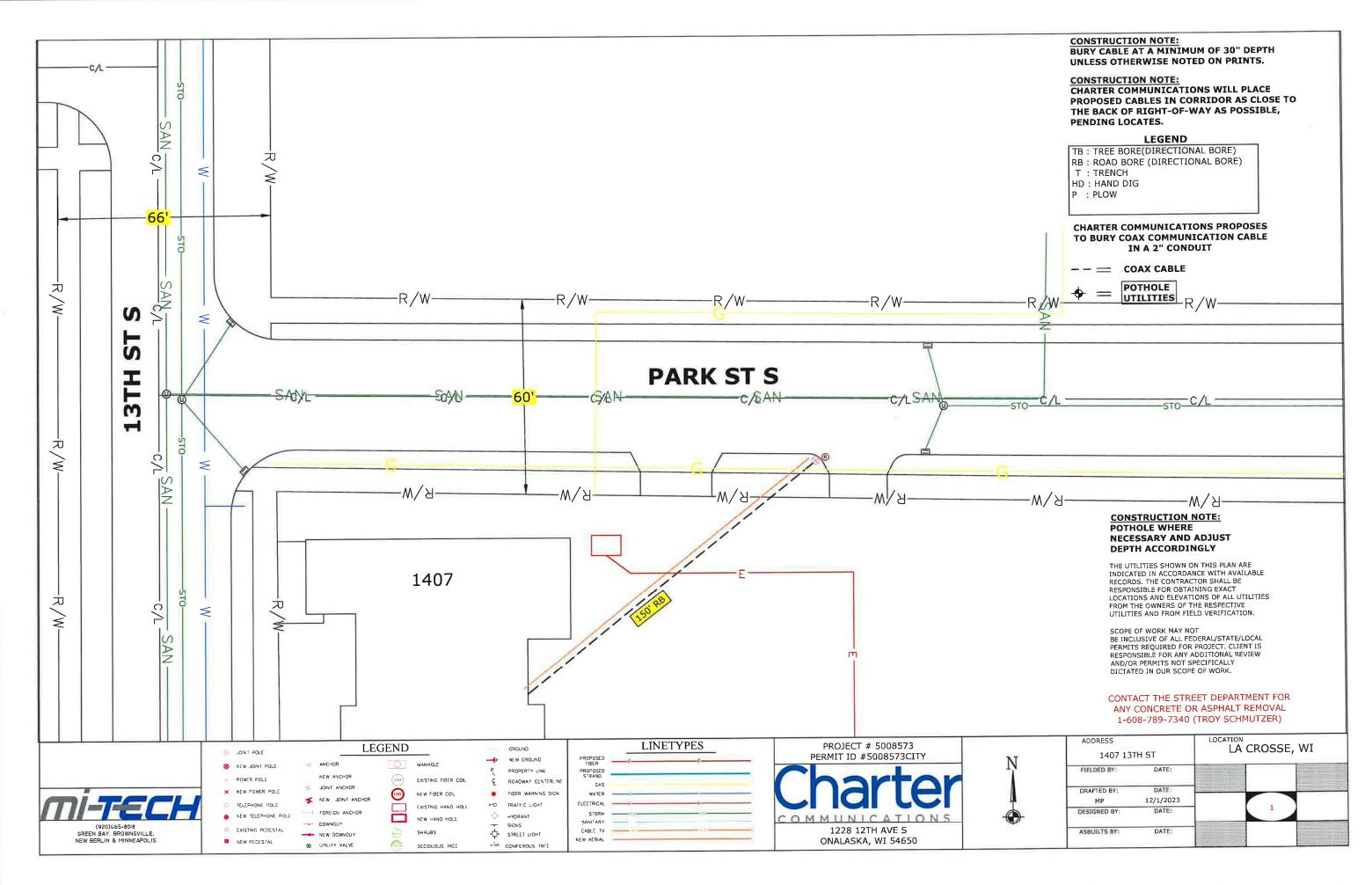
#### City of La Crosse Engineering Department

Phone: 608-789-7505 Email: engineering@cityoflacrosse.org http://cityoflacrosse.org

#### STREET PRIVILEGE PERMIT CONDITIONS FOR COMMUNICATIONS INSTALLATIONS

- 1. The applicant shall be primarily liable for damages to person or property by reason of the granting of this street privilege permit.
- 2. The applicant shall obtain an excavation permit from the City of La Crosse Engineering Department prior to performing installation or any maintenance on the cable in the City right-of-way that requires excavation or disruption of pavement, sidewalk, curb and gutter, or other structure.
- 3. The applicant agrees that tracer wires shall be used and final cable location within the street right-of-way shall be approved by the City Engineer. Cable shall be installed not less than 36 inches deep, unless otherwise approved by the City Engineer.
- 4. Applicant agrees to provide the City of La Crosse with final "as-built" plans when installation is complete.
- 5. Applicant agrees that any pavement, concrete or green space disturbed during drilling activities shall be restored to its prior condition.
- 6. Applicant agrees that said installation shall not interfere with the City's water, sanitary sewer, or storm sewer underground infrastructure that may be in the area.
- 7. Applicant further agrees that they will make arrangements with the public utility companies and the City of La Crosse to clear all public underground utilities prior to initiating such work, and if necessary, applicant will make arrangements with the City of La Crosse to ensure proper traffic control.
- 8. Applicant waives any and all rights to contest in any way or manner the validity of Sec. 66.0425 of the Wisconsin Statutes and the amount of compensation charged.
- 9. Applicant agrees to become a member of Diggers Hotline for marking / locating of utility.
- 10. The applicant for a permit to encroach on the public right-of-way shall procure and maintain for the duration of the permit a minimum liability and contractual liability policy in the amount of \$100,000.00 each person, \$300,000.00 each accident for bodily injury and \$100,000.00 for property damage. A certificate of such insurance shall be filed with the City Attorney as part of the application. The insurance shall name the City, its officials, employees and agents as additional insureds. The Board may approve greater insurance protection on a case-by-case basis.
- 11. Applicant further agrees to hold harmless the City for any damage to said cable while the City, its agents or contractors are conducting construction for maintenance activities in or upon such area in which said cable lies; provided, however, the City shall make a good faith effort to notify applicant of any maintenance or work in the area of the street privilege permit which may damage applicant's cable.
- 12. Applicant agrees to remove the cable and return the area to its original condition upon ten (10) days' notice by the Board of Public Works. The applicant further agrees that if it does not remove the cable within ten (10) days after receiving notice, the City is authorized to remove the same and applicant agrees to pay the City for all costs of such removal.
- 13. Applicant further agrees that the obligations and conditions of this street privilege permit shall be binding upon all heirs, successors and assigns of applicant.
- 14. The person(s) signing this Permit warrant that they have the authority to sign as, or on behalf of, the party for whom they are signing.

Sheet 2 of 2





City Hall 400 La Crosse Street La Crosse, WI 54601

#### **Text File**

File Number: 24-0094

Agenda Date: 1/16/2024 Version: 1 Status: Agenda Ready

In Control: Board of Public Works File Type: General Item



# **REVOCABLE OCCUPANCY / STREET PRIVILEGE PERMIT APPLICATION**FOR COMMUNICATIONS (FIBER OPTICS, TELEPHONE, CABLE, ETC.)

**City of La Crosse Engineering Department** 

Phone: 608-789-7505 Email: engineering@cityoflacrosse.org http://cityoflacrosse.org

Encroachment Owner: WIN, LLC d/b/a WIN Technolog  Address: 4955 Bullis Farm Rd City: Eau Claire	State: WI Zip: 54701
Phone # 715-838-4012 Email Addre	ess john.louis@wintechnology.com
loo Koopal	Nith CCI Systems
Application Preparer (if different from above) Joe Kassat Relationship with Owner: Engineering Contractor	7 With Our Dystems
Phone # 906-239-6721 Email Addr	ess joe.kassab@ccisystems.com
1 Hone #	
Description of Proposed Encroachment:	
Boring fiber optic cable along Copeland Ave to service Festival Foo	ds
Encroachment Addresses (List by Street and 100 blocks)	:
Copeland Ave from the intersection of Causeway Blvd to Festival F	oods ,
40 Copeland Avenue - Fess	ble / Foods
I certify that I have reviewed the Municipal Code and understand all that is have the full authority to make the foregoing application; the information in	the application and the required submittals are
complete and correct the Work or Use performed shall comply with all the	laws of the State of Wisconsin, and all ordinances,
rules, regulations, policies and special conditions of the City of La Crosse.	The applicant agrees to perform the work covered by Legal F
an approved permit with diligence and convenience the public. See SI	october 24, 2023october
Signature of Owner or designee:	Date:
Print Name and Title: Scott Hoffmann CEO	
Please return this completed application along with required information ar	nd fees noted on checklist below to: City of La Crosse,
Engineering Department, 400 La Crosse Street, La Crosse, WI 54601. You	will then be given notice of when your request will be
on the Board of Public Works agenda for consideration. Average comple	tion time for validation 45 days.
	D DV CITY STATE ONLY
BELOW THIS LINE TO BE COMPLETE	JBY CITY STAFF UNLT
Required items to be provided by Applicant:	Board of Public Works
integrated to be provided by Application	Approval Date:
Scale Drawing of encroachments	
(City Utilities, Lighting and Signals must be shown on	
Proposed Communications Plan)	- Lucyt Tomas
,	Encroachment Type:
Certificate of Insurance (City as additional Insured)	
Certificate of Insurance (City as additional Insured)	Communications
Certificate of Insurance (City as additional Insured)  Initial Application Fee \$	Communications Permit Number:
Initial Application Fee \$	



#### REVOCABLE OCCUPANCY / STREET PRIVILEGE PERMIT APPLICATION

**City of La Crosse Engineering Department** 

Phone: 608-789-7505 Email: engineering@cityoflacrosse.org http://cityoflacrosse.org

#### STREET PRIVILEGE PERMIT CONDITIONS FOR COMMUNICATIONS INSTALLATIONS

- 1. The applicant shall be primarily liable for damages to person or property by reason of the granting of this street privilege permit.
- 2. The applicant shall obtain an excavation permit from the City of La Crosse Engineering Department prior to performing installation or any maintenance on the cable in the City right-of-way that requires excavation or disruption of pavement, sidewalk, curb and gutter, or other structure.
- 3. The applicant agrees that tracer wires shall be used and final cable location within the street right-of-way shall be approved by the City Engineer. Cable shall be installed not less than 36 inches deep, unless otherwise approved by the City Engineer.
- 4. Applicant agrees to provide the City of La Crosse with final "as-built" plans when installation is complete.
- 5. Applicant agrees that any pavement, concrete or green space disturbed during drilling activities shall be restored to its prior condition.
- 6. Applicant agrees that said installation shall not interfere with the City's water, sanitary sewer, or storm sewer underground infrastructure that may be in the area.
- 7. Applicant further agrees that they will make arrangements with the public utility companies and the City of La Crosse to clear all public underground utilities prior to initiating such work, and if necessary, applicant will make arrangements with the City of La Crosse to ensure proper traffic control.
- 8. Applicant waives any and all rights to contest in any way or manner the validity of Sec. 66.0425 of the Wisconsin Statutes and the amount of compensation charged.
- 9. Applicant agrees to become a member of Diggers Hotline for marking / locating of utility.
- 10. The applicant for a permit to encroach on the public right-of-way shall procure and maintain for the duration of the permit a minimum liability and contractual liability policy in the amount of \$100,000.00 each person, \$300,000.00 each accident for bodily injury and \$100,000.00 for property damage. A certificate of such insurance shall be filed with the City Attorney as part of the application. The insurance shall name the City, its officials, employees and agents as additional insureds. The Board may approve greater insurance protection on a case-by-case basis.
- 11. Applicant further agrees to hold harmless the City for any damage to said cable while the City, its agents or contractors are conducting construction for maintenance activities in or upon such area in which said cable lies; provided, however, the City shall make a good faith effort to notify applicant of any maintenance or work in the area of the street privilege permit which may damage applicant's cable.
- 12. Applicant agrees to remove the cable and return the area to its original condition upon ten (10) days' notice by the Board of Public Works. The applicant further agrees that if it does not remove the cable within ten (10) days after receiving notice, the City is authorized to remove the same and applicant agrees to pay the City for all costs of such removal.
- 13. Applicant further agrees that the obligations and conditions of this street privilege permit shall be binding upon all heirs, successors and assigns of applicant.
- 14. The person(s) signing this Permit warrant that they have the authority to sign as, or on behalf of, the party for whom they are signing.

Sheet 2 of 2



# PROJECT ID #06-679 COPLAND AVE - FESTIVAL FOODS LA CROSSE ~ WISCONSIN

CONSTRUCTION CONTRACTOR MUST ADHERE TO ALL PERMIT PROVISIONS, NOTES, & REQUIREMENTS AS LISTED ON THE APPROVED PERMITS.

CONSTRUCTION CONTRACTOR IS RESPONSIBLE FOR ALL PRE AND POST CONSTRUCTION NOTIFICATIONS.

A COPY OF THE PERMIT(S) MUST BE ON THE PROJECT SITE AT ALL TIMES.

#### WIN Project Engineer:

# UNIT SUMMARY CONTRACTOR TO COMPLETE

DESCRIPTION	UNIT	UNIT TYP	E QUANTITY	
Plowing One Duct 2" or Less	UDP1	FT	0	COI Engineer
Boring One Duct 2" or Less	BMDB1	FT	480	<b>CCI <u>Engineer:</u></b> JOESEPH KASSAB
36" X 36" X 24" Composite Hand Hole	UH36	EA	0	joe.kassab@ccisystems.com
Warning Sign with Test Station	BM53(TS)	EA	0	w: 906-776-2655
Pulling 12 ct Plenum-Rated Fiber	UFOP(12)	FT	720	Construction Contractor Information
Blowing Cable	UFOB(48)	FT	655	Name:
Hand Hole Storage Coil	STORAGE COIL	FT	375	Phone:
INSTALL #12 LOCATING WIRE	UTWB(12)	FT	620	Foreman:
				Cell:
				Address:

#### PERMIT LIST:

LA CROSSE WISCONSIN

SOC CODE

WISCONSIN INDEPENDENT NETWORK - FESTIVAL FOODS 30 COPELAND AVE - PROJECT #06-679 ASSEMBLY UNIT TAB SHEET Fiber **Municipality County Construction Assembly Units** Sheet BM22
TYPCAL WIN ABOVE
GROUND BUILDNG
ENTRANCE BM53(TS)
Warning Sign with Test
Station UH48 48" X 30" X 36" Composite Hand Hole UTWB(12) INSTALL #12 LOCATING WIRE UH24 24" X 36" X 24" Composite Hand Hole WUH48
Enter Existing Hand
Hole STORAGE COIL Hand Hole Storage Coil 2" OF UFOP(12)
Pulling 12 ct PlenumRated Fiber 2، 2" or . = Town of Onalaska La Crosse County BMTI
Trenching One Duct 2
or Less Fiber Optic Closure CONSTRUCTION SHEET UDP2
Plowing Two Ducts 2
or Less FIBER REEL Cumlative FIBER REEL Order Total UFOB(24) Blowing Cable UFOB(48) Blowing Cable **BM53** Warning Sign UFOP(6) Pulling Cable UDP1
Plowing One Duct 2
Less BMDB1 Boring One Duct 2 **HBFO UH 36** 730 655 75 730 730 480 150 480 480 140 240 150 0

NOTE - STORAGE COIL FOOTAGE IS INCLUDED IN UFOB(48) AND UFOB(24) ASSEMBLY UNITS - STORAGE COIL COLUMN IS INFORMATIONAL ONLY

375

0

655

720

0

0

**TOTALS** 

0

O

0

480

0

1750

1750

620

0

0

0

O

1750

#### GENERAL CONSTRUCTION NOTES

- 1) Wisconsin State Law requires excavators to notify Diggers Hotline a minimum of three (3) business days prior to all excavations (excluding Saturdays, Sundays, and legal Holidays). Hand dig with care within the 18" safety zone when exposing underground utilities. Caution Diggers Hotline does not mark all private lines.
- 2) Underground utilities have been plotted from available records and field observations but are not necessarily exact. It is the contractors responsibility to field locate all underground obstructions and utilities prior to construction. Complete repair of any and all damages incurred shall be at the expense of the construction contractor. Fiber placement subject to change upon field locate completion.
- 3) Coordinate all construction activities with WIN Project Engineer prior to construction.
- 4) Contractor is responsible for any erosion control, which includes submitting erosion plans, related to this project, should it become necessary.
- 5) Construction contractor shall provide all information for as-built drawings, including but not limited to: Fiber sequential's at hand hole walls and end of fiber; Depths of fiber at a minimum of 200' intervals along with centerline of all hard surface crossings, ie: roads, alleys, drives, waterways pipelines, railroads; Actual GPS location of hand holes; Actual running line from right-of-way, back of curb, edge of pavement or other known landmarks shown on sheets; Actual location of warning markers; and any other information required to produce a accurate and permanent record of the project.
- 6) The top of all hand holes set shall match final grade.
- 7) The contractor shall comply with all WIN policies and procedures and all requirements from local permitting authorities. The various permits obtained for the project are on file in the office of the WIN Project Engineer.
- 8) Miscellaneous structures and obstructions such as sign posts; mail boxes; meter boxes; or other obstructions shall be avoided or removed and reinstalled to original or better condition.
- 9) The contractor shall be responsible, at all times; for the maintenance of streets and other utilities affected by construction operations debris shall not be permitted to accumulate and all premises shall be maintained in a neat and workmanlike condition.
- 10) The contractor shall take adequate precautions to protect existing facilities, sidewalks, curbs, pavements, utilities, foliage, and adjoining property and structures outside of right-of-way; and to avoid damage thereto.

- 11) The following special provisions shall apply to traffic regulation during the extent of this project:
- a. There shall be, at all times, adequate vehicle and pedestrian access for ingress and egress for the properties adjacent to the project.
- b. During non-working hours, the contractor shall keep the existing traffic lanes clear from interference including all approaches and intersections.
- c. If lane blockage is unavoidable, the contractor shall notify the traffic engineering department, police department, fire department, ambulance services, school bus garages, and other agency operations as appropriate so these agencies may re-route their vehicles around the construction zone(s).
- d. Contractor is responsible to adhere to the DOT manual on traffic control along with submitting traffic plans if required by permitting authority.
- 12) If required, trenches in paved areas shall be saw-cut to the full depth of surfacing or as required by the permitting authority. Paved surfaces shall be repaired in accordance with the permitting authority's specifications.
- 13) The contractor shall comply with all current and applicable Occupational Safety and Health Administration (OSHA), federal, state, and local rules and regulations governing the safety of employees and material during excavation, trenching, ditching, and installation and backfilling operations on this project.
- 14) No trench or excavation site shall be left open overnight or unattended.
- 15) Right-of-way restoration and street and sidewalk repair/replacement shall be in compliance with the local permitting authority.
- 16) All fiber cable minimum depth must be 36". 48" minimum depth under roadways and waterways. See typical roadway and waterway crossing details.
- 17) Inner ducts occupied by cable shall be sealed at termination points using rubber plugs and compression bands. Foam sealant will not be used.
- 18) Brushing and trimming as-required. Brush, branches, and refuse from clearing operations shall, without delay, be removed from the vicinity of the right-of-way.
- 19) Construction contractor(s) shall have a copy of the permit(s) on-site and shall be available for inspection immediately upon request by the permitting authority or permitting authority representative.
- 20) No excavation, digging, tunneling, trenching, boring, plowing, installation of facilities, equipment or improvements above, on or beneath the surface of any right-of-way may begin without a signed permit from the governing permitting authority.

#### TYPICAL DETAIL DRAWINGS

# GRAVEL SHOULDER ROADWAY PAVEMENT NIM W

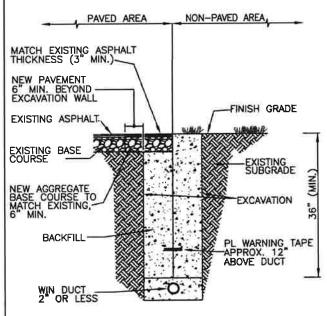
TYPICAL ROADWAY CROSSING

ALL DIMENSIONS SHOWN ARE MINIMUM DEPTHS

PROPOSED FACILITIES PLACEMENT SHALL CROSS ALL EXISTING STREETS AT 48" MINIMUM DEPTH

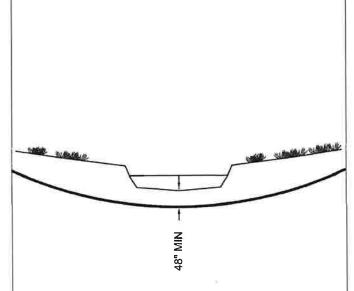
PERMITTING AUTHORITIES MAY REQUIRE GREATER THAN 48" MINIMUM DEPTH ROAD CROSSINGS

# TYPICAL TRENCH DETAIL BMT1 (ONE DUCT - 2" OR LESS) 1 DUCT HORIZONTALLY BY 1 DUCT VERTICALLY



MAINTAIN MINIMUM HORIZONTAL AND VERTICAL SEPARATION OF EXISTING UTILITIES; REVIEW PERMITTING AUTHORITIES SPECIFICATIONS AND DETAILS FOR SEPARATION REQUIREMENTS NOT TO SCALE

#### TYPICAL WATERWAY CROSSING

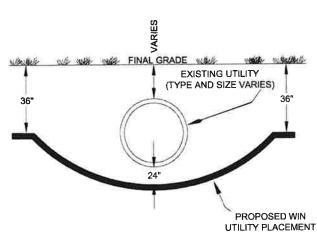


ALL DIMENSIONS SHOWN ARE MINIMUM DEPTHS

PROPOSED FACILITIES PLACEMENT SHALL CROSS ALL WATERWAYS
AT 48" MINIMUM DEPTH FROM BASE OF WATERWAY

PERMITTING AUTHORITIES MAY REQUIRE GREATER THAN 48" MINIMUM DEPTH

#### TYPICAL UTILITY CROSSING



ALL DIMENSIONS SHOWN ARE MINIMUM DISTANCES

PROPOSED FACILITIES PLACEMENT SHALL CROSS ALL EXISTING UTILITIES WITH A 24" MINIMUM VERTICAL AND HORIZONTAL SEPARATION

FOREIGN UTILITY OWNERS AND/OR PERMITTING AUTHORITIES MAY REQUIRE GREATER THAN 24" SEPARATIONS

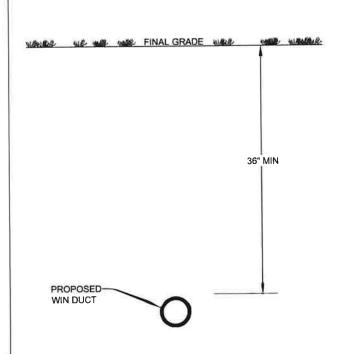
GREEN CAP

8

BLACK &

8

#### TYPICAL BORE DETAIL

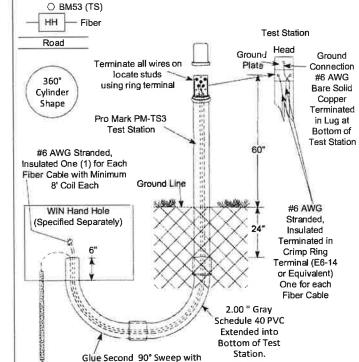


MAINTAIN MINIMUM HORIZONTAL AND VERTICAL SEPARATION OF EXISTING UTILITIES; REVIEW PERMITTING AUTHORITIES SPECIFICATIONS AND DETAILS FOR SEPARATION REQUIREMENTS NOT TO SCALE

#### TYPICAL WARNING SIGN MARKER POST

BM53 - PRO MARK PM-303 DOME MARKER 72"

BM53(TS) - PRO MARK PM-TS3 84" (3" TEST STATION WITH STANDARD 5 STAINLESS STEEL TERMINALS)



Bell-End to Post Assembly, Extend

to 6" above Base of Hand Hole

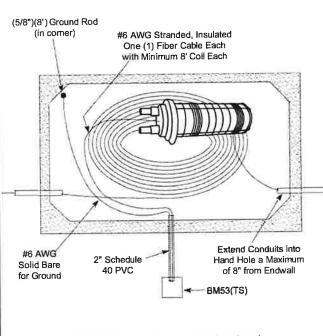
(5/8")(8')

Ground Rod

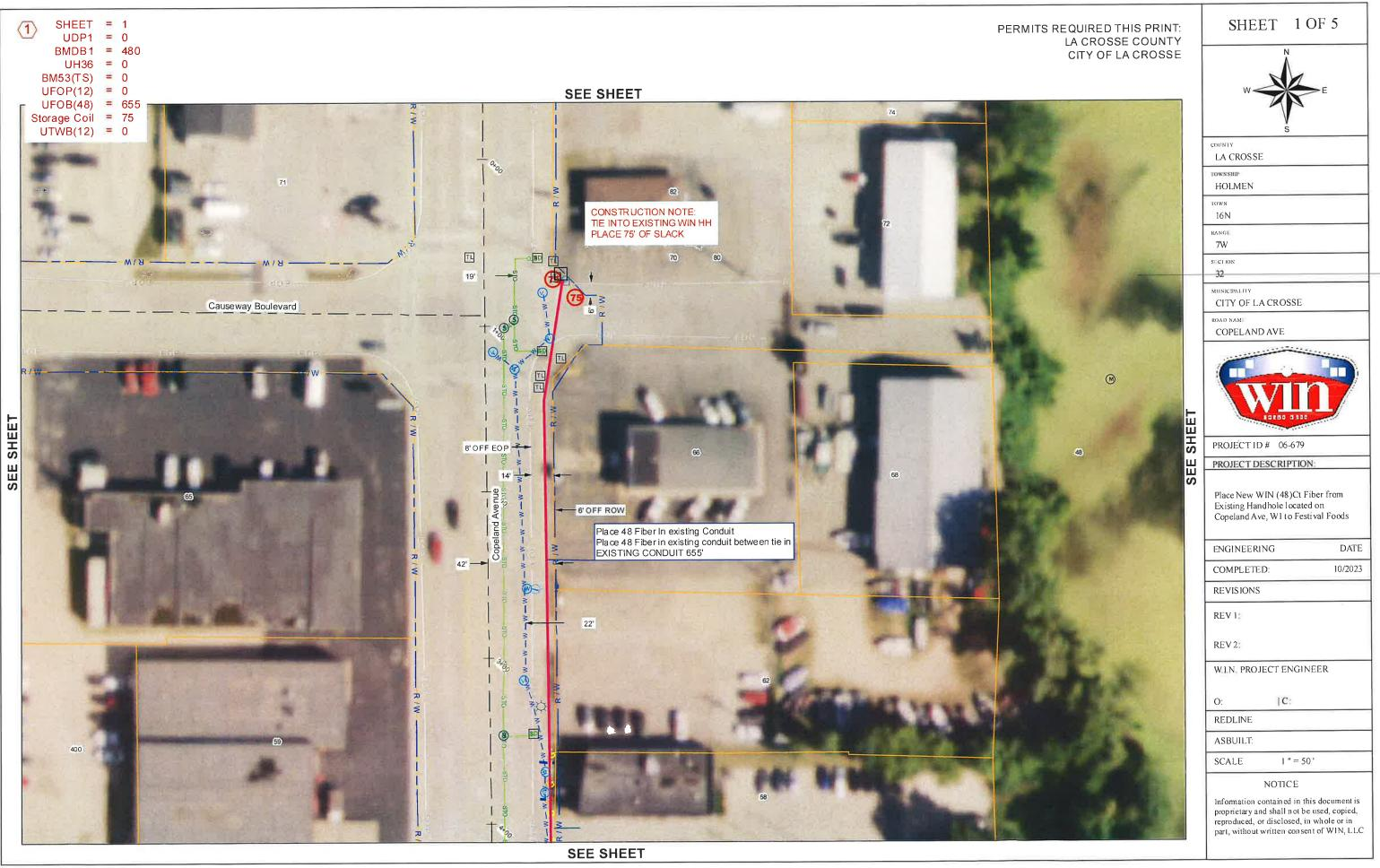
-- NOT

- 1. Cap Colors:
  - -- Black: Warning Post Only
    -- White: Hand Hole with Slack
  - -- Green: Test Station at Splice Locations
- 2. Test Station to be Installed in Center of Long Side of Hand Hole Away from Roadway
- Test Station Assembly Unit includes: 84"
   Dome Pro Mark Marker Post with 5 Position
   Test Station; 5/8" x 8' Ground Rod; Ground
   Rod Clamp; 2 2.00" 90° Duct Sweeps;
   Isolation Lever.
- 4. Test Station Conductors:
  - -- Ground Rod to Locate Plate: #6 Bare
  - -- Test Station to Hand Hole for Each Cable: #6 Stranded, Insulated
  - -- #6 Bare Solid Terminated in Lug at Top of Test Station for Ground
  - -- Stranded #6 to be Terminated in Crimp Ring Terminal T&B E-6-14 or Equivalent
- BM53 Markers will require Post Anchor. Set BM53 Markers 18" Below Ground Line.

### TYPICAL HANDHOLE DETAIL VIEW FROM TOP



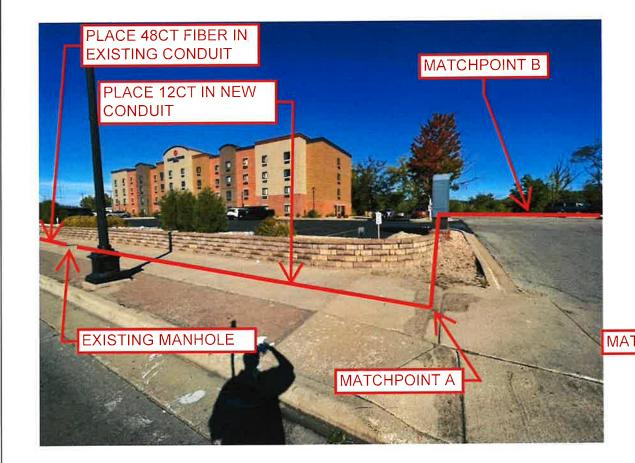
6" COMPACTED #1 Washed Stone (not shown) 1/4" SCREEN MESH (not shown) NOT TO SCALE








#### CONSTRUCTION ASSEMBLY UNITS










SHEET 4 OF 5



COUNTY

LA CROSSE

TOWNSHIP

HOLMEN

16N

RANGI 7W

SECTION: 32

MUNICIPALITY

CITY OF LA CROSSE

ROAD NAME COPELAND AVE



PROJECT ID # 06-679

PROJECT DESCRIPTION:

Place New WIN (48)Ct Fiber from Existing Handhole located on Copeland Ave, WI to Festival Foods

> DATE 09/2023

ENGINEERING

COMPLETED:

REVISIONS REV I

REV 2:

W.I.N. PROJECT ENGINEER

REDLINE

|C|

ASBUILT:


SCALE


ΝΟΠΟΕ

Information contained in this document is proprietary and shall not be used, copied, reproduced, or disclosed, in whole or in part, without written consent of WIN, LLC

1 " = 50 '

#### CONSTRUCTION ASSEMBLY UNITS











COUNTY

LA CROSSE

TOWNSHIP HOLMEN

16N RANGI

7W

SECTION

32

MUNICIPALITY CITY OF LA CROSSE

ROAD NAME

COPELAND AVE



PROJECT ID # 06-679

PROJECT DESCRIPTION:

Place New WIN (48)Ct Fiber from Existing Handhole located on Copeland Ave, WI to Festival Foods

DATE

ENGINEERING

COMPLETED: 09/2023

REVISIONS

REV 1

REV 2:

W.I.N. PROJECT ENGINEER

IC:

REDLINE

ASBUILT:

SCALE

NOTICE

1 " = 50 '

Information contained in this document is proprietary and shall not be used, copied, reproduced, or disclosed, in whole or in part, without written consent of WIN, LLC



City Hall 400 La Crosse Street La Crosse, WI 54601

#### **Text File**

File Number: 24-0097

Agenda Date: 1/16/2024 Version: 1 Status: Agenda Ready

In Control: Board of Public Works File Type: Resolution

Agenda Number:

Resolution declaring certain property located at 1307 16<sup>th</sup> St S (Parcel #17-50265-10) as surplus property.

#### **RESOLUTION**

WHEREAS, the City of La Crosse owns Parcel #17-50265-10, located at 1307 16<sup>th</sup> St S; and

**WHEREAS**, there has been expressed interest in acquiring the property.

**NOW, THEREFORE, BE IT FURTHER RESOLVED** by the Common Council of the City of La Crosse that the aforementioned parcels are declared surplus and will be offered for sale.

**BE IT FURTHER RESOLVED** that the Director of Parks, Recreation, Forestry, Buildings & Grounds, Planning Department, Development & Assessment, Board of Public Works, Director of Finance and City Attorney's Office are hereby authorized to take any and all steps to effectuate this resolution.



Staff Recommendation

#### CITY OF LA CROSSE

400 La Crosse Street
La Crosse, Wisconsin 54601
(608) 789-CITY
www.cityoflacrosse.org

#### **LEGISLATION STAFF REPORT FOR COUNCIL**

File ID	Caption	
Staff/Department Re	esponsible for Legislation	
Requestor of Legisla	ation	
Location, if applicabl	е	
Summary/Purpose		
Background		
Fiscal Impact		
·		



City Hall 400 La Crosse Street La Crosse, WI 54601

#### **Text File**

File Number: 24-0098

Agenda Date: 1/16/2024 Version: 1 Status: Agenda Ready

In Control: Board of Public Works File Type: General Item

Agenda Number:



# **REVOCABLE OCCUPANCY / STREET PRIVILEGE PERMIT APPLICATION**FOR COMMUNICATIONS (FIBER OPTICS, TELEPHONE, CABLE, ETC.)

**City of La Crosse Engineering Department** 

Phone: 608-789-7505 Email: engineering@cityoflacrosse.org http://cityoflacrosse.org

Address: 4955 Bullis Farm Rd City: Eau Claire State	te: <u>WI</u> Zip: <u>54701</u>
Phone # 715-838-4012 Email Address joh	hn.louis@wintechnology.com
A U. C. D. C. C. Lift and France above. Inc. Kassab With C	CCI Systems
Application Preparer (if different from above) Joe Kassab With C Relationship with Owner: Engineering Contractor	
Phone # 906-239-6721 Email Address jo	e.kassab@ccisystems.com
Description of Proposed Encroachment:	
Boring fiber optic cable along Green Bay St to service Festival Foods	
Encroachment Addresses (List by Street and 100 blocks):	
Green Bay St from the intersection of Losey Blvd S to Festival Foods	
Green Bry Street - Losey BLVD	to 26th Street
Legrify that I have reviewed the Municipal Code and understand all that is related	to this permit request. I further certify that i
have the full authority to make the foregoing application; the information in the app complete and correct; the Work or Use performed shall comply with all the laws of	the State of Wisconsin, and all ordinances
rules, regulations, policies and special conditions of the City of La Crosse. The app	plicant agrees to perform the work covered by
an approved permit with diligence and convenience to the public. See Sheet 2	of 2 for Additional Conditions. Legal October 24, 2023October
Signature of Owner or designee:	Date:
Print Name and Title: Scott Hoffmann CEO	
Please return this completed application along with required information and fees	noted on checklist below to: City of La Crosse,
Engineering Department, 400 La Crosse Street, La Crosse, WI 54601. You will the	en be given notice of when your request will be
on the Board of Public Works agenda for consideration. Average completion time	ne for validation 45 days.
	CITY CTAFF ONLY
BELOW THIS LINE TO BE COMPLETED BY C	CITY STAFF ONLY
Required items to be provided by Applicant:	Board of Public Works
	Approval Date:
Scale Drawing of encroachments	
(City Utilities, Lighting and Signals must be shown on	
Proposed Communications Plan)	Encroachment Type:
Certificate of Insurance (City as additional Insured)	
	Communications
Initial Application Fee \$	Permit Number:
Initial Application Fee \$  City Utility Potential Conflict Notification and Sign-Off	



#### REVOCABLE OCCUPANCY / STREET PRIVILEGE PERMIT APPLICATION

**City of La Crosse Engineering Department** 

Phone: 608-789-7505 Email: engineering@cityoflacrosse.org http://cityoflacrosse.org

#### STREET PRIVILEGE PERMIT CONDITIONS FOR COMMUNICATIONS INSTALLATIONS

- 1. The applicant shall be primarily liable for damages to person or property by reason of the granting of this street privilege permit.
- The applicant shall obtain an excavation permit from the City of La Crosse Engineering Department prior to performing installation or any maintenance on the cable in the City right-of-way that requires excavation or disruption of pavement, sidewalk, curb and gutter, or other structure.
- The applicant agrees that tracer wires shall be used and final cable location within the street right-of-way shall be approved by the City Engineer. Cable shall be installed not less than 36 inches deep, unless otherwise approved by the City Engineer.
- 4. Applicant agrees to provide the City of La Crosse with final "as-built" plans when installation is complete.
- Applicant agrees that any pavement, concrete or green space disturbed during drilling activities shall be restored to its prior condition.
- 6. Applicant agrees that said installation shall not interfere with the City's water, sanitary sewer, or storm sewer underground infrastructure that may be in the area.
- 7. Applicant further agrees that they will make arrangements with the public utility companies and the City of La Crosse to clear all public underground utilities prior to initiating such work, and if necessary, applicant will make arrangements with the City of La Crosse to ensure proper traffic control.
- 8. Applicant waives any and all rights to contest in any way or manner the validity of Sec. 66.0425 of the Wisconsin Statutes and the amount of compensation charged.
- 9. Applicant agrees to become a member of Diggers Hotline for marking / locating of utility.
- 10. The applicant for a permit to encroach on the public right-of-way shall procure and maintain for the duration of the permit a minimum liability and contractual liability policy in the amount of \$100,000.00 each person, \$300,000.00 each accident for bodily injury and \$100,000.00 for property damage. A certificate of such insurance shall be filed with the City Attorney as part of the application. The insurance shall name the City, its officials, employees and agents as additional insureds. The Board may approve greater insurance protection on a case-by-case basis.
- 11. Applicant further agrees to hold harmless the City for any damage to said cable while the City, its agents or contractors are conducting construction for maintenance activities in or upon such area in which said cable lies; provided, however, the City shall make a good faith effort to notify applicant of any maintenance or work in the area of the street privilege permit which may damage applicant's cable.
- 12. Applicant agrees to remove the cable and return the area to its original condition upon ten (10) days' notice by the Board of Public Works. The applicant further agrees that if it does not remove the cable within ten (10) days after receiving notice, the City is authorized to remove the same and applicant agrees to pay the City for all costs of such removal.
- 13. Applicant further agrees that the obligations and conditions of this street privilege permit shall be binding upon all heirs, successors and assigns of applicant.
- 14. The person(s) signing this Permit warrant that they have the authority to sign as, or on behalf of, the party for whom they are signing.

Sheet 2 of 2



# PROJECT ID #06-680

#### 2500 STATE ROAD - FESTIVAL FOODS

#### LA CROSSE ~ WISCONSIN

CONSTRUCTION CONTRACTOR MUST ADHERE TO ALL PERMIT PROVISIONS, NOTES, & REQUIREMENTS AS LISTED ON THE APPROVED PERMITS.

CONSTRUCTION CONTRACTOR IS RESPONSIBLE FOR ALL PRE AND POST CONSTRUCTION NOTIFICATIONS.

A COPY OF THE PERMIT(S) MUST BE ON THE PROJECT SITE AT ALL TIMES.

#### UNIT SUMMARY

**WIN Project Engineer:** 

Address:

# CONTRACTOR TO COMPLETE

DESCRIPTION	<u>UNIT</u>	UNIT TYP	E QUANTITY	
Plowing One Duct 2" or Less	UDP1	FT	0	
Boring One Duct 2" or Less	BMDB1	FT	1,165	CCI Engineer:
36" X 36" X 24" Composite Hand Hole	UH36	EA	1	JOESEPH KASSAB
Warning Sign with Test Station	BM53(TS)	EA	1	joe.kassab@ccisystems.com
Pulling 12 ct Plenum-Rated Fiber	UFOP(12)	FT	505	w: 906-776-2655
Blowing Cable	UFOB(48)	FT	760	Construction Contractor Information
Hand Hole Storage Coil	STORAGE COIL	FT	225	Name:
INSTALL #12 LOCATING WIRE	UTWB(12)	FT	405	Phone:
				Foreman:
				Cell:

#### **PERMIT LIST:**

• LA CROSSE WISCONSIN

AS STAKED AS BUILT DATE: SOC CODE 36

					WISCONS	IN INDE	PENDENT I	NETWO	RK - 2500	STATE R	OAD FEST	ΓIVAL FO	ODS - PRO	JECT #06-	680 ASSI	EMBLY UNIT	TAB SHEE	Т				
Sheet	or	T -	=	٠.			<u> </u>	Cons	truction	Assembl	y Units								Municipality	County	Fib	ber
CONSTRUCTION SHEET	UDP1 Plowing One Duct 2" o Less	UDP2 Plowing Two Ducts 2" or Less	BMTI Trenching One Duct 2" or Less	Boring One Duct 2" or Less	UH24 24" X 36" X 24" Composite Hand Hole	UH 36	UH48 48" X 30" X 36" Composite Hand Hole	BM53 Warning Sign	BM53(TS) Warning Sign with Test Station	UFOP(12) Pulling 12 ct Plenum- Rated Fiber	UFOB(48) Blowing Cable	STORAGE COIL Hand Hole Storage Coil	UFOP(6) Pulling Cable	UFOB(24) Blowing Cable	<b>HBFO</b> Fiber Optic Closure	BM22 TYPCAL WIN ABOVE GROUND BUILDNG ENTRANCE	UTWB(12) INSTALL #12 LOCATING WIRE	WUH48 Enter Existing Hand Hole	Town of Onalaska	La Crosse County	FIBER REEL Cumlative	FIBER REEL Order Total
1				760							760	75							835	835	835	
2				405		1			1	505		150					405					
																						-
					+																	1
																						1
TOTALS	o	o	o	1165	o	1	0	0	1	505	760	225	0	o	o	o	405	o	1490	1490	1490	

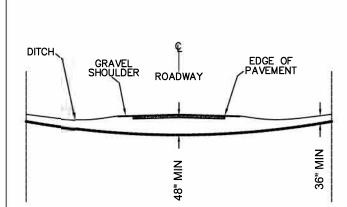
# GENERAL CONSTRUCTION NOTES

- 1) Wisconsin State Law requires excavators to notify Diggers Hotline a minimum of three (3) business days prior to all excavations (excluding Saturdays, Sundays, and legal Holidays). Hand dig with care within the 18" safety zone when exposing underground utilities. Caution Diggers Hotline does not mark all private lines.
- 2) Underground utilities have been plotted from available records and field observations but are not necessarily exact. It is the contractors responsibility to field locate all underground obstructions and utilities prior to construction. Complete repair of any and all damages incurred shall be at the expense of the construction contractor. Fiber placement subject to change upon field locate completion.
- 3) Coordinate all construction activities with WIN Project Engineer prior to construction.
- 4) Contractor is responsible for any erosion control, which includes submitting erosion plans, related to this project, should it become necessary.
- 5) Construction contractor shall provide all information for as-built drawings, including but not limited to: Fiber sequential's at hand hole walls and end of fiber; Depths of fiber at a minimum of 200' intervals along with centerline of all hard surface crossings, ie: roads, alleys, drives, waterways pipelines, railroads; Actual GPS location of hand holes; Actual running line from right-of-way, back of curb, edge of pavement or other known landmarks shown on sheets; Actual location of warning markers; and any other information required to produce a accurate and permanent record of the project.
- 6) The top of all hand holes set shall match final grade.
- 7) The contractor shall comply with all WIN policies and procedures and all requirements from local permitting authorities. The various permits obtained for the project are on file in the office of the WIN Project Engineer.
- 8) Miscellaneous structures and obstructions such as sign posts; mail boxes; meter boxes; or other obstructions shall be avoided or removed and reinstalled to original or better condition.
- 9) The contractor shall be responsible, at all times; for the maintenance of streets and other utilities affected by construction operations debris shall not be permitted to accumulate and all premises shall be maintained in a neat and workmanlike condition.
- 10) The contractor shall take adequate precautions to protect existing facilities, sidewalks, curbs, pavements, utilities, foliage, and adjoining property and structures outside of right-of-way; and to avoid damage thereto.

- 11) The following special provisions shall apply to traffic regulation during the extent of this project:
- a. There shall be, at all times, adequate vehicle and pedestrian access for ingress and egress for the properties adjacent to the project.
- b. During non-working hours, the contractor shall keep the existing traffic lanes clear from interference including all approaches and intersections.
- c. If lane blockage is unavoidable, the contractor shall notify the traffic engineering department, police department, fire department, ambulance services, school bus garages, and other agency operations as appropriate so these agencies may re-route their vehicles around the construction zone(s).
- d. Contractor is responsible to adhere to the DOT manual on traffic control along with submitting traffic plans if required by permitting authority.
- 12) If required, trenches in paved areas shall be saw-cut to the full depth of surfacing or as required by the permitting authority. Paved surfaces shall be repaired in accordance with the permitting authority's specifications.
- 13) The contractor shall comply with all current and applicable Occupational Safety and Health Administration (OSHA), federal, state, and local rules and regulations governing the safety of employees and material during excavation, trenching, ditching, and installation and backfilling operations on this project.
- 14) No trench or excavation site shall be left open overnight or unattended.
- 15) Right-of-way restoration and street and sidewalk repair/replacement shall be in compliance with the local permitting authority.
- 16) All fiber cable minimum depth must be 36". 48" minimum depth under roadways and waterways. See typical roadway and waterway crossing details.
- 17) Inner ducts occupied by cable shall be sealed at termination points using rubber plugs and compression bands. Foam sealant will not be used.
- 18) Brushing and trimming as-required. Brush, branches, and refuse from clearing operations shall, without delay, be removed from the vicinity of the right-of-way.
- 19) Construction contractor(s) shall have a copy of the permit(s) on-site and shall be available for inspection immediately upon request by the permitting authority or permitting authority representative.
- 20) No excavation, digging, tunneling, trenching, boring, plowing, installation of facilities, equipment or improvements above, on or beneath the surface of any right-of-way may begin without a signed permit from the governing permitting authority.

# TYPICAL DETAIL DRAWINGS

# TYPICAL ROADWAY CROSSING

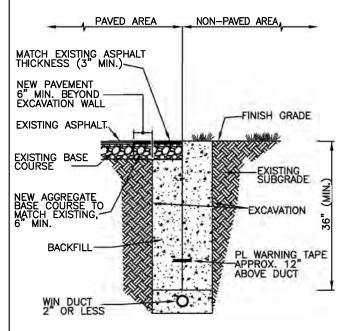


ALL DIMENSIONS SHOWN ARE MINIMUM DEPTHS

PROPOSED FACILITIES PLACEMENT SHALL CROSS ALL EXISTING STREETS AT 48" MINIMUM DEPTH

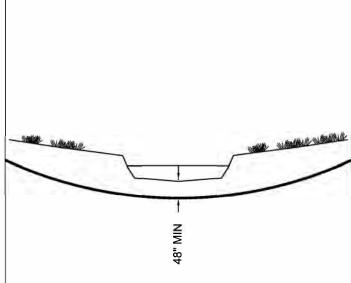
> PERMITTING AUTHORITIES MAY REQUIRE GREATER THAN 48" MINIMUM DEPTH ROAD CROSSINGS

# TYPICAL TRENCH DETAIL BMT1 (ONE DUCT - 2" OR LESS) 1 DUCT HORIZONTALLY BY 1 DUCT VERTICALLY



MAINTAIN MINIMUM HORIZONTAL AND VERTICAL SEPARATION OF EXISTING UTILITIES: REVIEW PERMITTING AUTHORITIES SPECIFICATIONS AND DETAILS FOR SEPARATION REQUIREMENTS NOT TO SCALE

# TYPICAL WATERWAY CROSSING

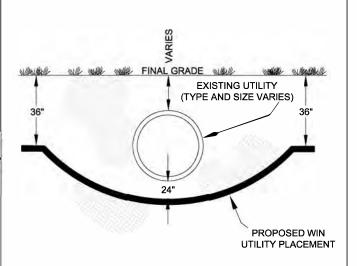


ALL DIMENSIONS SHOWN ARE MINIMUM DEPTHS

PROPOSED FACILITIES PLACEMENT SHALL CROSS ALL WATERWAYS AT 48" MINIMUM DEPTH FROM BASE OF WATERWAY

> PERMITTING AUTHORITIES MAY REQUIRE GREATER THAN 48" MINIMUM DEPTH

### TYPICAL UTILITY CROSSING



ALL DIMENSIONS SHOWN ARE MINIMUM DISTANCES

PROPOSED FACILITIES PLACEMENT SHALL CROSS ALL EXISTING UTILITIES WITH A 24" MINIMUM VERTICAL AND HORIZONTAL SEPARATION

FOREIGN UTILITY OWNERS AND/OR PERMITTING AUTHORITIES MAY REQUIRE GREATER THAN 24" SEPARATIONS

PROPOSED: WIN DUCT

MAINTAIN MINIMUM HORIZONTAL AND VERTICAL SEPARATION OF EXISTING UTILITIES; REVIEW PERMITTING AUTHORITIES SPECIFICATIONS AND DETAILS FOR SEPARATION REQUIREMENTS NOT TO SCALE

TYPICAL BORE DETAIL

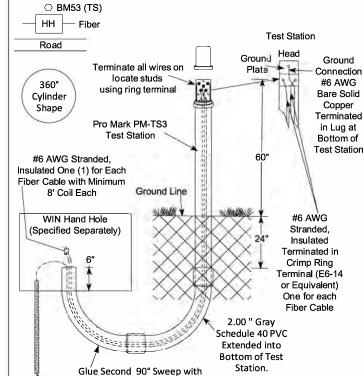
36" MIN

WANTE WILL STADE WATER TO THE W

# TYPICAL WARNING SIGN MARKER POST

BM53 - PRO MARK PM-303 DOME MARKER 72"

BM53(TS) - PRO MARK PM-TS3 84" (3" TEST STATION WITH STANDARD 5 STAINLESS STEEL TERMINALS)



Bell-End to Post Assembly, Extend

to 6" above Base of Hand Hole

(5/8")(8")

Ground Rod

-- NOTES --

### Cap Colors:

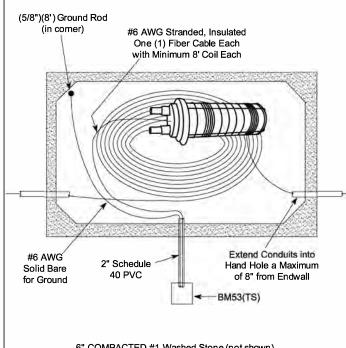
- -- Black: Warning Post Only
- -- White: Hand Hole with Slack -- Green: Test Station at Splice Locations
- Test Station to be Installed in Center of Long Side of Hand Hole Away from Roadway
- 3. Test Station Assembly Unit includes: 84" Dome Pro Mark Marker Post with 5 Position Test Station; 5/8" x 8' Ground Rod; Ground Rod Clamp; 2 - 2.00" 90° Duct Sweeps; Isolation Lever.
- Test Station Conductors:
  - -- Ground Rod to Locate Plate: #6 Bare
  - -- Test Station to Hand Hole for Each Cable: #6 Stranded, Insulated -- #6 Bare Solid Terminated in Lug at Top
  - of Test Station for Ground -- Stranded #6 to be Terminated in Crimp Ring Terminal T&B E-6-14 or Equivalent
- BM53 Markers will require Post Anchor. Set BM53 Markers 18" Below Ground Line

# ALL BEFORE YOU 1-866-206-202

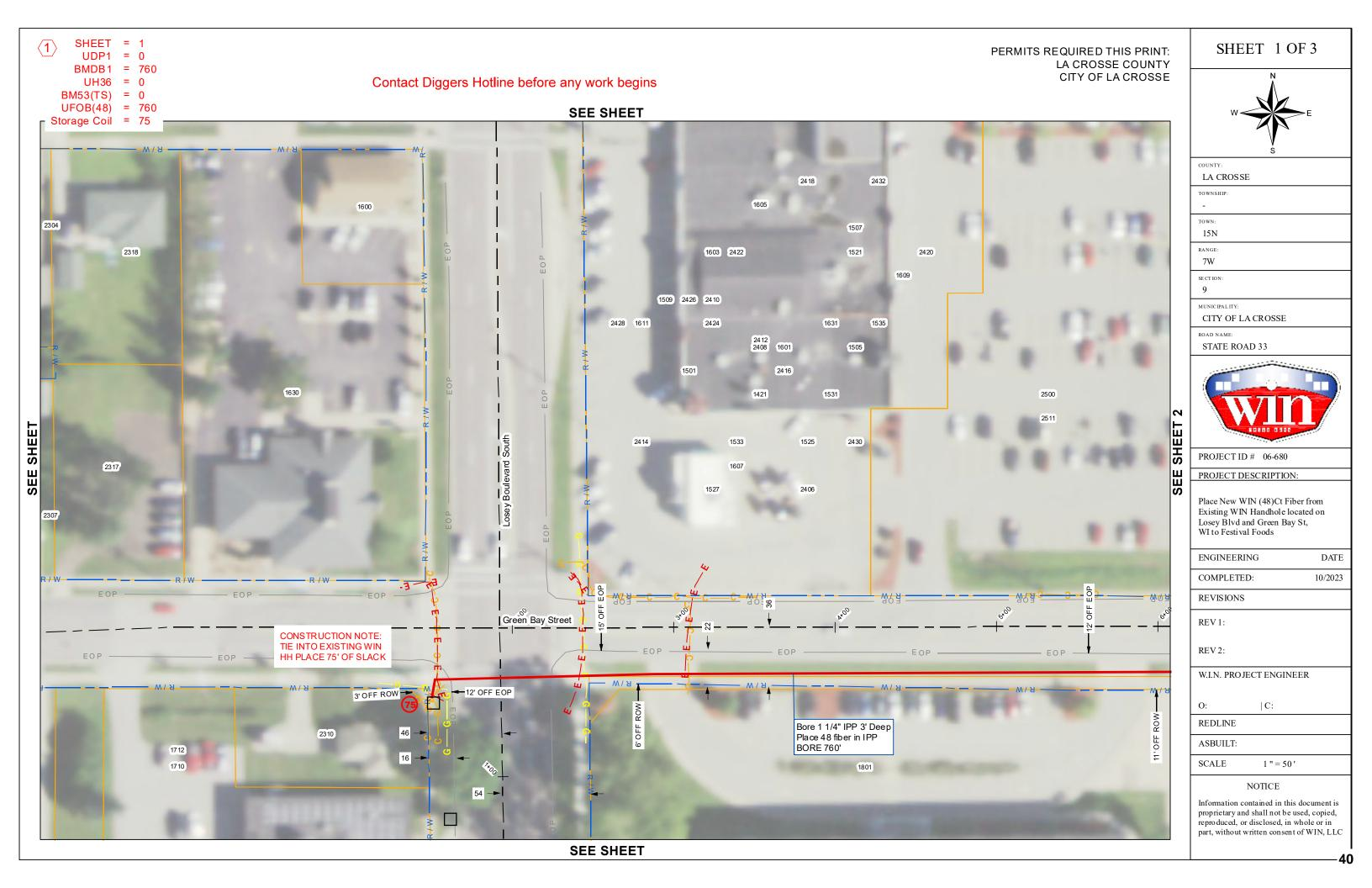
GREEN CAP

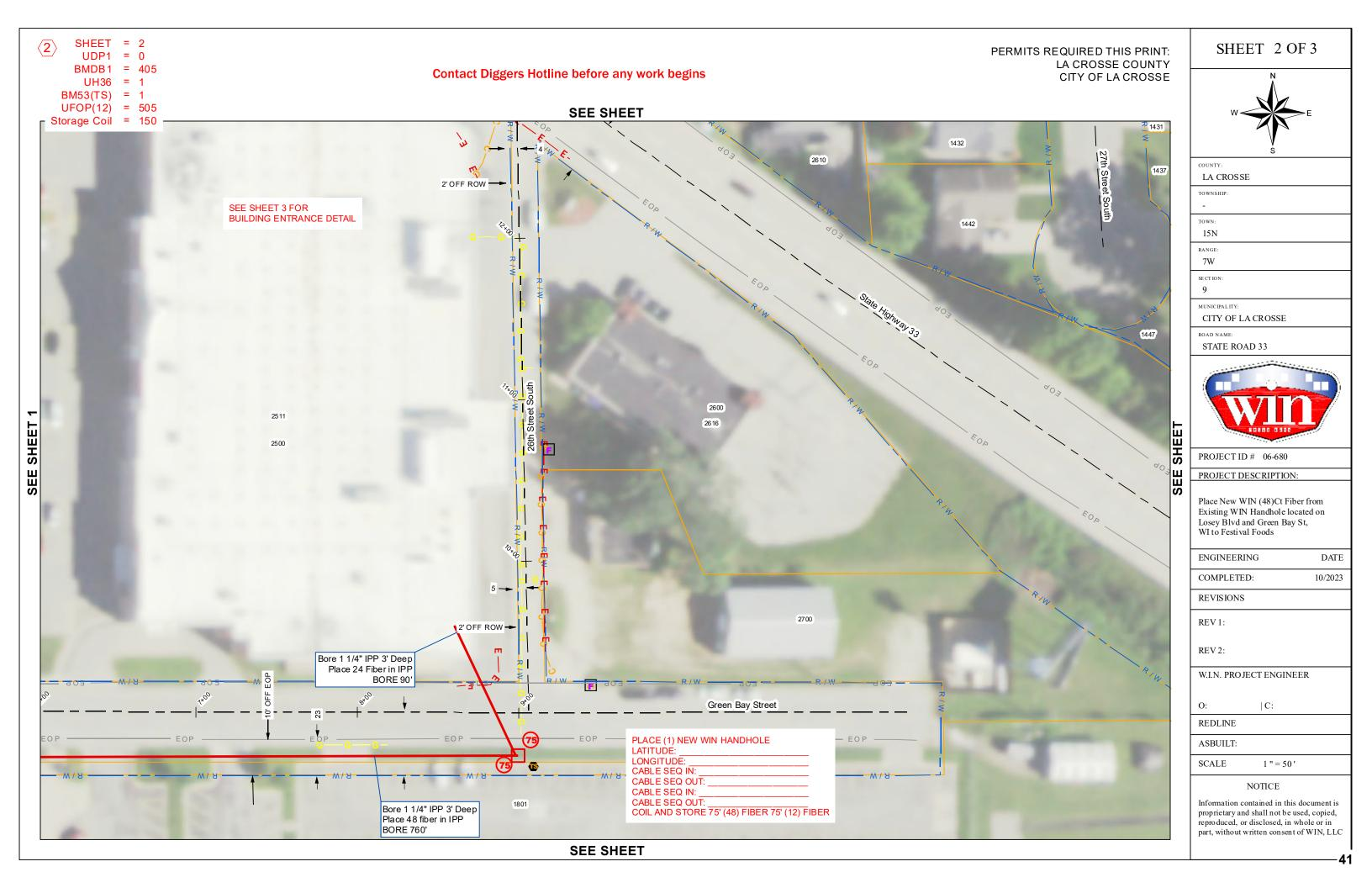


# TYPICAL HANDHOLE DETAIL **VIEW FROM TOP**





6" COMPACTED #1 Washed Stone (not shown) 1/4" SCREEN MESH (not shown) NOT TO SCALE









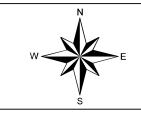








# SHEET 3 OF 3



LA CROSSE

TOWNSHIP

15N

RANGE: 7W

SE CT ION:

MUNIC IPAL ITY:

CITY OF LA CROSSE

ROAD NAME:

STATE ROAD 33



PROJECT ID# 06-680

PROJECT DESCRIPTION:

Place New WIN (48)Ct Fiber from Existing WIN Handhole located on Losey Blvd and Green Bay St, WI to Festival Foods

ENGINEERING

COMPLETED: 102023

DATE

REVISIONS

REV 1:

REV 2:

W.I.N. PROJECT ENGINEER

| C:

REDLINE ASBUILT:

SCALE 1 " = 50 '

### NOTICE

Information contained in this document is proprietary and shall not be used, copied, reproduced, or disclosed, in whole or in part, without written consent of WIN, LLC



# City of La Crosse, Wisconsin

City Hall 400 La Crosse Street La Crosse, WI 54601

# **Text File**

File Number: 24-0100

Agenda Date: 1/16/2024 Version: 1 Status: Agenda Ready

In Control: Board of Public Works File Type: General Item

# Certificate of Conformance Liquid Nitrogen

This document shall certify liquid nitrogen supplied by Absolute Air conforms to the requirements of the Compressed Gas Association CGA G-10.1—2016 and the National Formulary, Commodity Specification for Nitrogen.

Year issued: 2023

Conformance designation: CGA G-10.1—2016 Type II, Grade B (NF) and QVL L

(Industrial)

	NITROGEN				
Limiting	QVL B,	QVL L,			
Characteristics	Medical, NF	Industrial			
Nitrogen min. %	99.0	99.998			
Carbon Dioxide	N/A	N/A			
Carbon Monoxide	10	N/A			
Odor	None	N/A			
Oxygen	10,000	10			
Water	N/A	4			
Identity	Pass	N/A			

Units in ppm (v/v) unless otherwise stated

Liquid nitrogen supplied by Absolute Air is produced by Air Liquefaction in accordance with cGMP requirements. Conformance determined by process capability evaluation, continuous plant monitoring, and batch production analyses.

Approved by:

Terran E. Bergdale, Ph.D.

Quality Manager Absolute Air



**IMPORTANT:** While we believe that this information is accurate within the limits of the analytical methods employed and is complete to the extent of the specific analyses performed, we make no warranty or representation as to the suitability of using the information for any particular purpose. The information is offered with the understanding that any use of the information is at the sole discretion and risk of the user. In no event shall liability of Absolute Air arise out of the use of information, contained herein, exceed the fee established for providing such information.



### PRODUCT SALE AGREEMENT

# Mississippi Welders Supply Co., Inc. (Seller), of 5150 West 6th Street, Winona, MN 55987 and City of La Crosse Wastewater (Purchaser), of 905 Joseph Houska Drive, La Crosse, WI 54601 hereby agree that:

- 1.) Purchaser shall buy from Seller, its present and future requirements of industrial, food grade and/or medical gases in gaseous and/or liquid form in suitable containers including without limitation, cylinders, liquid containers, and/or bulk and microbulk, and on-site generation equipment, upon the terms and conditions set forth in this agreement, including, without limitation, any rider, exhibit, amendment, or addendum to this Agreement. Purchaser shall not buy or lease any Equipment from any third party to produce any Product of equal or lesser purity, without first offering Seller, in writing, a last refusal to sell or lease the same for equivalent pricing and terms. This agreement covers all of Purchaser's locations including any future locations.
- 2.) The term ("Initial Term") of this Agreement shall be for a 3 year period after January 4, 2024 or after the first delivery to the last storage tank installed by Seller hereunder, whichever is later and thereafter from year to year until terminated in writing by either party at the end of the initial term or any subsequent anniversary thereof upon not less than twelve (12) months prior written notice. If seller relocates or provides additional Equipment to meet Purchaser's requirements, then a new initial term shall be effective upon the date of first delivery of such Product utilizing the relocated, replacement or additional equipment.
- 3.) The prices for Products purchased hereunder shall be as set forth in the attachment(s).
- 4.) Terms: NET 45th Prox.
- 5.) The Seller shall maintain records of cylinder deliveries and returns hereunder, and Purchaser shall pay Seller's then current standard rate for demurrage or rental. Purchaser shall pay Seller's then current standard rate for any liquid Product storage tank and related Equipment installed by Seller to serve Purchaser.
- 6.) Purchaser shall return, in good condition, all cylinders complete with caps and fittings and shall pay Seller the replacement value of any cylinders, caps or fittings lost or damaged. Purchaser shall not permit cylinders or other storage containers furnished hereunder to be filled with any Product not furnished by Seller or Seller's representative.
- 7.) Purchaser shall promptly furnish and maintain an accessible, safe and secure site ("Site") for the Equipment at each of its facilities at which Products are required in liquid form to enable suitable delivery and storage of such Products, including all foundations, lighting, fences, bollards and piping and other Equipment required for the safe distribution of Products from the Site. The Purchaser shall also provide at the Site at its cost all electricity required as well as all licenses and permits required in connection with such use of the Site.
- 8.) Authorized representatives of Purchaser, Seller and/or Seller's representative shall have access at all times to the Site but Purchaser shall deny access to all others. Purchaser shall not alter, adjust or repair any Equipment installed by Seller at the Site although Purchaser shall be responsible for any loss or damage to such Equipment unless caused by Seller's negligence. Seller shall not be liable for any delay in installation of any such Equipment that results from any cause beyond its reasonable control.
- 9.) Equipment shall be installed and maintained in good repair and operating conditions by Seller. Purchaser shall have no ownership interest in Equipment installed at the Site by Seller. Purchaser may provide such Equipment in which event Seller shall have no obligation to maintain the same.
- 10.) If any Equipment installed by Seller shall become inadequate, in the judgment of Seller, because of a substantial change in Purchaser's requirements of Product, Seller shall have the right at its own expense to substitute a different size or type of Equipment and the Facility Fee shall be adjusted to reflect such substitution or if any Equipment supplied by Seller needs to be relocated due to a change in the Purchaser's operations, Seller shall have the right to extend this Agreement to the ("Initial Term"). If The Buyer refuses to accept the substitute equipment specified by The Seller as provided in this Section (10) above, (i) under no circumstances shall The Seller have any liability to The Buyer, or to any third party with whom The Seller does business, in the event that any damage to persons or property result from an inadequate supply of the Product, and (ii) The Buyer shall indemnify The Seller with respect to, and shall hold it harmless from and against, any claim, loss, liability or expense (including attorney's fees) incurred by The Seller as a result of any claim arising out of or caused, in whole or in part, by the inadequate supply of the Product at any time. If, at the inception of the business relationship between The Seller and The Buyer, The Seller recommends to The Buyer that The Buyer install equipment of a size which Seller deems sufficient for Buyer's stated requirements, and Buyer rejects such recommendation for any reason, then the terms of Section 10 (i) and (ii) shall apply thereafter during the Term. Seller shall have the right to remove such Equipment installed by it within ninety (90) days after the expiration or termination of this Agreement at the expense of Purchaser.
- 11.) Purchaser may require Seller to remove any of its Equipment from the Site by paying to Seller a pro rata share of the cost of remaining Equipment lease which reflects the balance of the term of this Agreement that is unexpired at the date of such removal. No such removal shall affect Purchaser's obligation to purchase its requirements for Products from Seller.
- 12.) Seller or its representative shall usually make all deliveries of Product to the Site on regular business days between 8:00 AM and 5:00 PM although Product may be delivered at other hours. In the event Purchaser requests Seller to deliver at other hours, Seller shall employ its best efforts to do so although Purchaser shall pay all additional expenses incurred as a result. Billings for Product delivered shall be made in cubic feet or pounds, 70 Degrees F and one (1) atmosphere pressure or other appropriate units. (b)Deliveries, which may be made during a strike or other labor disturbance affecting Purchaser, shall be at Purchaser's sole risk. Purchaser hereby indemnifies Seller from and against all costs, damages and losses arising out of any such delivery which are not normally incurred by Seller in the normal delivery of Product.
- 13.) All Products furnished hereunder shall conform to the description thereof published by the manufacturer at the time of sale. THERE IS NO WARRANTY OF MERCHANTABILITY OR ANY OTHER WARRANTY, EXPRESS OR IMPLIED, THAT EXTENDS BEYOND SAID DESCRIPTION. SELLER SHALL NOT BE LIABLE FOR ANY INDIRECT, SPECIAL, INCIDENTAL OR CONSEQUENTIAL DAMAGES ARISING OUT OF OR IN CONNECTION WITH ANY PRODUCT SOLD HEREUNDER WHETHER SUCH DAMAGE RESULTS FROM ANY NEGLIGENT ACT OR OMISSION OR IS RELATED TO STRICT LIABILITY.

Seller Initials	Purchaser Initials

Last Revised: 5/3/2022



### PRODUCT SALE AGREEMENT

- 14.) Purchaser's exclusive remedy for each unexcused failure on the part of Seller to deliver Product when required by Purchaser, whether or not such failure was caused by any negligence, shall be to recover from Seller the difference between the cost to Purchaser of any reasonable purchase of Product in substitution for Product not delivered and the lesser price of such quantity of Product hereunder. Purchaser's exclusive remedy for each unexcused failure of Product to conform to its warranted description shall be to receive a refund of the price of such non-conforming Product or a replacement thereof with Product which conforms to such description.
- 15.) Service and deliveries by the Seller are subject to and contingent upon weather, floods, strikes or other labor disturbances, fires, accidents, war, civil unrest, riots, delays of carriers, inability to obtain raw materials, failures of normal sources of supply, restraints of government, or any other similar or dissimilar cause beyond the Seller's reasonable control. It is Purchaser's responsibility to maintain clear access to the Equipment at the Site at all times.
- 16.) The Purchaser shall pay any applicable taxes necessitated by virtue of any Federal, State, Municipal or other law. Purchaser will also pay any applicable surcharges, tariffs, and delivery, environmental or hazmat fees.
- 17.) Cost increases may necessitate a revision of prices from time to time for Products sold under this Agreement. Such increases shall become effective fifteen (15) days after written notice is given to Purchaser. If within fifteen (15) days of receiving such notice, the Purchaser furnishes Seller with a copy of a bona fide firm written offer to sell such Products of the same quantities, of the same quality under similar circumstances, at prices lower than such revised prices, Seller shall have fifteen (15) days to either meet at its option the lower price or revert to the Seller's price before the price increase. If the Seller does not exercise the option to so adjust the price, the Purchaser may terminate this Agreement by giving the Seller thirty (30) days written notice of such termination, but if Seller does agree to meet such lower price, Seller shall have the right to extend this Agreement to the ("Initial Term").
- 18.) FORCE MAJEURE: Seller's performance hereunder is subject to floods, strikes or other labor disturbances, fire, accidents, war, civil unrest, riots, delays of carriers, inability to obtain raw materials, failure or allocation of normal sources of supply, terrorist act, machinery or equipment breakdown, plant shutdown, restraints of government, (whether or not it later proves to be invalid), or any other similar or dissimilar cause beyond Seller's reasonable control ("Force Majeure Event"). Seller shall not be liable for any damages resulting from a Force Majeure Event, and Purchaser waives any right to assert a claim against Seller in respect thereof. Seller shall advise Purchaser in writing of the reason for and anticipated length of any such event. If any such event affects only a part of Seller's capacity to perform, Seller may allocate production and deliveries among its customers in a fair and reasonable manner. Purchaser shall pay or reimburse Seller for any additional costs incurred by Seller in the procurement or delivery of Product during a Force Majeure Event. Purchaser may source Products subject to the Force Majeure Event from another supplier for the duration of the Force Majeure Event.
- 19.) Purchaser acknowledges that there are hazards associated with the storage, distribution and use of Products, cylinders and/or containers furnished under this Agreement and that Purchaser and its personnel are fully aware of all such hazards. Purchaser hereby assumes all responsibility for warning its personnel and any third parties on the premises of all hazards to persons and property in any way associated with such Products or the storage, distribution or use hereof.
- 20.) It is a responsibility of the Purchaser to comply with all relevant reporting obligations under the Emergency Planning and Community Right-to-Know Act of 1986, 42 U.S.C. §§ 11001-11049 (EPCRA), also commonly known as Title III of the Superfund Amendments and Reauthorization Act of 1986 (SARA Title III) and any other statutes and regulations concerning the storage, handling or use of Product or resulting from the presence of the Product supplied under this Agreement. Further, it is a responsibility of the Purchaser to warn and protect its employees and others exposed to the hazards posed by the Purchaser's storage and use of the Product. By execution of this Agreement, Purchaser acknowledges receipt of Safety Data Sheet(s), which describe Product(s).
- 21.) If a court of competent jurisdiction determines that any provision of this agreement is not enforceable, then such provision shall be enforceable to the maximum extent possible under applicable law, as determined by such court. The invalidity or unenforceability of any provision of this agreement, as determined by a court of competent jurisdiction, will not affect the validity or enforceability of any other provision herein and all other provisions will remain in full force and effect.
- 22.) All claims by Purchaser having anything to do with any Product, cylinder or Equipment furnished hereunder by Seller shall be made in writing within ten (10) days after the delivery thereof and failure of Purchaser to give such notice shall constitute a complete defense for Seller against all such claims.
- 23.) This agreement shall not be binding on Seller until it is accepted by one of its duly authorized representatives. This agreement represents the entire agreement between Seller and Purchaser in relation to the sale of Products, and all amendments shall be in writing. Purchaser may use purchase orders to specify delivery dates, volumes or like matters, but such use is not intended to amend this Agreement and the terms and conditions thereof shall not apply, even if acknowledged by Seller without objection.
- 24.) It is FURTHER AGREED that this document, when signed and accepted, will replace all existing contracts and agreements previously executed. This contract shall be binding on Seller or Purchaser's successors or assigns.

City of La Crosse Wastewater	Purchaser (Company)	Mississippi Welders Supply Co., Inc.	_Seller
	Title		_Title
	By (Printed Name)		By (Printed Name)
	By (Signature)		_ By (Signature)
	Date		_ Date



Addendum "A"

Agreement between Mississippi Welders Supply Co., Inc. and City of La Crosse Wastewater

(Company

		_		
Liauid	ı or	Gas	Proc	luct

Liquid Nitrogen \$0.68 per 100 SCF

Delivery Charge \$45.00 per delivery

Hazmat Charge \$20.00 per delivery

\*\*\*Product Price firm for 12 months, with a maximum of 5% annual price increase thereafter.\*\*\*

### **Equipment Rental**

3,000 Gallon Nitrogen Tank, Customer Owned \$0.00 per month

MWSCO Telemetry \$0.00 per month

\*\*\*Lease pricing guaranteed for the entirety of the three (3) year agreement. Telemetry fees and annual inspections at no cost to buyer.\*\*\*

Purchaser (Company): City of La Crosse Wastewater	Seller: Mississippi Welders Supply Co., Inc.
By (Signature):	By (Signature):
Printed Name:	Printed Name:
Date:	Date:



# City of La Crosse, Wisconsin

City Hall 400 La Crosse Street La Crosse, WI 54601

# **Text File**

File Number: 24-0101

Agenda Date: 1/16/2024 Version: 1 Status: Agenda Ready

In Control: Board of Public Works File Type: Request

## Miller, Leah

From:

Bump, Cameron M < Cameron.M.Bump@xcelenergy.com>

Sent:

Thursday, January 11, 2024 10:08 AM

To:

Miller, Leah

Subject:

Access permit amendment

\*\*\* CAUTION: This email originated from an external sender. DO NOT click links or open attachments unless you recognize the sender and know the content is safe. \*\*\*

Hi Leah,

Xcel Energy would like to amend our permit for access using the city trail. With the snow, the ground is being insulted from freezing. We cannot access the marsh without frozen ground or construction mats. Since weather didn't cooperate to freeze the marsh before the snow, we will need to use snowmobile and other small tracked vehicles to pack the snow down for our access route. We anticipate that this ice road building activity could take one to three weeks, depending upon how often and how much snow we get. We would begin packing snow after approval by the city, as soon as Wed Jan 17. We would continue to work the snow until it is appropriately packed down, allowing the ground underneath to better freeze. The latest end date if we are able to freeze the access down would be February 9.

Please consider this amendment at the next opportunity for approval.

Thank you!

Get Outlook for Android

# CONTRACT CHANGE ORDER

	No		/2/2024
Project	21-048.06 et No. <u>BLDG-2021-64.06</u> for the for between <u>B&amp;B Electric</u> , <u>Inc.</u> and the sy 6, 2022, is hereby changed in the	llowing public work: <u>La C</u> City of La Crosse, dated	rosse Fire Station #2
	The following specific work is here	by <u>eliminated</u> from such co	entract: NONE
	The following specific work is here	by <u>added</u> to such contract:	
	CE#030-ASI#11 Conduit a CE#078 Relocate Data Dro	nd Wiring for Circulation op – Room 220: \$327.00	n Pumps: \$3,078.00
	By virtue of such changes in the cor	ntract, the following revisio	ns shall be made:
	Contract Contingency Net Previous Change Orders		\$0.00
	Decrease by eliminations (this C.O. Increase by additions (this C.O.) Net Deductions or Additions (Strike Revised Contract Total	sout one)	\$3,405.00
D + 1 NAME O	DE Jectic Inc DE CONTRACTOR ACTOR SIGNATURE		RD OF PUBLIC WORKS
assumed	HEREBY CERTIFY that there are surby the foregoing addenda to contract, accrue thereunder. (WS 62.15-12; 62.0)	or that provision has been mad	o meet the liability de to pay the liability
		David Tauscur  EE923CCBB4BC443 Docusigned by: Chadwich Hawkins	Budget Analys
		A93F306A40954A6	Controlle