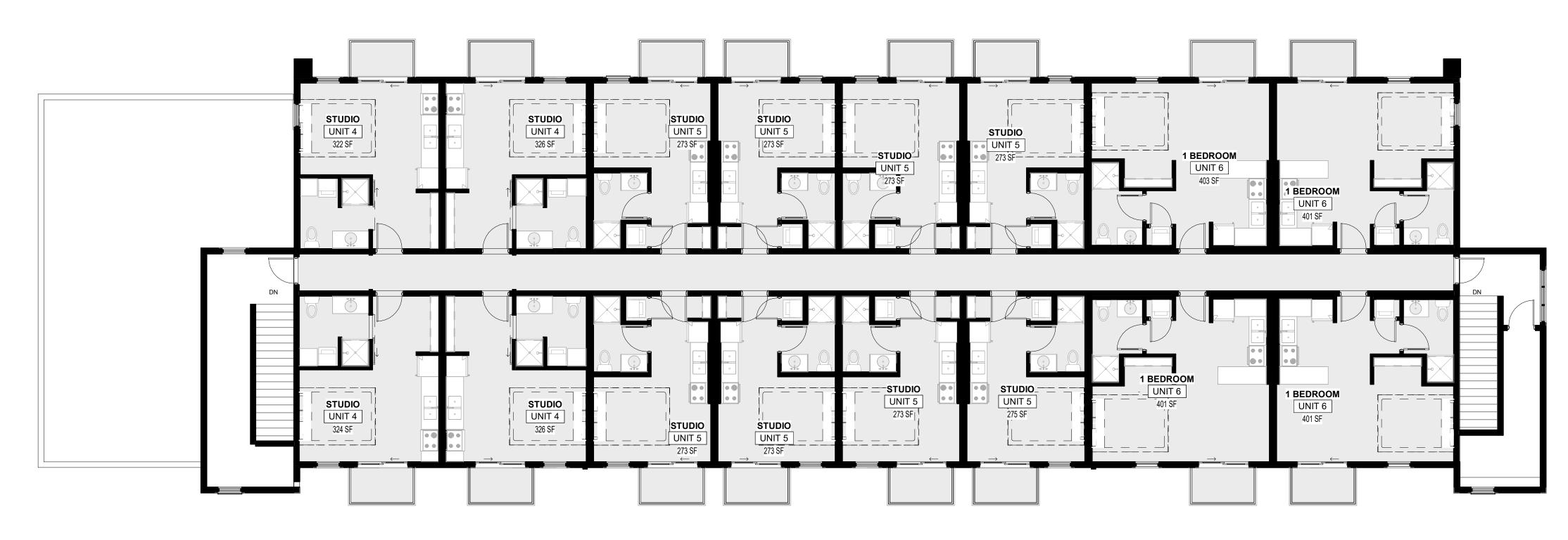
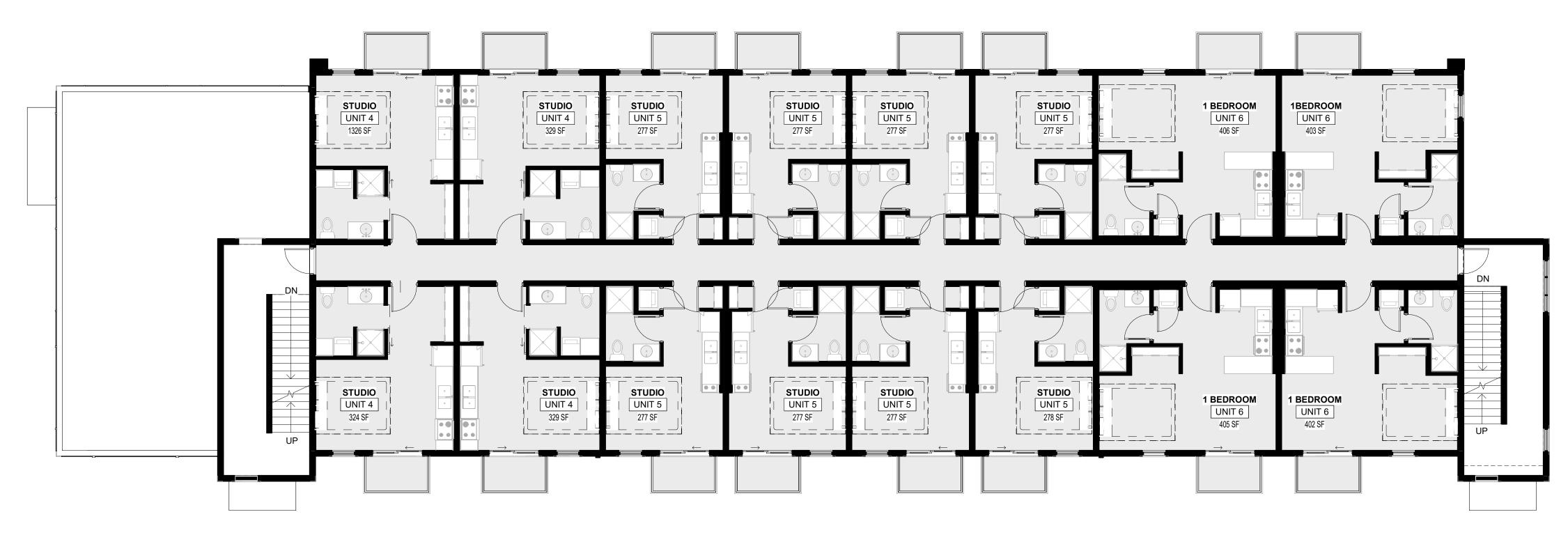
BUILDING AREAS					
UNIT NAME UNIT 1: STUDIO (TYPE A) UNIT 1: STUDIO (TYPE B) UNIT 2: STUDIO (TYPE B) UNIT 3: 1 BEDROOM UNIT 4: STUDIO UNIT 5: STUDIO UNIT 6: 1 BEDROOM	# OF INSTANCES 1 3 8 4 8 16 8	AREA 367 SF 367 SF 308 SF 457 SF 324 SF 273 SF 401 SF			
LEVEL 3RD FLOOR 2ND FLOOR 1ST FLOOR TOTAL		AREA 6,993 SF 6,993 SF 8,047 SF 22,033 SF			

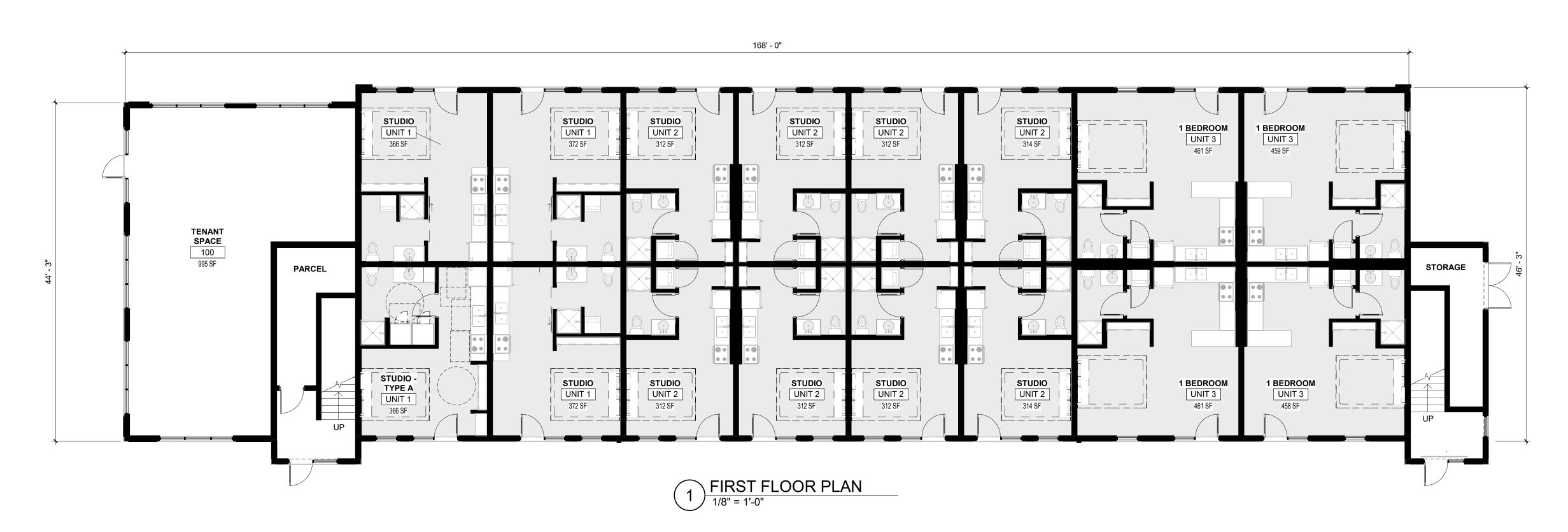
UNIT MATRIX					
	STUDIO	1 BEDROOM	2 BEDROOM	TOTAL UNITS	
3RD FLOOR	12	4	0	16	
2ND FLOOR	12	4	0	16	
1ST FLOOR	12	4	0	16	
TOTAL	36	12	0	48	
GARAGE STALLS: 0 STALLS					



3 THIRD FLOOR PLAN
1/8" = 1'-0"



2 SECOND FLOOR PLAN
1/8" = 1'-0"



BUILDING FLOOR PLANS



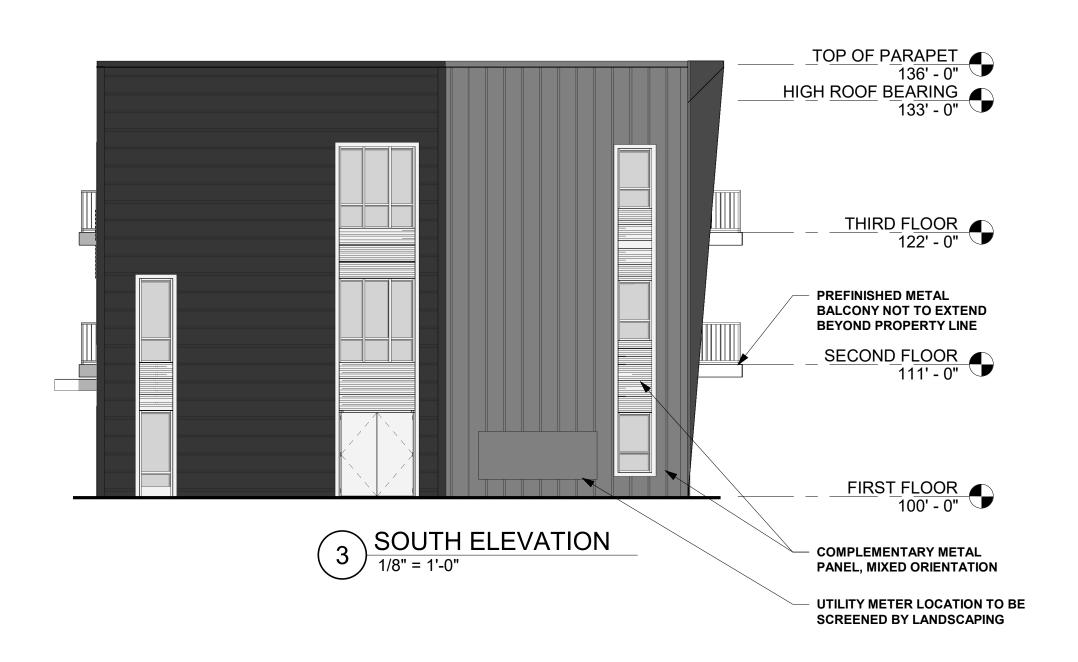


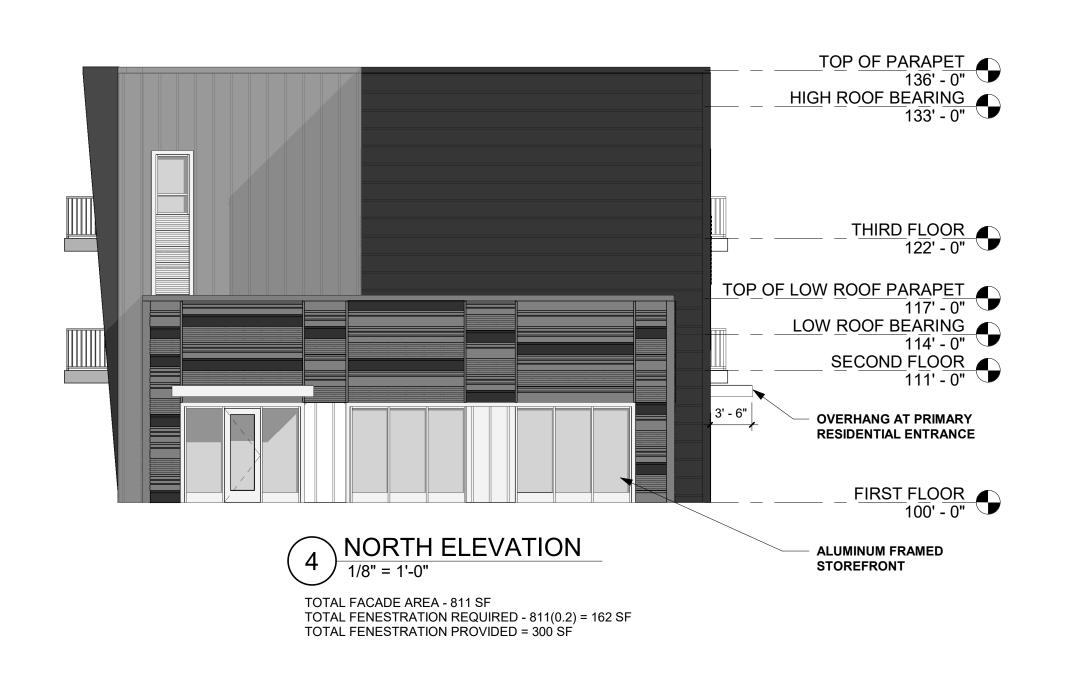
TOP OF PARAPET HIGH ROOF BEARING COMPINION METAL PANEL MINE TRUIT AND GRIDORY METAL PANEL LOW ROOF BEARING LOW ROOF BEARING SECOND FINANCY COMBINION THREE SECOND FINANCY COMBINION THREE SECOND FINANCY COMBINION THREE FIRST FLOOR TOP OF LOW GOOF FARAPET LOW ROOF BEARING SECOND FINANCY COMBINION AT PRIMENAY COMBINION AT PRIMENAY COMBINION AT PRIMENAY COMBINION AT PRIMENAY COMBINION THREE FIRST FLOOR ALUMNIUM PRAMED STOREFRONT VIEW FROM WEST AVE



TOTAL FACADE AREA - 5,538 SF TOTAL FENESTRATION REQUIRED - 5,538(0.2) = 1,107 SF TOTAL FENESTRATION PROVIDED = 1,800









OVERHANG AT FRONT FACE OF

MASSING, TAPERING DOWN STREET FACING FACADE

BUILDING ELEVATIONS AND PERSPECTIVES